ě

Medicine

module

Brain and Behaviour (GEPBB) No. of responses = 19 (40.43%)



Survey Results Legend Relative Frequencies of answers Median Mean 0% 0% n=No. of responses av.=Mean md=Median dev.=Std. Dev. ab.=Abstention Question text Left pole Right pole Scale Histogram Quality index Mean value is below the quality guideline. Mean is within the range of Mean value is within the Description of quality symbol tolerance for the quality quality guideline. guideline. 1. Rate this module 42 1% 26.3% 1.1) The module is well taught n=19 av.=3.11 md=3 dev.=0.88 Definitely agree Definitely disagree 36.8% 21.1% 15.8% 26.3% n=19 av.=3.42 md=4 dev.=1.07 The criteria used in marking on the module have Definitely agree Definitely disagree been made clear in advance ĕ 47 4% 36.8% I have been given adequate feedback during the n=19 av.=3.32 md=3 dev.=0.75 Definitely agree Definitely disagree module 5.3% 57.9% 31.6% 5.3% 0% I have received sufficient advice and support with n=19 av.=3.63 md=4 dev.=0.68 Definitely agree Definitely disagree my studies on the module 21.1% 21.1% 47.4% 5.3% n=19 av.=2.74 md=2 dev.=1.05 The module is well organised and runs smoothly Definitely agree Definitely disagree 10.5% 63.2% 21.1% 5.3% 0% I had access to good learning resources for the n=19 Definitely agree Definitely disagree av.=3.79 md=4 dev.=0.71 • module ĕ 36.8% 31.6% 31.6% n=19 av.=3 md=3 dev.=0.82 Overall I am satisfied with the quality of the Definitely agree Definitely disagree 9

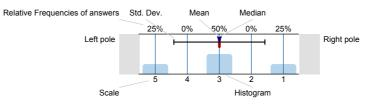
Movement and Posture (GEPMP) No. of responses = 22 (44%)



Survey Results

Legend

Question text



n=No. of responses av.=Mean md=Median dev.=Std. Dev. ab.=Abstention



Description of quality symbol

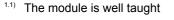
Mean value is below the quality guideline.

Mean is within the range of tolerance for the quality guideline.

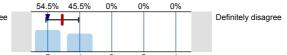
Mean value is within the quality guideline.

Definitely disagree

1. Rate this module



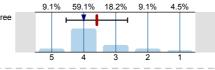
Definitely agree





The criteria used in marking on the module have been made clear in advance

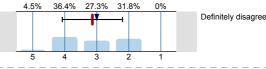






I have been given adequate feedback during the module

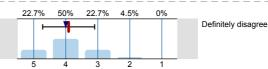




n=22 av.=3.14 md=3 dev.=0.94

I have received sufficient advice and support with my studies on the module

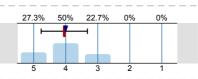




n=22 av.=3.91 md=4 dev.=0.81

The module is well organised and runs smoothly

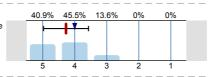




Definitely disagree

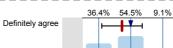
I had access to good learning resources for the module





n=22 av.=4.05 md=4 dev.=0.72

Overall I am satisfied with the quality of the module



Definitely disagree

Definitely disagree

av.=4.27 md=4 dev.=0.7

n=22

n=22 av.=4.27 md=4 dev.=0.63

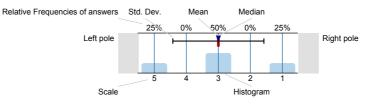
Cardiorespiratory 1 (CR1) No. of responses = 15 (5.56%)



Survey Results

Legend

Question text



n=No. of responses av.=Mean md=Median dev.=Std. Dev. ab.=Abstention



Description of quality symbol

Overall I am satisfied with the quality of the

Mean value is below the quality guideline.

Mean is within the range of tolerance for the quality guideline.

46.7%

13.3%

40%

Mean value is within the quality guideline.

1. Rate this module



module

Definitely agree

n=15 av.=3.73 md=4 dev.=0.7

•

ě

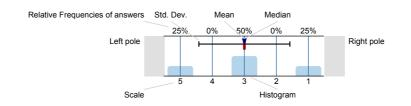
Definitely disagree

Fundamentals of Medicine (FunMed) No. of responses = 82 (28.87%)



Survey Results

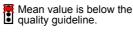
Legend Question text



n=No. of responses av.=Mean md=Median dev.=Std. Dev. ab.=Abstention



Description of quality symbol

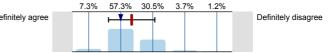


Mean is within the range of tolerance for the quality guideline.

Mean value is within the quality guideline.

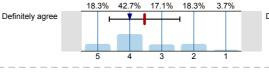
1. Rate this module







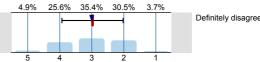
The criteria used in marking on the module have been made clear in advance





I have been given adequate feedback during the module

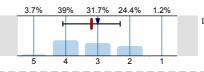






I have received sufficient advice and support with my studies on the module

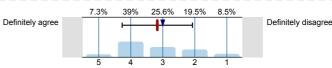






ě

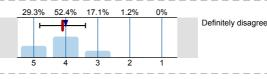
The module is well organised and runs smoothly





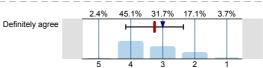
I had access to good learning resources for the module







Overall I am satisfied with the quality of the module



av.=4.1 md=4 dev.=0.71

Definitely disagree

n=82 av.=3.26 md=3 dev.=0.9 • ě

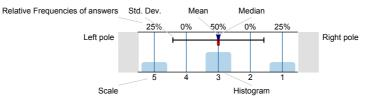
Cardiorespiratory 2 (CR2) No. of responses = 80 (28.57%)



Survey Results

Legend

Question text



n=No. of responses av.=Mean md=Median dev.=Std. Dev. ab.=Abstention



Description of quality symbol

Mean value is below the quality guideline.

Mean is within the range of tolerance for the quality guideline.

Mean value is within the quality guideline.

1. Rate this module



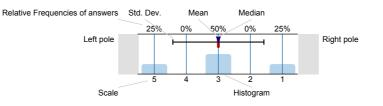
Metabolism 2 (MET2) No. of responses = 58 (23.58%)



Survey Results

Legend

Question text



n=No. of responses av.=Mean md=Median dev.=Std. Dev. ab.=Abstention

Quality index

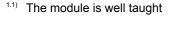
Description of quality symbol

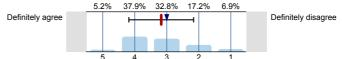
Mean value is below the quality guideline.

Mean is within the range of tolerance for the quality guideline.

Mean value is within the quality guideline.

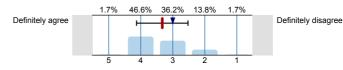
1. Rate this module







The criteria used in marking on the module have been made clear in advance





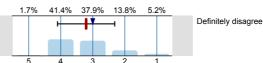
I have been given adequate feedback during the module





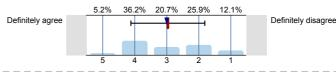
I have received sufficient advice and support with my studies on the module







The module is well organised and runs smoothly

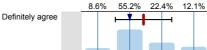


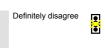


n=58

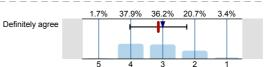
av.=3.57 md=4 dev.=0.88

I had access to good learning resources for the module





Overall I am satisfied with the quality of the module



Definitely disagree

n=58 av.=3.14 md=3 dev.=0.89 ▣ ě

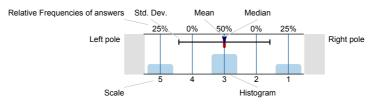
Cardiorespiratory 3 (CR3) No. of responses = 55 (55%)



Survey Results

Legend

Question text



n=No. of responses av.=Mean md=Median dev.=Std. Dev. ab.=Abstention



Description of quality symbol

Mean value is below the quality guideline.

Mean is within the range of tolerance for the quality guideline.

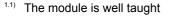
63.6%

Mean value is within the quality guideline.

Definitely disagree

Definitely disagree

1. Rate this module



Definitely agree Definitely disagree

29 1%

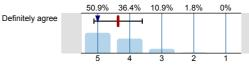
5.5%

1.8%

0%



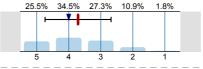
The criteria used in marking on the module have been made clear in advance





I have been given adequate feedback during the module

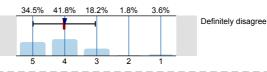






I have received sufficient advice and support with my studies on the module





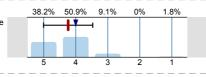


dev = 0.97

The module is well organised and runs smoothly

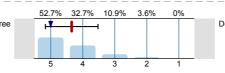
I had access to good learning resources for the





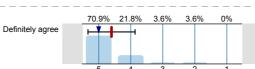


Definitely agree





Overall I am satisfied with the quality of the module





n=55 av.=4.6 md=5 dev.=0.74

Definitely disagree

module

Metabolism 3a (MET3AR1) No. of responses = 59 (59%)



Survey Results Legend Relative Frequencies of answers Median Mean 0% 0% n=No. of responses av.=Mean md=Median dev.=Std. Dev. ab.=Abstention Question text Left pole Right pole Scale Histogram Quality index Mean value is below the quality guideline. Mean is within the range of Mean value is within the Description of quality symbol tolerance for the quality quality guideline. guideline. 1. Rate this module 47.5% 39% 3.4% 3 4% 6.8% 1.1) The module is well taught Definitely agree Definitely disagree av.=4.17 md=4 dev.=1.12 40.7% 3.4% 44.1% 6.8% 5.1% n=59 av.=4.12 md=4 dev.=1.1 The criteria used in marking on the module have Definitely agree Definitely disagree been made clear in advance 42.4% 18.6% 3.4% 6.8% I have been given adequate feedback during the n=59 av.=3.83 md=4 dev.=1.1 Definitely agree Definitely disagree module 47.5% 11.9% 3.4% 3.4% 33.9% n=59 av.=4.05 md=4 I have received sufficient advice and support with Definitely agree Definitely disagree my studies on the module dev = 0.9542.4% 40.7% 10.2% 1.7% 5.1% n=59 av.=4.14 md=4 dev.=1.02 The module is well organised and runs smoothly Definitely agree Definitely disagree

module

module

I had access to good learning resources for the

Overall I am satisfied with the quality of the

45.8%

55.9%

Definitely agree

Definitely agree

35.6%

28.8%

6.8%

6.8%

8.5%

3.4%

3.4%

5.1%

n=59

av.=4.12 md=4 dev.=1.08

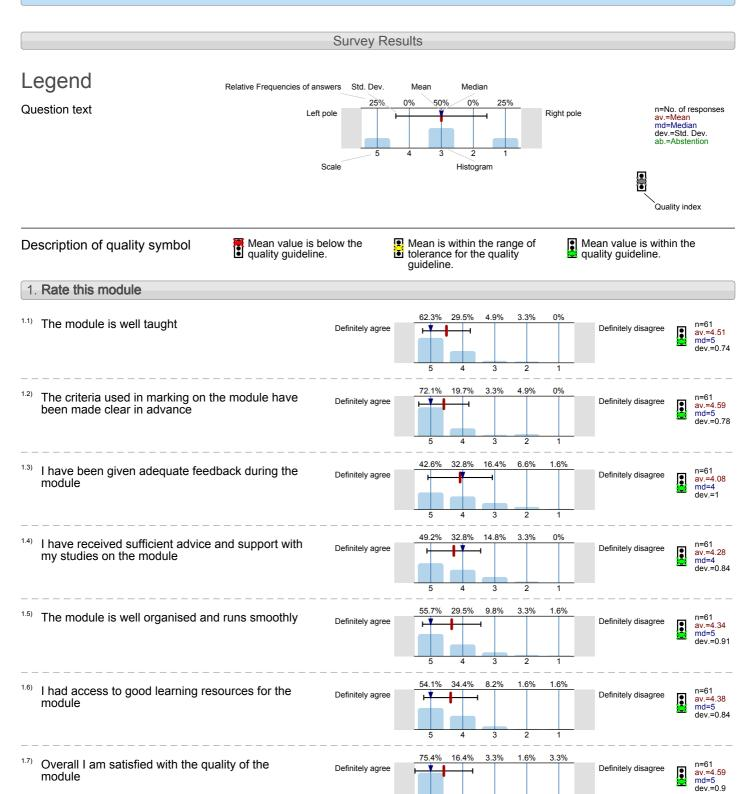
n=59 av.=4.27 md=5 dev.=1.08

Definitely disagree

Definitely disagree

Metabolism 3b (MET3BR1) No. of responses = 61 (122%)





Brain and Behaviour 4 (Neurology) (BB4R1N) No. of responses = 18 (36%)



ě

Survey Results Legend Relative Frequencies of answers Median Mean 0% 0% n=No. of responses av.=Mean md=Median dev.=Std. Dev. ab.=Abstention Question text Right pole Left pole Scale Histogram Quality index Mean value is below the Mean is within the range of Mean value is within the Description of quality symbol Mean value is ac quality guideline. tolerance for the quality quality guideline. guideline. 1. Rate this module 5.6% 44 4% 16.7% 1.1) The module is well taught n=18 av.=3.72 md=4 dev.=1.23 Definitely agree Definitely disagree 27.8% 5.6% 38.9% 22.2% n=18 av.=3.17 md=3 dev.=1.04 The criteria used in marking on the module have Definitely agree Definitely disagree been made clear in advance ĕ 33.3% 22.2% I have been given adequate feedback during the n=18 av.=3.22 md=3 dev.=1.17 Definitely agree Definitely disagree module 38.9% 16.7% 27.8% 5.6% 11.1% I have received sufficient advice and support with n=18 av.=3.22 md=3 dev.=1.06 Definitely agree Definitely disagree my studies on the module 44.4% 16.7% 16.7% n=18 av.=3.72 md=4 dev.=1.02 The module is well organised and runs smoothly Definitely agree Definitely disagree Õ 16.7% 66.7% 5.6% 5.6% 5.6% I had access to good learning resources for the n=18 Definitely agree Definitely disagree av.=3.83 md=4 dev.=0.99 • module ĕ 61.1% 0% 16.7% 16.7% n=18 av.=3.67 md=4 dev.=1.14 Overall I am satisfied with the quality of the Definitely agree Definitely disagree ▣ module

Brain and Behaviour 4 (Psychiatry) (BB4R1P) No. of responses = 39 (39%)

The module is well organised and runs smoothly

I had access to good learning resources for the

Overall I am satisfied with the quality of the

module

module



Survey Results Legend Relative Frequencies of answers Median Mean 0% 0% n=No. of responses av.=Mean md=Median dev.=Std. Dev. ab.=Abstention Question text Right pole Left pole Scale Histogram Quality index Mean value is below the Mean is within the range of Mean value is within the Description of quality symbol Mean value is ac quality guideline. tolerance for the quality quality guideline. guideline. 1. Rate this module 56 4% 7 7% 0% 1.1) The module is well taught Definitely agree Definitely disagree av.=4.21 md=4 dev.=0.7 23.1% 56.4% 12.8% 5.1% 2.6% n=39 av.=3.92 md=4 dev.=0.9 The criteria used in marking on the module have Definitely agree Definitely disagree been made clear in advance 53.8% 7.7% I have been given adequate feedback during the n=39 av.=4.05 md=4 dev.=0.92 Definitely agree Definitely disagree module 10.3% 2.6% 56.4% 2.6% 28.2% n=39 av.=4.05 md=4 I have received sufficient advice and support with Definitely agree Definitely disagree my studies on the module dev =0.86

23.1%

30.8%

51.3%

H

Definitely agree

Definitely agree

Definitely agree

69.2%

61.5%

43.6%

7.7%

7.7%

0%

0%

0%

0%

Definitely disagree

Definitely disagree

Definitely disagree

n=39 av.=4.15 md=4 dev.=0.54

n=39

av.=4.23 md=4 dev.=0.58

n=39 av.=4.41 md=5 dev.=0.79

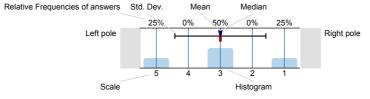
Page 1

Human Development 4 (HD4R1) No. of responses = 77 (42.31%)



Survey Results Median Mean 0% 0% n=No. of responses av.=Mean md=Median dev.=Std. Dev. ab.=Abstention

Legend Question text



Quality index

Description of quality symbol

Mean value is below the quality guideline.

Mean is within the range of tolerance for the quality guideline.

Mean value is within the quality guideline.



n=25 av.=4.52 md=5 dev.=0.65

Definitely disagree

Medicine

module

module

Overall I am satisfied with the quality of the

Locomotor 4 (LOCO4R1) No. of responses = 25 (25%)



Survey Results Legend Relative Frequencies of answers Median Mean 0% 0% n=No. of responses av.=Mean md=Median dev.=Std. Dev. ab.=Abstention Question text Left pole Right pole Scale Histogram Quality index Mean value is below the quality guideline. Mean is within the range of Mean value is within the Description of quality symbol tolerance for the quality quality guideline. guideline. 1. Rate this module 8% 0% 1.1) The module is well taught n=25 Definitely agree Definitely disagree av.=4.28 md=5 dev.=0.94 0% 56% 32% 12% 0% n=25 av.=4.44 md=5 dev.=0.71 The criteria used in marking on the module have Definitely agree Definitely disagree been made clear in advance 36% 24% 0% I have been given adequate feedback during the n=25 av.=4.16 md=4 dev.=0.8 Definitely agree Definitely disagree module 40% 0% 16% 0% n=25 av.=4.28 md=4 I have received sufficient advice and support with Definitely agree Definitely disagree my studies on the module dev = 0.743 56% 16% 4% 0% n=25 av.=4.32 md=5 dev.=0.9 The module is well organised and runs smoothly Definitely agree Definitely disagree 60% 20% 16% 4% 0% I had access to good learning resources for the n=25 Definitely agree Definitely disagree av.=4.36 md=5 dev.=0.91

Definitely agree

60%

module

Community Care R1 (CCR1) No. of responses = 76 (152%)



Survey Results Legend Relative Frequencies of answers Median Mean 0% 0% n=No. of responses av.=Mean md=Median dev.=Std. Dev. ab.=Abstention Question text Left pole Right pole Scale Histogram Quality index Mean value is below the quality guideline. Mean is within the range of Mean value is within the Description of quality symbol tolerance for the quality quality guideline. guideline. 1. Rate this module 52 6% 0% 2 6% 0% 1.1) The module is well taught Definitely agree Definitely disagree av.=4.39 md=4 dev.=0.63 52.6% 0% 0% n=76 av.=4.42 md=4 dev.=0.55 The criteria used in marking on the module have Definitely agree Definitely disagree been made clear in advance 50% 2.6% I have been given adequate feedback during the n=76 av.=4.29 md=4 dev.=0.76 Definitely agree T Definitely disagree module 10.5% 0% 44.7% 0% n=76 av.=4.34 md=4 I have received sufficient advice and support with Definitely agree Definitely disagree my studies on the module dev =0.66 3 52.6% 39.5% 5.3% 2.6% 0% n=76 av.=4.42 md=5 dev.=0.72 The module is well organised and runs smoothly Definitely agree Definitely disagree 47.4% 43.4% 3.9% 5.3% 0% I had access to good learning resources for the n=76 Definitely agree Definitely disagree av.=4.33 md=4 dev.=0.79 module 35.5% 61.8% n=76 av.=4.59 md=5 dev.=0.55 Overall I am satisfied with the quality of the Definitely agree Definitely disagree

module

Community Care R2 (CCR2) No. of responses = 38 (76%)



Definitely disagree

Survey Results Legend Relative Frequencies of answers Median Mean 0% 0% n=No. of responses av.=Mean md=Median dev.=Std. Dev. ab.=Abstention Question text Left pole Right pole Scale Histogram Quality index Mean value is below the quality guideline. Mean is within the range of Mean value is within the Description of quality symbol tolerance for the quality quality guideline. guideline. 1. Rate this module 52 6% 0% 2 6% 0% 1.1) The module is well taught n=38 Definitely agree Definitely disagree av.=4.39 md=4 dev.=0.64 52.6% 0% 0% n=38 av.=4.42 md=4 dev.=0.55 The criteria used in marking on the module have Definitely agree Definitely disagree been made clear in advance 50% 2.6% I have been given adequate feedback during the n=38 av.=4.29 md=4 dev.=0.77 Definitely agree Definitely disagree module 10.5% 0% 44.7% 0% n=38 av.=4.34 md=4 I have received sufficient advice and support with Definitely agree Definitely disagree my studies on the module dev = 0.673 52.6% 39.5% 5.3% 2.6% 0% n=38 av.=4.42 md=5 dev.=0.72 The module is well organised and runs smoothly Definitely agree Definitely disagree 47.4% 44.7% 2 6% 5.3% 0% I had access to good learning resources for the n=38 Definitely agree Definitely disagree av.=4.34 md=4 dev.=0.78 module 63.2% n=38 av.=4.61 md=5 dev.=0.55 Overall I am satisfied with the quality of the

Definitely agree