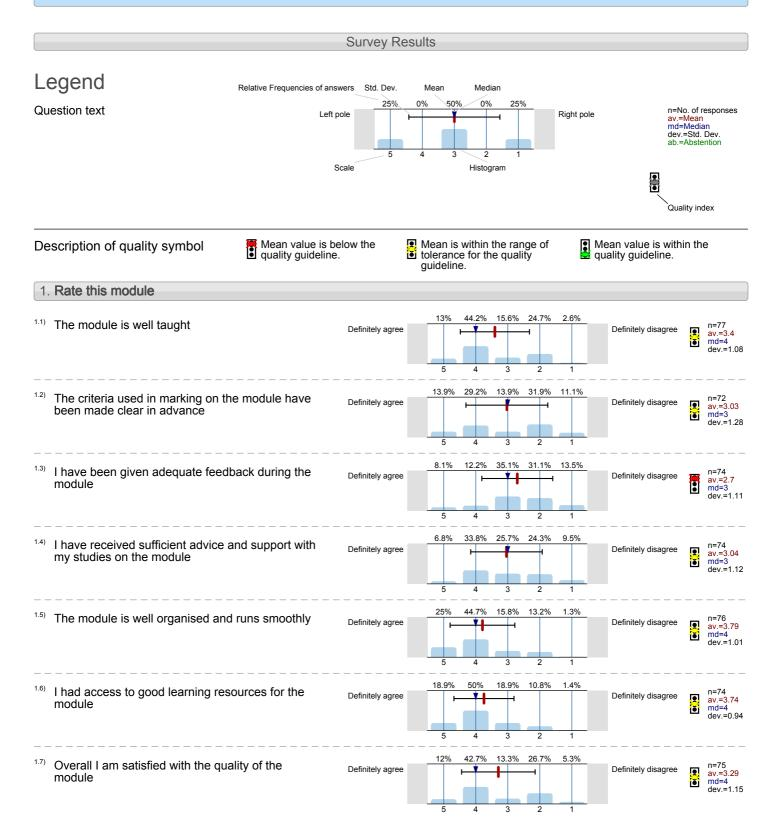
School of Business and Management Fundamentals of Management (BUS001) No. of responses = 79 (47.59%)

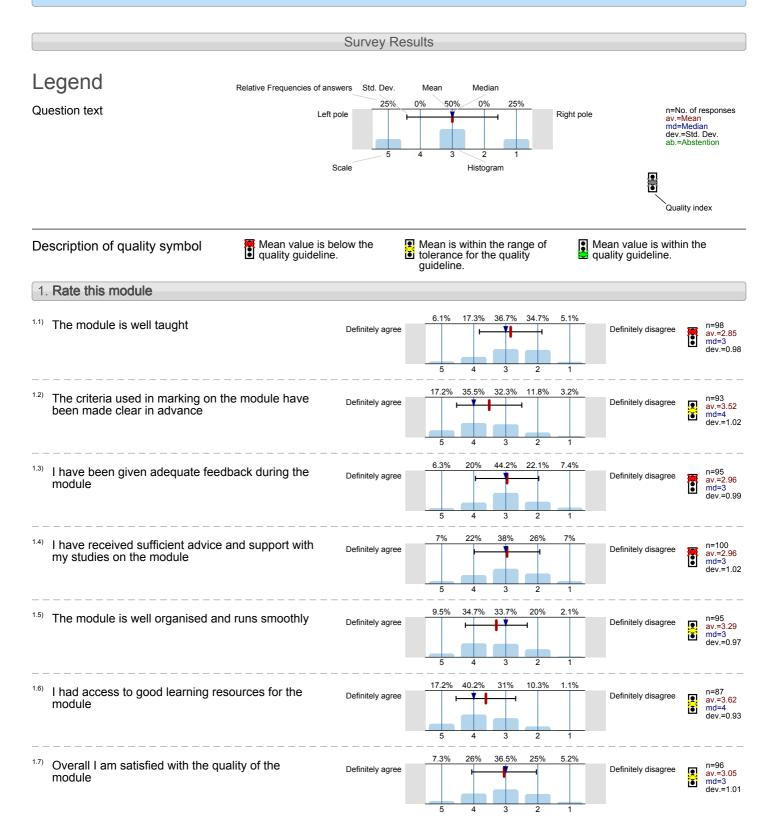






School of Business and Management Economics for Business (BUS017) No. of responses = 105 (46.26%)





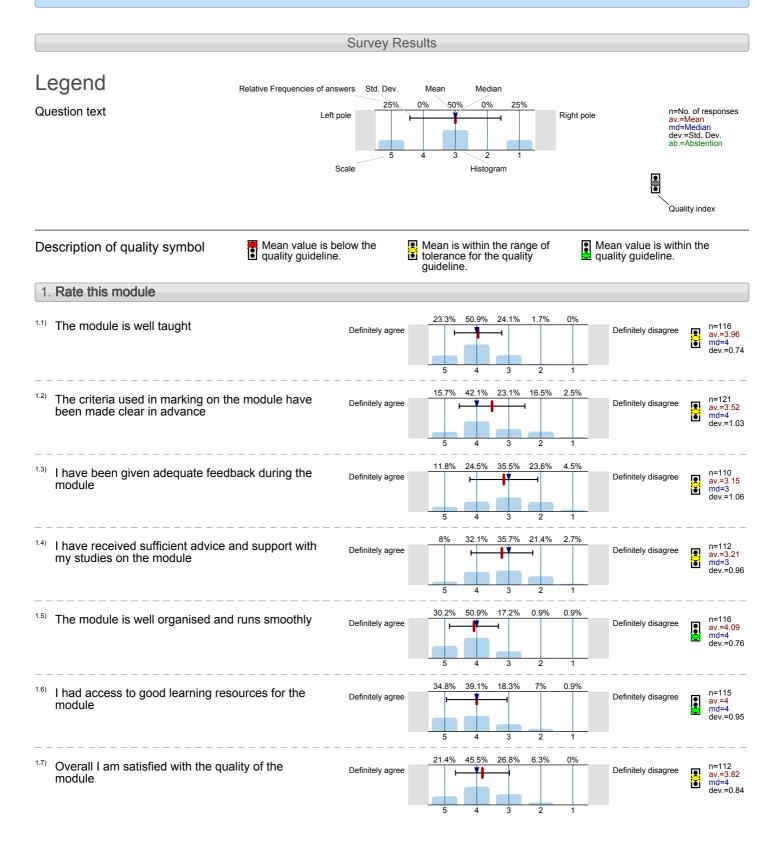
School of Business and Management Financial Accounting (BUS021) No. of responses = 113 (47.48%)



		Survey R	esults							
Legend Question text	Relative Frequencies of answers Std. Dev.		Mean Median 0% 50% 0% 25% 4 3 2 1			Right pole	a n d	n=No. of responses av.=Mean md=Median dev.=Std. Dev. ab.=Abstention		
		Scale		Histogram				Quality in		
Description of quality symbol	Mean value is quality guidelir	Delow the re.	tolerand guidelin	within the rar the qualities of the second the second seco	ity		Mean value is w quality guideline	itnin tn	e	
1. Rate this module										
^{1.1)} The module is well taught		Definitely agree	1.8%	18.3% 38.5%	33.9%	7.3%	Definitely disagre	e 📕	n=109 av.=2.73 md=3 dev.=0.91	
^{1.2)} The criteria used in marking on been made clear in advance	the module have	Definitely agree	0% 5	26.6% 41.3% 4 3	20.2%	11.9%	Definitely disagre	e 🍯	n=109 av.=2.83 md=3 dev.=0.96	
^{1.3)} I have been given adequate fee module	dback during the	Definitely agree	1.9%	17.6% 46.3% 46.3% 4 3	18.5%	15.7%	Definitely disagre	e 📕	n=108 av.=2.71 md=3 dev.=1	
^{1.4)} I have received sufficient advice my studies on the module	e and support with	Definitely agree	2.7%	24.3% 43.2% 4 3	21.6%	8.1%	Definitely disagre	e 📕	n=111 av.=2.92 md=3 dev.=0.95	
^{1.5)} The module is well organised an	nd runs smoothly	Definitely agree	3.7%	26.6% 31.2% 4 3	30.3%	8.3%	Definitely disagre	e 📕	n=109 av.=2.87 md=3 dev.=1.02	
^{1.6)} I had access to good learning remodule	esources for the	Definitely agree	5.5%	35.5% 32.7%	20%	6.4%	Definitely disagre	e 💽	n=110 av.=3.14 md=3 dev.=1.01	
^{1.7)} Overall I am satisfied with the q module	uality of the	Definitely agree		13.8% 45% 4 3	24.8%	15.6%	Definitely disagre	e 📕	n=109 av.=2.6 md=3 dev.=0.94	

School of Business and Management Introduction to Marketing and Communications (BUS101) No. of responses = 125 (49.41%)





School of Business and Management Accounting for Business (BUS106) No. of responses = 108 (47.79%)



		Survey R	esults						
Legend Question text	Relative Frequencies of ar	Mean Median 0% 50% 0% 25% 4 3 2 1			Right pole	n=No. of responses av.=Mean md=Median dev.=Std. Dev. ab.=Abstention			
		Scale		Histograr	n			uality in	dex
Description of quality symbol	Mean value is l quality guidelin	pelow the e.	Mean is tolerance guideline	e for the	e range of quality	P N	/lean value is wit juality guideline.	hin th	е
1. Rate this module									
^{1.1)} The module is well taught		Definitely agree	38%	41%	3 2	1%	Definitely disagree	e •	n=100 av.=4.12 md=4 dev.=0.87
^{1.2)} The criteria used in marking on been made clear in advance	the module have	Definitely agree	25% F	31% 2	25% 16% 3 2	3%	Definitely disagree		n=100 av.=3.59 md=4 dev.=1.12
^{1.3)} I have been given adequate fee module	dback during the	Definitely agree	27.2%	26.2% 2	7.2% 15.5%	3.9%	Definitely disagree		n=103 av.=3.57 md=4 dev.=1.16
^{1.4)} I have received sufficient advice my studies on the module	and support with	Definitely agree		31.3% 2	3.2% 19.2% 3.2% 19.2% 3 2	1%	Definitely disagree		n=99 av.=3.61 md=4 dev.=1.1
^{1.5)} The module is well organised ar	nd runs smoothly	Definitely agree	35%	45%	3% 3 3 2	2%	Definitely disagree		n=100 av.=4.08 md=4 dev.=0.9
^{1.6)} I had access to good learning re module	esources for the	Definitely agree	27.1%	33.3% 2	7.1% 11.5%	1%	Definitely disagree		n=96 av.=3.74 md=4 dev.=1.02
^{1.7)} Overall I am satisfied with the que module	uality of the	Definitely agree		38.5% 2	7.1% 5.2% 3 2	2.1%	Definitely disagree	e I	n=96 av.=3.83 md=4 dev.=0.96

School of Business and Management Business and Society (BUS107) No. of responses = 98 (42.42%)



		Survey Re	esults							
Legend Question text	Relative Frequencies of answers Std. Dev.		Mean Median 0% 50% 0% 25% 4 3 2 1 Histogram			Right pole	av mi de	n=No. of responses av.=Mean md=Median dev.=Std. Dev. ab.=Abstention		
Description of quality symbol	Mean value is bel quality guideline.	ow the	 Mean is tolerance guideline 	e for the qu	range of Jality		_	hin th		
1. Rate this module										
^{1.1)} The module is well taught		Definitely agree	48.9%	40.2% 8.7		0%	Definitely disagree	•	n=92 av.=4.36 md=4 dev.=0.74	
^{1.2)} The criteria used in marking on been made clear in advance	the module have	Definitely agree		35.5% 23.7		0%	Definitely disagree	e O	n=93 av.=3.98 md=4 dev.=0.92	
^{1.3)} I have been given adequate fee module	dback during the	Definitely agree		31.2% 37.6		<u> 1.1%</u> <u> 1</u>	Definitely disagree	e e	n=93 av.=3.63 md=4 dev.=0.95	
^{1.4)} I have received sufficient advice my studies on the module	e and support with	Definitely agree		35.6% 31	-	0%	Definitely disagree	e I	n=87 av.=3.75 md=4 dev.=0.93	
^{1.5)} The module is well organised an	nd runs smoothly	Definitely agree	51.1%	33.7% 13'		1.1%	Definitely disagree		n=92 av.=4.33 md=5 dev.=0.83	
^{1.6)} I had access to good learning remodule	esources for the	Definitely agree	48.4%	35.5% 14' 4 3		 0% 1	Definitely disagree		n=93 av.=4.3 md=4 dev.=0.79	
^{1.7)} Overall I am satisfied with the q module	uality of the	Definitely agree		45.6% 14.4	1.1%	 0% 1	Definitely disagree		n=90 av.=4.22 md=4 dev.=0.73	