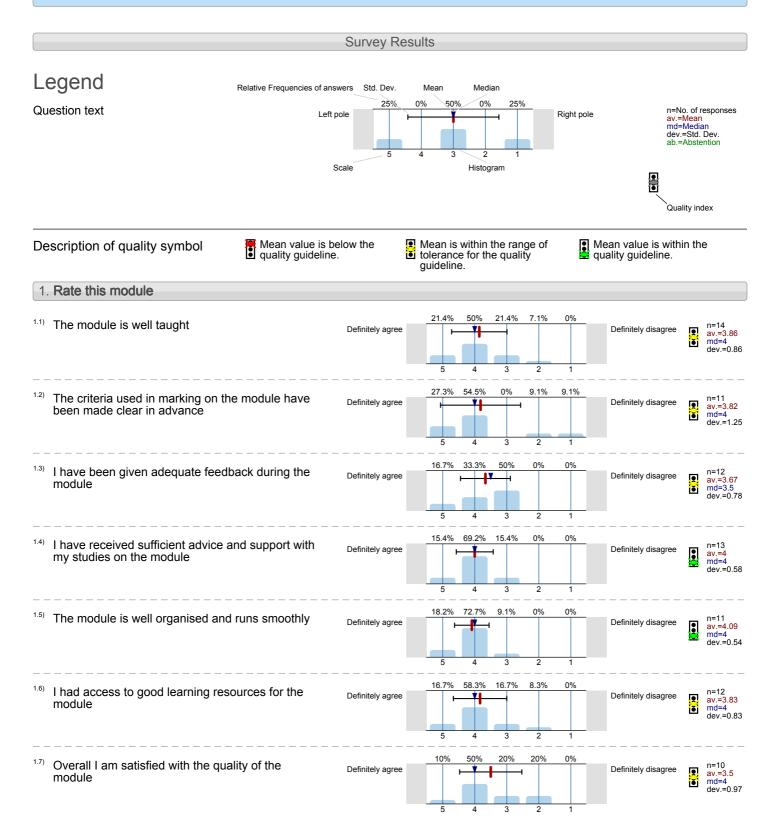
School of Business and Management Organisation and Identity (BUS302) No. of responses = 14 (24.14%)





School of Business and Management International Business (BUS304) No. of responses = 84 (41.38%)



		Survey R	esults						
Legend Question text	Relative Frequencies of a	Mean Median 0% 50% 0% 25% 4 3 2 1			Right pole	a m d	n=No. of responses av.=Mean md=Median dev.=Std. Dev. ab.=Abstention		
		Scale		Histogram				uality in	
Description of quality symbol	Mean value is quality guidelin	below the le.	Mean is toleranc guideling	e for the qu	range of uality		Aean value is wi quality guideline.	thin th	e
1. Rate this module									
^{1.1)} The module is well taught		Definitely agree	30%	53.8% 12.9		3.8%	Definitely disagre	e 💽	n=80 av.=4.06 md=4 dev.=0.88
^{1.2)} The criteria used in marking on been made clear in advance	the module have	Definitely agree		34.2% 27.4		4.1%	Definitely disagre	e 🚺	n=73 av.=3.62 md=4 dev.=1.09
^{1.3)} I have been given adequate fee module	dback during the	Definitely agree	10.3%	32.1% 38.	5% 15.4%	3.8%	Definitely disagre	e 🚺	n=78 av.=3.29 md=3 dev.=0.98
^{1.4)} I have received sufficient advice my studies on the module	e and support with	Definitely agree	18.9%	36.5% 31. 4 3		5.4%	Definitely disagre	e 💽	n=74 av.=3.55 md=4 dev.=1.06
^{.5)} The module is well organised and runs smoothly		Definitely agree	43%	45.6% 10. 4 3		1.3%	Definitely disagre	e	n=79 av.=4.29 md=4 dev.=0.75
^{1.6)} I had access to good learning re module	esources for the	Definitely agree		47.1% 14.3		1.4%	Definitely disagre	e	n=70 av.=4.14 md=4 dev.=0.82
^{1.7)} Overall I am satisfied with the que module	uality of the	Definitely agree		56.2% 20.4 4 3	5% 2.7%	1.4%	Definitely disagre	e 💽	n=73 av.=3.89 md=4 dev.=0.79

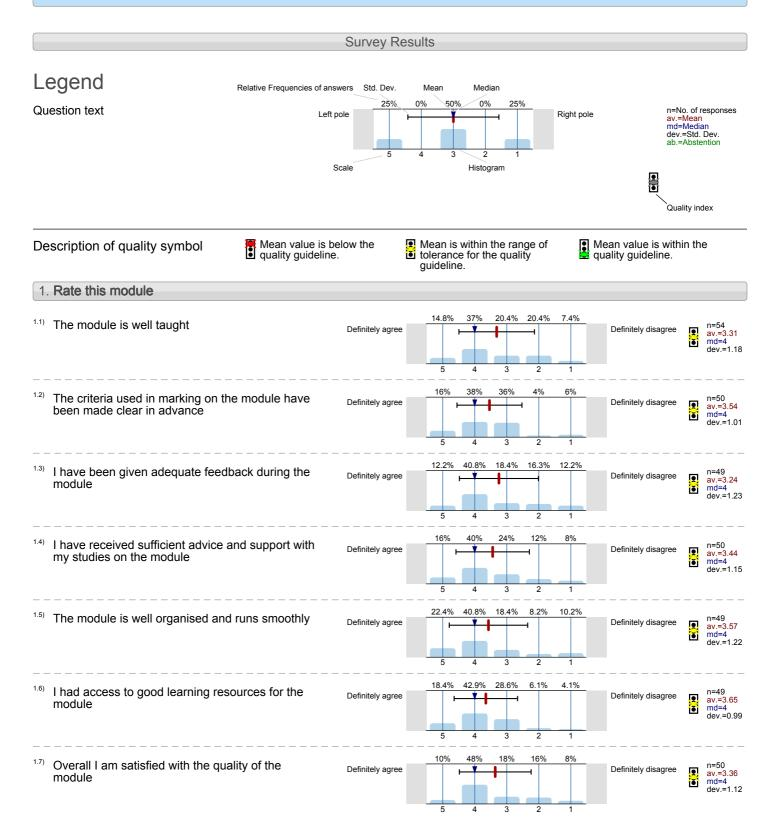
School of Business and Management Managing Diversity (BUS305) No. of responses = 30 (21.13%)



		Survey Re	esults						
Legend Question text	Relative Frequencies of answers Std. Dev.		Mean Median 0% 50% 0% 25% 4 3 2 1			Right pole	a n d	n=No. of responses av.=Mean md=Median dev.=Std. Dev. ab.=Abstention	
		Scale		Histogram				Quality in	
Description of quality symbol	Mean value is e quality guidelir	below the ne.	Mean is toleranc guidelin	e for the q	e range of quality	∎ M ■ q	lean value is wi uality guideline	thin th	e
1. Rate this module									
^{1.1)} The module is well taught		Definitely agree	17.9%	57.1% 21	.4% 3.6% 3 2	0%	Definitely disagre	e 🚺	n=28 av.=3.89 md=4 dev.=0.74
^{1.2)} The criteria used in marking on been made clear in advance	the module have	Definitely agree	26.9%	38.5% 19	11.5%	3.8%	Definitely disagre	e 🚺	n=26 av.=3.73 md=4 dev.=1.12
^{1.3)} I have been given adequate fee module	edback during the	Definitely agree	7.7%		3 2	7.7%	Definitely disagre	e 🚺	n=26 av.=3.12 md=3 dev.=1.03
^{1.4)} I have received sufficient advice my studies on the module	e and support with	Definitely agree			.6% 11.5%	0%	Definitely disagre	e 🚺	n=26 av.=3.58 md=4 dev.=0.9
^{1.5)} The module is well organised a	nd runs smoothly	Definitely agree		55.6% 18	3 2	3.7%	Definitely disagre	e 🚺	n=27 av.=3.81 md=4 dev.=0.92
^{1.6)} I had access to good learning r module	esources for the	Definitely agree	25% 	29.2% 37	.5% 0%	8.3%	Definitely disagre	e 💽	n=24 av.=3.63 md=4 dev.=1.13
^{1.7)} Overall I am satisfied with the o module	juality of the	Definitely agree	16.7%	50% 29	.2% 4.2% 3 2	0%	Definitely disagre	e 💽	n=24 av.=3.79 md=4 dev.=0.78

School of Business and Management Financial Management (BUS306) No. of responses = 58 (37.42%)





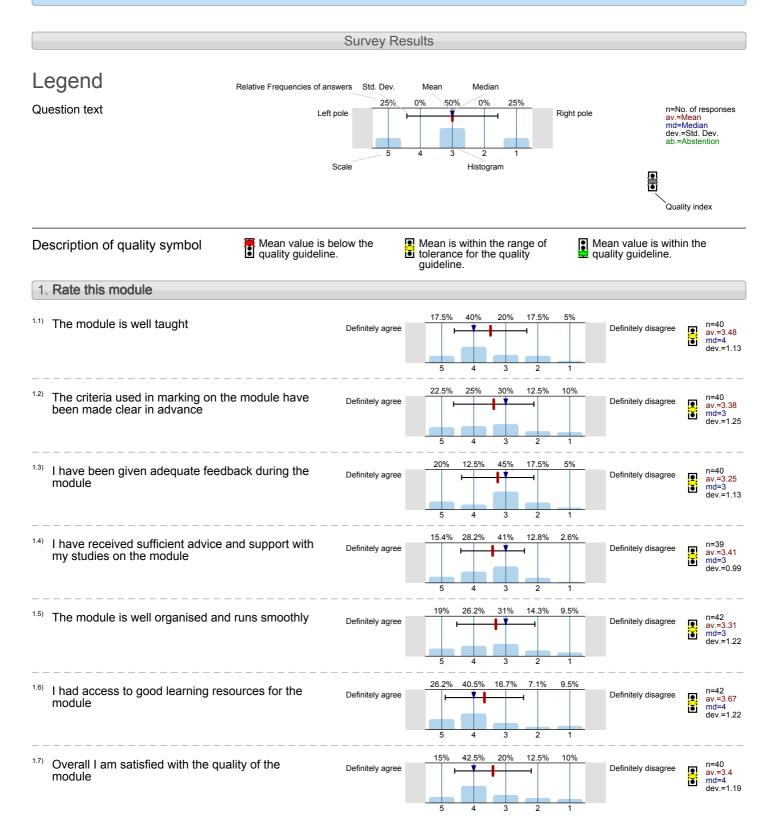
School of Business and Management Social Networks (BUS311) No. of responses = 25 (35.21%)



	Su	irvey Resu	ilts						
Legend Question text	Relative Frequencies of answers Left pole Scale	25% 0	Mean % 50% 4 3	Median 0% 2 1 Histogram	1	Right pole	a n d	=No. of v.=Mear Id=Medi ev.=Std. b.=Absta	Dev.
Description of quality symbol	Mean value is below quality guideline.	(Ē)	Mean is w tolerance guideline.	rithin the rational for the quart	ange of ality		Aean value is wi uality guideline.	thin th	
1. Rate this module									
^{1.1)} The module is well taught	Def	finitely agree	52.2% 3	4 3	2	0%	Definitely disagre	e	n=23 av.=4.3 md=5 dev.=0.88
^{1.2)} The criteria used in marking on been made clear in advance	the module have _{Def}	finitely agree	41.7% 4	4 3	<u>6 8.3%</u> 2	0%	Definitely disagre	e E	n=24 av.=4.17 md=4 dev.=0.92
 ^{1.3)} I have been given adequate fee module 	dback during the _{Def}	finitely agree	45.5% 2	22.7% 18.2°	2	0%	Definitely disagre	e	n=22 av.=4 md=4 dev.=1.11
 ^{1.4)} I have received sufficient advice my studies on the module 	and support with Def	finitely agree	47.8% 1	7.4% 26.19	8.7%	0%	Definitely disagre	e 💽	n=23 av.=4.04 md=4 dev.=1.07
^{1.5)} The module is well organised ar	nd runs smoothly Def	finitely agree	45.8% 4	4 3	<u>6</u> 4.2%	0%	Definitely disagre	e E	n=24 av.=4.29 md=4 dev.=0.81
^{1.6)} I had access to good learning re module	esources for the Def	finitely agree	30.4% 4			4.3%	Definitely disagre	e 🚺	n=23 av.=3.96 md=4 dev.=1.02
^{1.7)} Overall I am satisfied with the qui module	uality of the Def	finitely agree	47.8% 2	21.7% 21.7	4.3%	4.3%	Definitely disagre	e 💽	n=23 av.=4.04 md=4 dev.=1.15

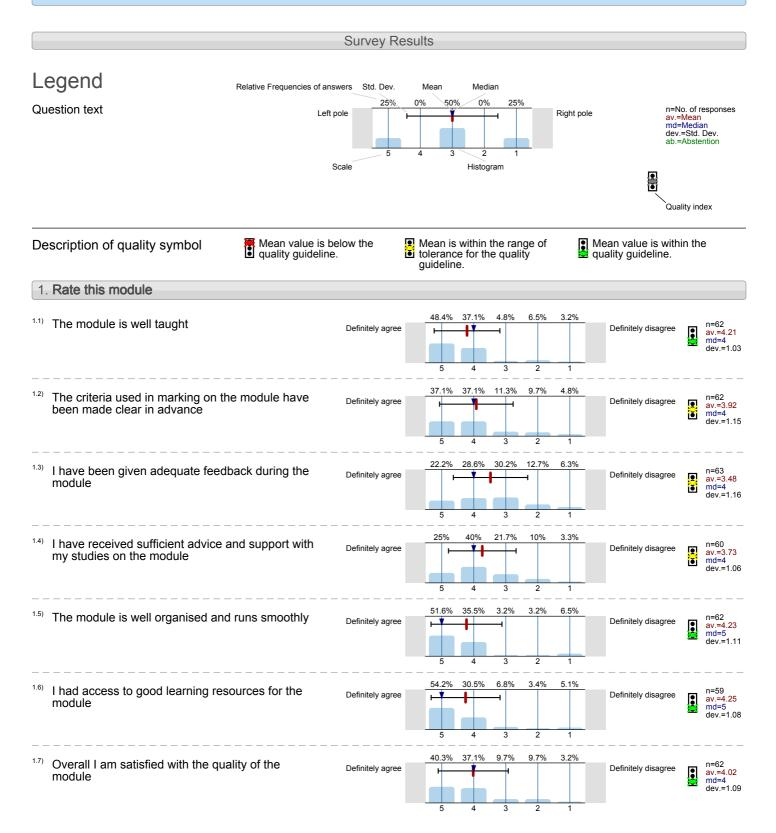
School of Business and Management Social and Political Marketing (BUS316) No. of responses = 44 (36.67%)





School of Business and Management Organisational Change and Development (BUS317) No. of responses = 66 (45.52%)





School of Business and Management Macroeconomics Modelling and Policy (BUS330) No. of responses = 32 (52.46%)



