Advanced Management Accounting (BUSM067) No. of responses = 18 (42.86%)





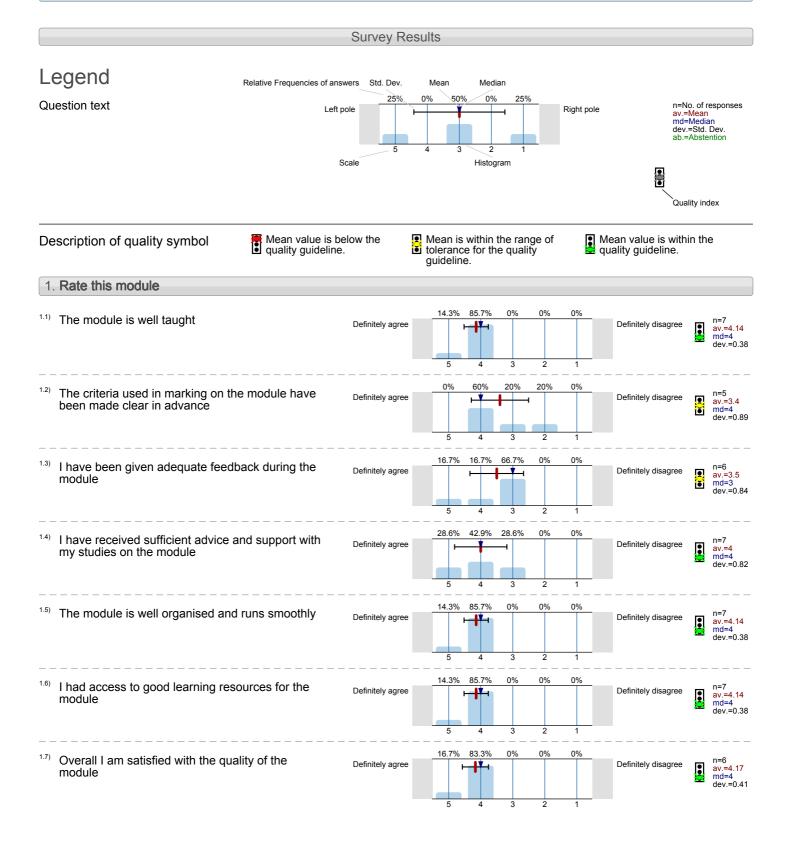
Public Advocacy Marketing (BUSM062) No. of responses = 21 (61.76%)



#### Survey Results Legend Relative Frequencies of answers Median Mean 0% 0% n=No. of responses av.=Mean md=Median dev.=Std. Dev. ab.=Abstention Question text Right pole Left pole Scale Histogram Quality index Mean value is below the Mean is within the range of Mean value is within the Description of quality symbol Mean value is but quality guideline. tolerance for the quality quality guideline. guideline. 1. Rate this module 52 4% 19% 0% 1.1) The module is well taught n=21 av.=3.95 md=4 dev.=0.8 Definitely agree Definitely disagree 10.5% 57.9% 21.1% 10.5% 0% n=19 av.=3.68 md=4 dev.=0.82 The criteria used in marking on the module have Definitely agree Definitely disagree been made clear in advance ĕ 50% 20% I have been given adequate feedback during the n=20 av.=3.95 md=4 dev.=0.83 Definitely agree Definitely disagree module 40% 15% 5% 0% 40% n=20 av.=4.15 md=4 I have received sufficient advice and support with Definitely agree Definitely disagree my studies on the module dev =0.88 47.4% 26.3% 5.3% n=19 av.=3.84 md=4 dev.=0.83 The module is well organised and runs smoothly Definitely agree Definitely disagree Õ 26.3% 31.6% 21.1% 21.1% 0% I had access to good learning resources for the n=19 Definitely agree Definitely disagree av.=3.63 md=4 dev.=1.12 • module ĕ Overall I am satisfied with the quality of the n=20 Definitely agree Definitely disagree av.=4 md=4 dev.=0.92 module

#### School of Business and Management Contemporary Issues in Accounting (BUSM061) No. of responses = 7 (100%)





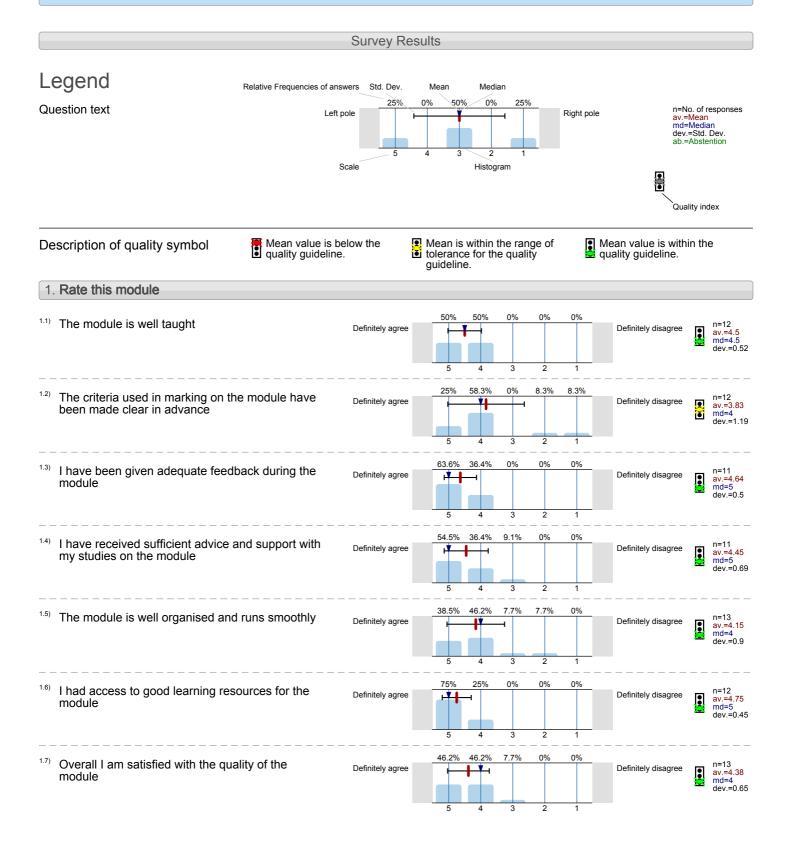
Corporate Governance (BUSM060) No. of responses = 32 (54.24%)



#### Survey Results Legend Relative Frequencies of answers Median Mean 0% 0% n=No. of responses av.=Mean md=Median dev.=Std. Dev. ab.=Abstention Question text Right pole Left pole Scale Histogram Quality index Mean value is below the Mean is within the range of Mean value is within the Description of quality symbol Mean value is but quality guideline. tolerance for the quality quality guideline. guideline. 1. Rate this module 53.3% 6.7% 0% 0% 1.1) The module is well taught Definitely agree Definitely disagree av.=4.33 md=4 dev.=0.61 36.7% 13.3% 3.3% 0% 46.7% n=30 av.=4.27 md=4 dev.=0.83 The criteria used in marking on the module have Definitely agree Definitely disagree been made clear in advance 32.3% 19.4% I have been given adequate feedback during the n=31 av.=4.19 md=4 dev.=0.87 Definitely agree Definitely disagree module 32.1% 17.9% 3.6% 0% 46.4% n=28 av.=4.21 md=4 I have received sufficient advice and support with Definitely agree Definitely disagree my studies on the module dev =0.88 54.8% 41.9% 3.2% 0% 0% n=31 av.=4.52 md=5 dev.=0.57 The module is well organised and runs smoothly Definitely agree Definitely disagree 56.3% 31.3% 12.5% 0% 0% 1.6) I had access to good learning resources for the n=32 Definitely agree Definitely disagree av.=4.44 md=5 dev.=0.72 module 38.7% 9.7% 51.6% n=31 av.=4.42 md=5 dev.=0.67 Overall I am satisfied with the quality of the Definitely agree Definitely disagree module








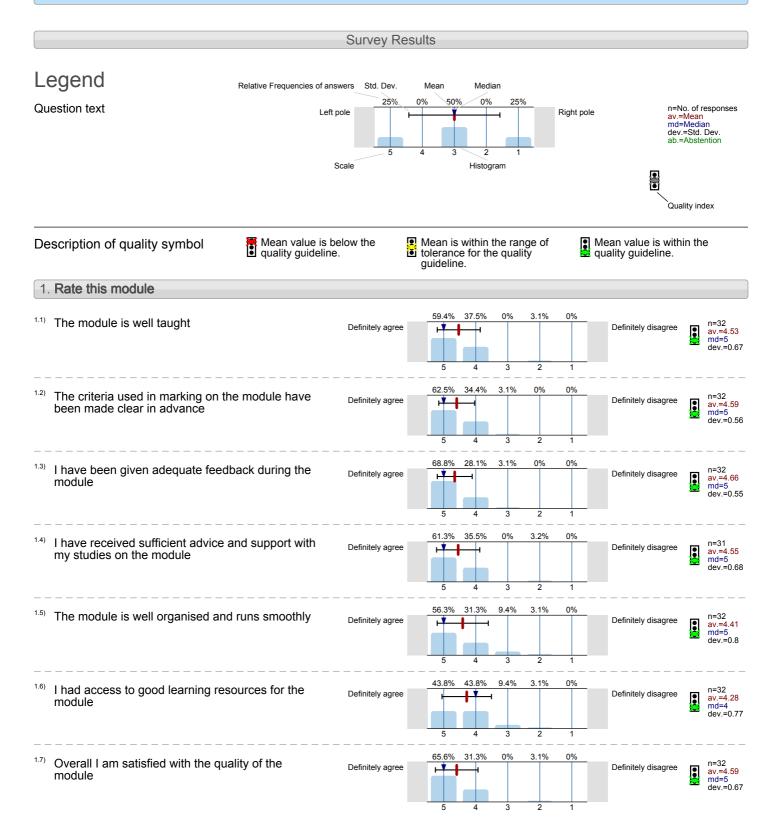
#### School of Business and Management International Reward Management (BUSM049) No. of responses = 19 (73.08%)





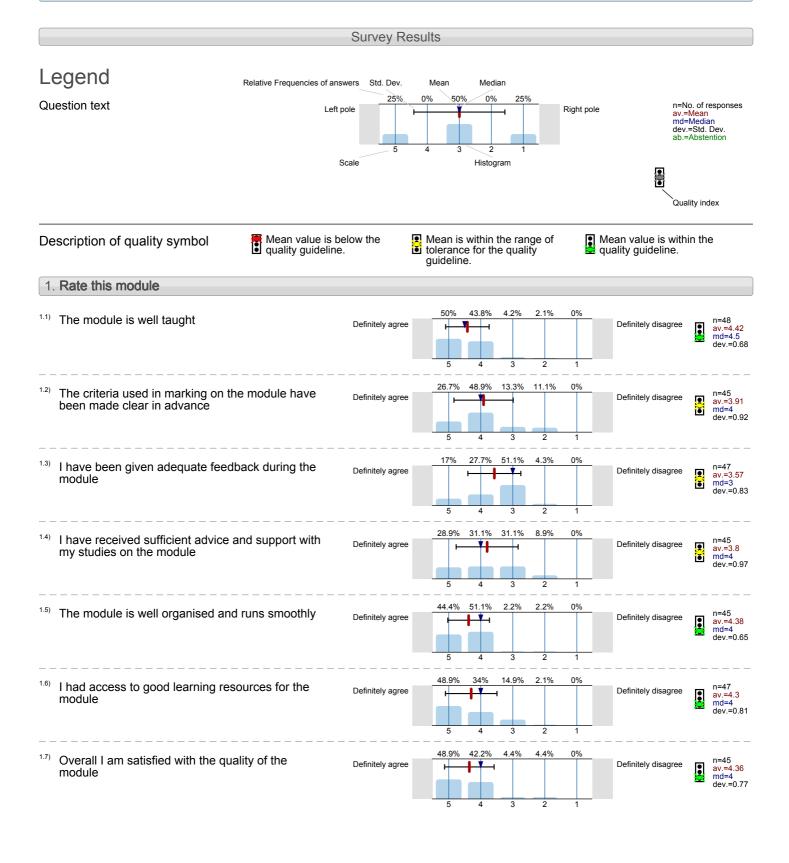
E-Marketing (BUSM044) No. of responses = 32 (34.41%)





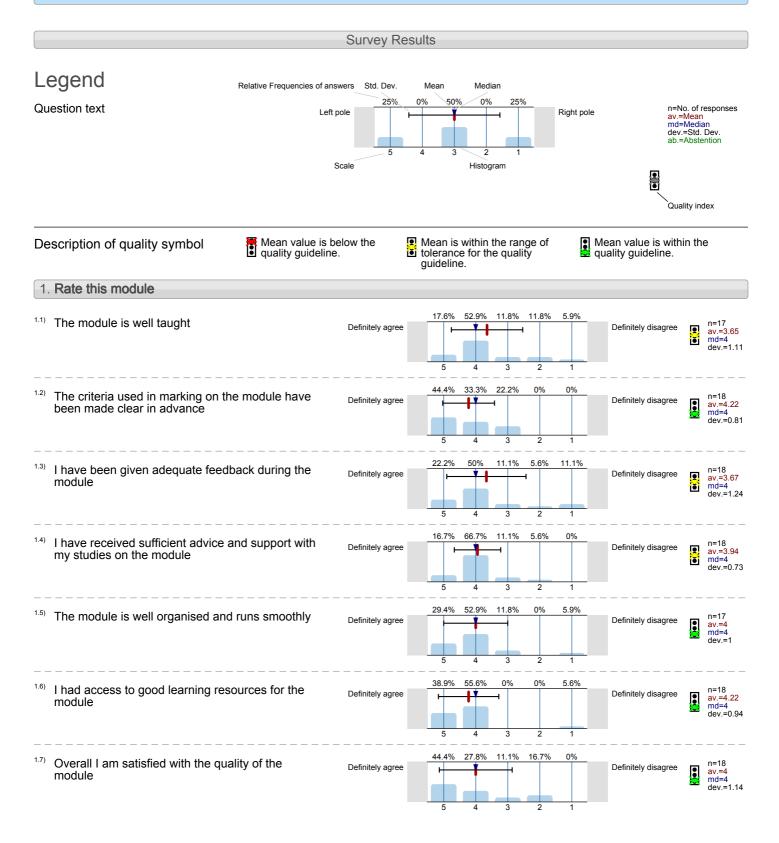
Knowledge and Innovation Management (BUSM042) No. of responses = 48 (53.33%)





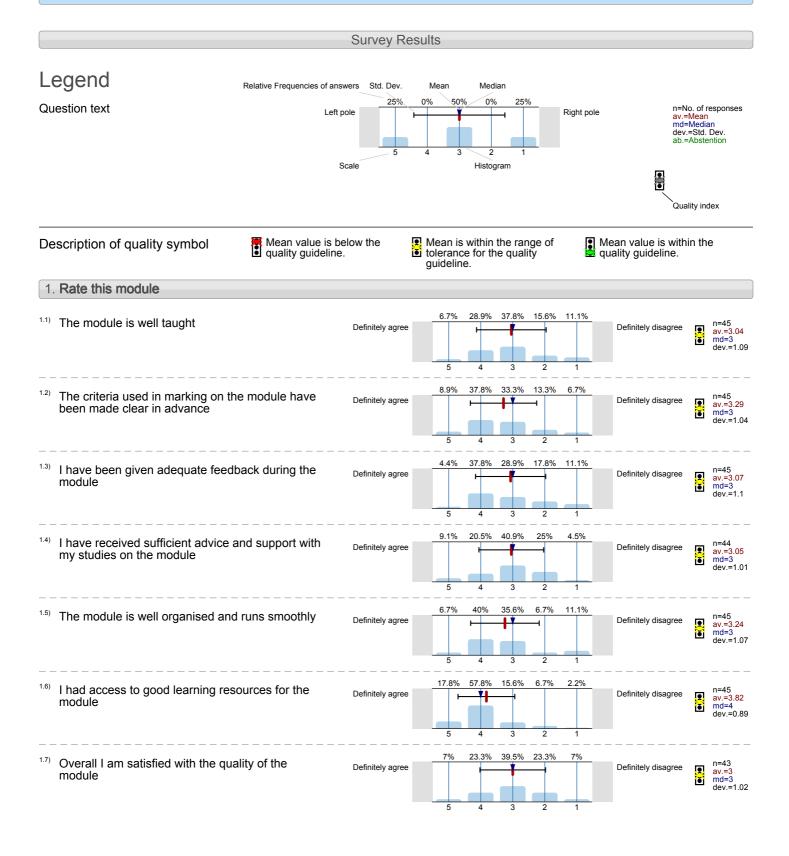
#### School of Business and Management Corporate Finance for Managers (BUSM030) No. of responses = 18 (60%)





#### School of Business and Management Multinationals and Global Business (BUSM028) No. of responses = 45 (56.25%)





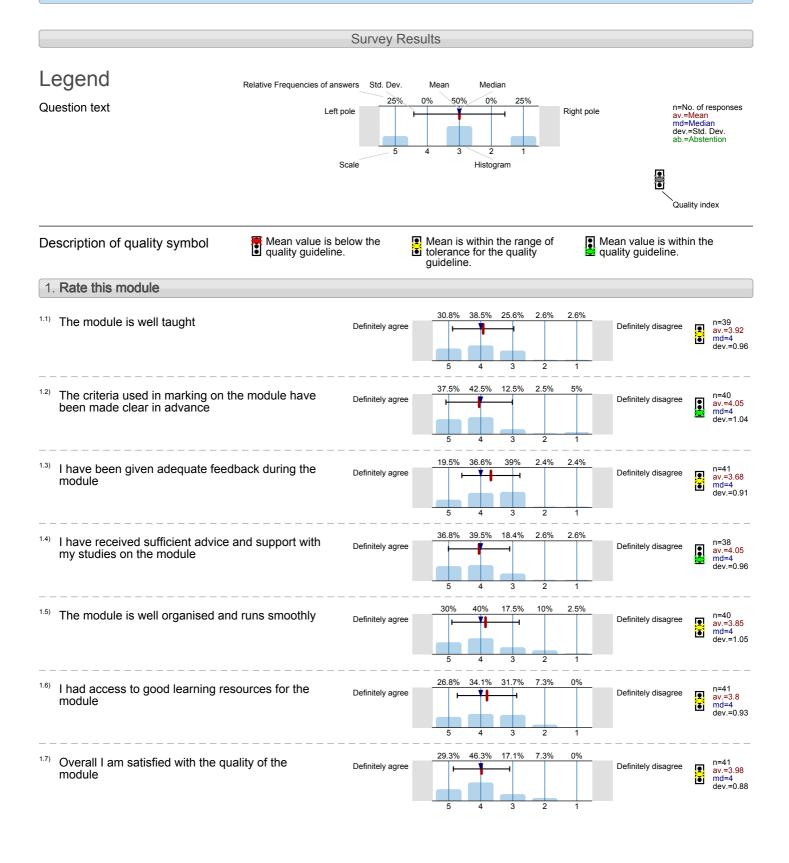
Brand Management (BUSM026) No. of responses = 62 (61.39%)





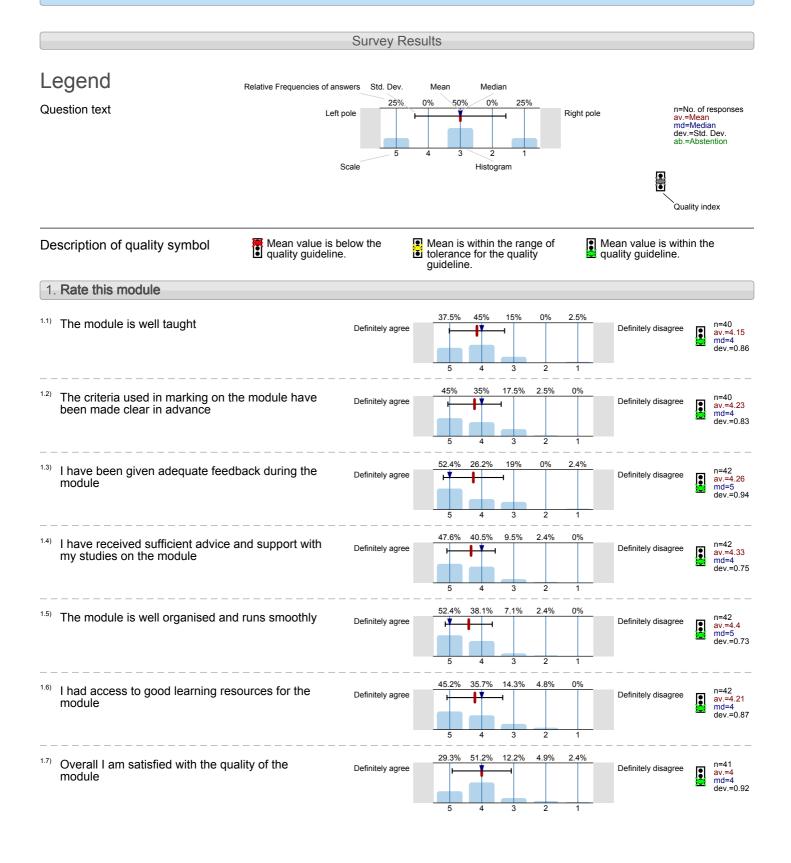
International Marketing Communications (BUSM024) No. of responses = 41 (40.59%)



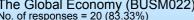


Innovation and Global Competition (BUSM023) No. of responses = 43 (53.75%)

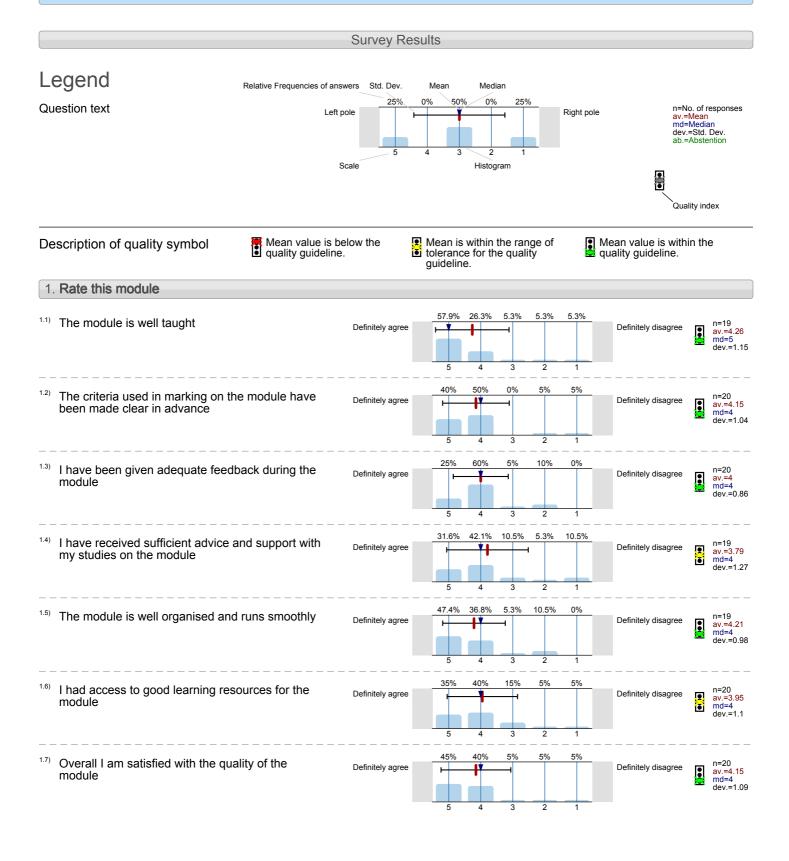




The Global Economy (BUSM022) No. of responses = 20 (83.33%)

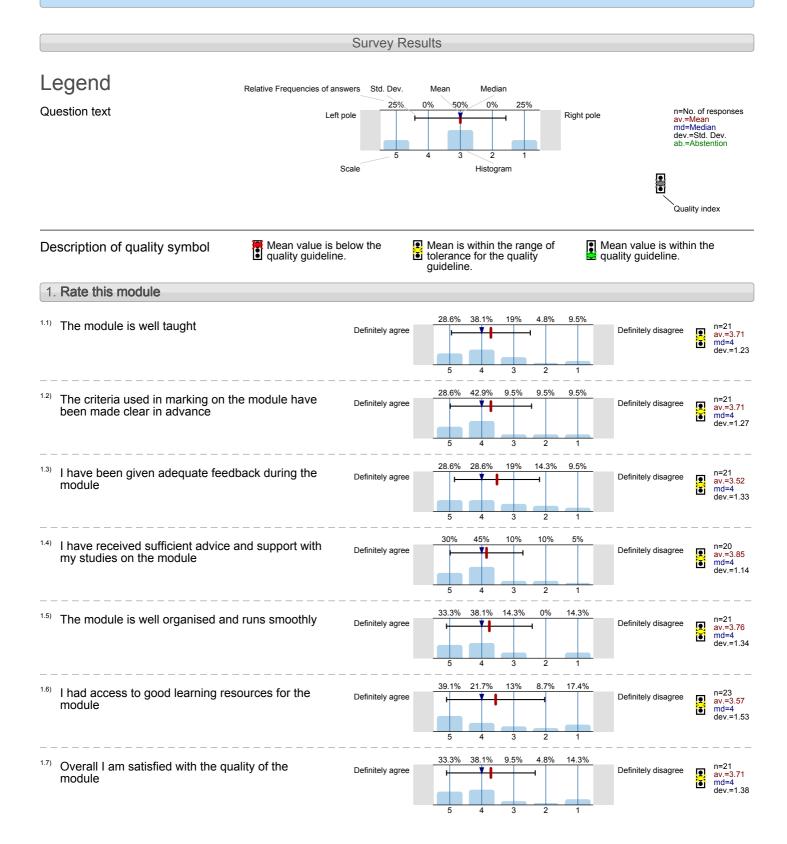







Finance for Development (BUSM020) No. of responses = 23 (62.16%)





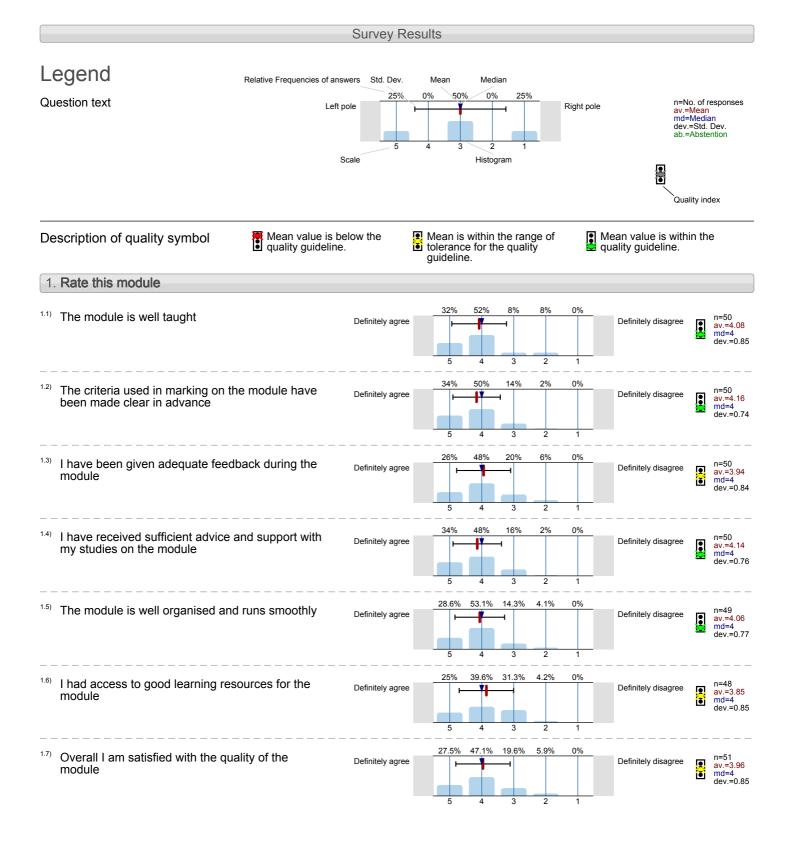
Managing Diversity (BUSM017) No. of responses = 10 (38.46%)





#### School of Business and Management Quantitative Research Methods (BUSM014) No. of responses = 51 (94.44%)





## School of Business and Management Qualitative Research Methods (BUSM013) No. of responses = 28 (68.29%)

module



Definitely disagree

#### Survey Results Legend Relative Frequencies of answers Median Mean 0% 0% n=No. of responses av.=Mean md=Median dev.=Std. Dev. ab.=Abstention Question text Right pole Left pole Scale Histogram Quality index Mean value is below the Mean is within the range of Mean value is within the Description of quality symbol Mean value is but quality guideline. tolerance for the quality quality guideline. guideline. 1. Rate this module 0% 0% 51.9% 48 1% 0% 1.1) The module is well taught Definitely agree Definitely disagree av.=4.52 md=5 dev.=0.51 40.7% 22.2% 0% n=27 av.=4.15 md=4 dev.=0.77 The criteria used in marking on the module have Definitely agree Definitely disagree been made clear in advance 59.3% 14.8% I have been given adequate feedback during the n=27 av.=4.11 md=4 dev.=0.64 Definitely agree Definitely disagree module 60.7% 7.1% 3.6% 0% 28.6% n=28 av.=4.14 md=4 I have received sufficient advice and support with Definitely agree Definitely disagree my studies on the module dev = 0.7153.6% 7.1% 0% 0% n=28 av.=4.32 md=4 dev.=0.61 The module is well organised and runs smoothly Definitely agree Definitely disagree 29.6% 51.9% 14.8% 3.7% 0% I had access to good learning resources for the n=27 Definitely agree Definitely disagree av.=4.07 md=4 dev.=0.78 module 55.6% n=27 av.=4.3 md=4 dev.=0.61 Overall I am satisfied with the quality of the

Definitely agree

1

Organisation Theory (BUSM011) No. of responses = 41 (70.69%)

module



ě

#### Survey Results Legend Relative Frequencies of answers Median Mean 0% 0% n=No. of responses av.=Mean md=Median dev.=Std. Dev. ab.=Abstention Question text Right pole Left pole Scale Histogram Quality index Mean value is below the Mean is within the range of Mean value is within the Description of quality symbol Mean value is but quality guideline. tolerance for the quality quality guideline. guideline. 1. Rate this module 50% 30% 17.5% 0% 1.1) The module is well taught Definitely agree Definitely disagree av.=3.38 md=4 dev.=0.81 52.5% 0% n=40 av.=4.25 md=4 dev.=0.71 The criteria used in marking on the module have Definitely agree Definitely disagree been made clear in advance 44 7% 39.5% I have been given adequate feedback during the n=38 av.=3.53 md=4 dev.=0.76 Definitely agree Definitely disagree module 38.5% 43.6% 5.1% 2.6% 10.3% n=39 av.=3.49 md=3 dev.=0.85 I have received sufficient advice and support with Definitely agree Definitely disagree my studies on the module 52.6% 21.1% 13.2% 13.2% n=38 av.=3.66 md=4 dev.=0.88 The module is well organised and runs smoothly Definitely agree Definitely disagree Õ 20.5% 33.3% 33.3% 7.7% 5.1% I had access to good learning resources for the n=39 Definitely agree Definitely disagree • av.=3.56 md=4 dev.=1.07 module ĕ 25.6% 46.2% 15.4% 10.3% n=39 av.=3.46 md=4 dev.=0.97 Overall I am satisfied with the quality of the Definitely agree Definitely disagree ▣