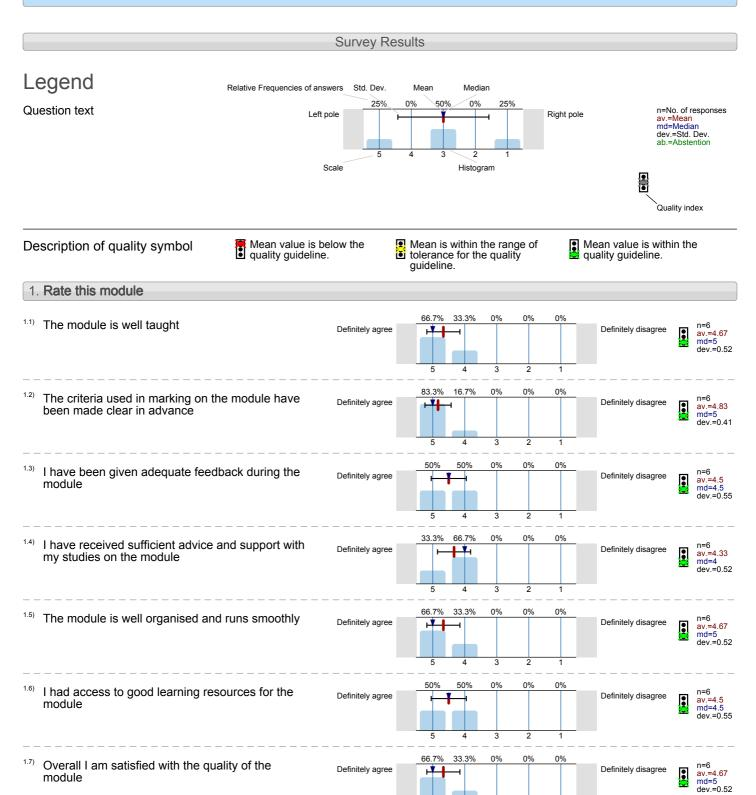
Macroeconomics A (ECOM001) No. of responses = 6 (85.71%)

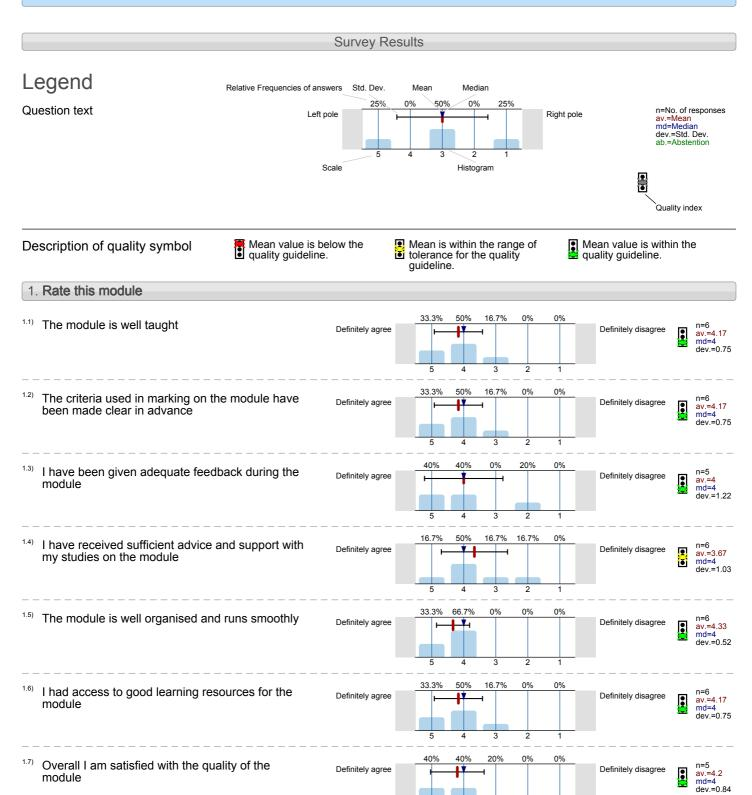




Economics and Finance Microeconomics A (ECOM002)

Microeconomics A (ECOM002) No. of responses = 6 (100%)





Economics and Finance Econometrics A (ECOM003) No. of responses = 14 (100%)

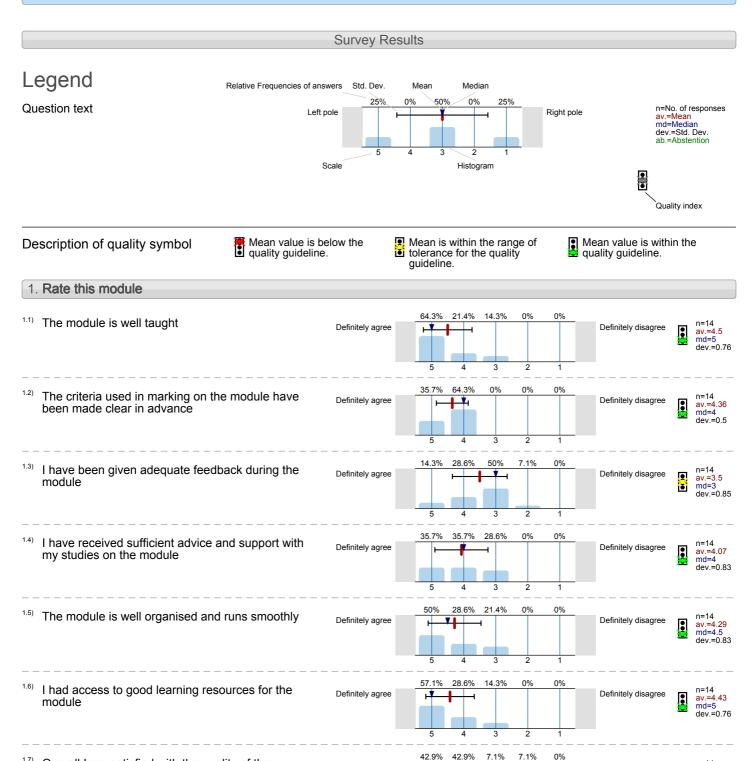
Overall I am satisfied with the quality of the

module



n=14 av.=4.21 md=4 dev.=0.89

Definitely disagree

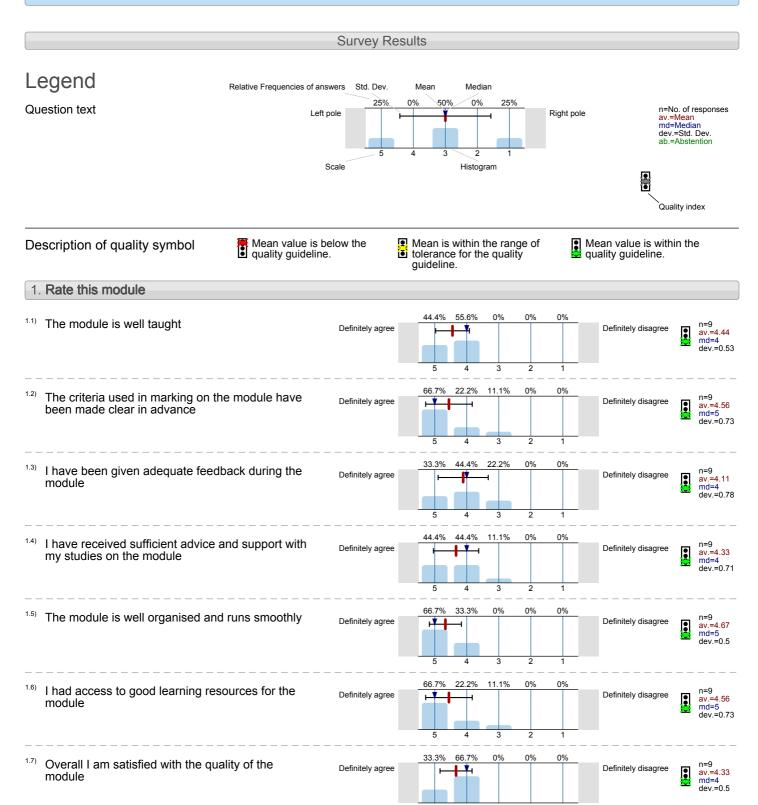


Definitely agree

42.9%

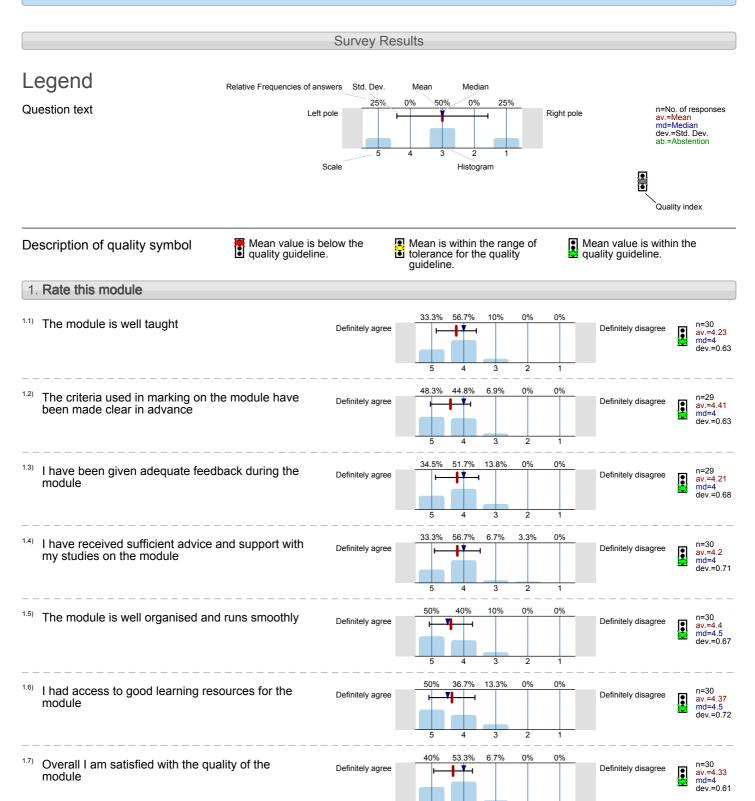
Time Series Analysis (ECOM014) No. of responses = 9 (100%)





Corporate Finance (ECOM015) No. of responses = 30 (100%)





Mathematics for Economists (ECOM036) No. of responses = 9 (100%)



Legend Relative Frequencies of answers Median Mean 0% 0% n=No. of responses av.=Mean md=Median dev.=Std. Dev. ab.=Abstention Question text Right pole Left pole Scale Histogram Quality index Mean value is below the quality guideline. Mean is within the range of Mean value is within the Description of quality symbol tolerance for the quality quality guideline. guideline. 1. Rate this module 0% 0% 0% 55.6% 44 4% 1.1) The module is well taught n=9 Definitely agree Definitely disagree av.=4.56 md=5 dev.=0.53 33.3% 0% 66.7% 0% n=9 av.=4.67 md=5 dev.=0.5 The criteria used in marking on the module have Definitely agree Definitely disagree been made clear in advance 55.6% I have been given adequate feedback during the n=9 av.=4.22 md=4 dev.=0.67 Definitely agree Definitely disagree module 22.2% 44.4% 0% 0% 33.3% I have received sufficient advice and support with n=9 av.=4.11 md=4 dev.=0.78 Definitely agree Definitely disagree my studies on the module

Survey Results

1.5) The module is well organised and runs smoothly

Definitely agree

Definitely disagree

5 4 3 2 1

0%

0%

0%

33.3%

66.7%

n=9 av.=4.33 md=4 dev.=0.5

1.6) I had access to good learning resources for the module Definitely agree Definitely disagree

n=8 av.=4.5 md=4.5 dev.=0.53

Overall I am satisfied with the quality of the module 233.3% 66.7% 0% 0% 0%

Definitely agree

5 4 3 2 1

n=9 av.=4.33 md=4 dev.=0.5

module

Quantitative Techniques (ECOM037) No. of responses = 66 (73.33%)



Survey Results Legend Relative Frequencies of answers Median Mean 0% 0% n=No. of responses av.=Mean md=Median dev.=Std. Dev. ab.=Abstention Question text Right pole Left pole Scale Histogram Quality index Mean value is below the Mean is within the range of Mean value is within the Description of quality symbol Mean value is ac quality guideline. tolerance for the quality quality guideline. guideline. 1. Rate this module 44 6% 10.8% 0% 1.1) The module is well taught n=65 Definitely agree Definitely disagree av.=4.2 md=4 dev.=0.81 30.8% 18.5% 3.1% 46.2% n=65 av.=4.17 md=4 dev.=0.94 The criteria used in marking on the module have Definitely agree Definitely disagree been made clear in advance 33.8% 27.7% 6.2% I have been given adequate feedback during the n=65 av.=3.8 md=4 dev.=1.03 Definitely agree Definitely disagree module ĕ 39.4% 15.2% 6.1% 1.5% 37.9% n=66 av.=4.06 md=4 I have received sufficient advice and support with Definitely agree Definitely disagree my studies on the module dev = 0.9643.1% 7.7% 3.1% n=65 av.=4.32 md=4 dev.=0.75 The module is well organised and runs smoothly Definitely agree Definitely disagree 41.5% 36.9% 10.8% 7.7% 3.1% 1.6) I had access to good learning resources for the n=65 Definitely agree Definitely disagree av.=4.06 md=4 dev.=1.06 module 45.5% 10.6% 6.1% n=66 av.=4.15 md=4 dev.=0.85 Overall I am satisfied with the quality of the Definitely agree Definitely disagree

Commercial and Investment Banking (ECOM049) No. of responses = 311 (59.46%)





Economics and Finance Investment Management (ECOM050) No. of responses = 357 (63.98%)

1.6)

module

module

I had access to good learning resources for the

Overall I am satisfied with the quality of the



Survey Results Legend Relative Frequencies of answers Median Mean 0% 0% n=No. of responses av.=Mean md=Median dev.=Std. Dev. ab.=Abstention Question text Right pole Left pole Scale Histogram Quality index Mean value is below the Mean is within the range of Mean value is within the Description of quality symbol Mean value is ac quality guideline. tolerance for the quality quality guideline. guideline. 1. Rate this module 28 1% 42 9% 6.8% 0.3% 1.1) The module is well taught n=338 Definitely agree Definitely disagree av.=3.79 md=4 dev.=0.87 40.3% 26.7% 6.7% 0.3% 26.1% n=330 av.=3.85 md=4 dev.=0.9 The criteria used in marking on the module have Definitely agree Definitely disagree been made clear in advance ĕ 38% I have been given adequate feedback during the n=334 av.=3.59 md=4 dev.=0.93 Definitely agree Definitely disagree module ĕ 37.6% 36.4% 6.7% 0% 19.3% n=327 av.=3.69 md=4 I have received sufficient advice and support with Definitely agree Definitely disagree my studies on the module ě dev = 0.8645.2% 23.8% 5.4% n=336 av.=3.86 md=4 dev.=0.89 The module is well organised and runs smoothly Definitely agree Definitely disagree Õ

24.5%

Definitely agree

Definitely agree

46.7%

22.1%

25.6%

4.8%

8.9%

1.8%

0.6%

n=330

av.=3.87 md=4 dev.=0.9

n=336 av.=3.78 md=4 dev.=0.92

•

ĕ

▣

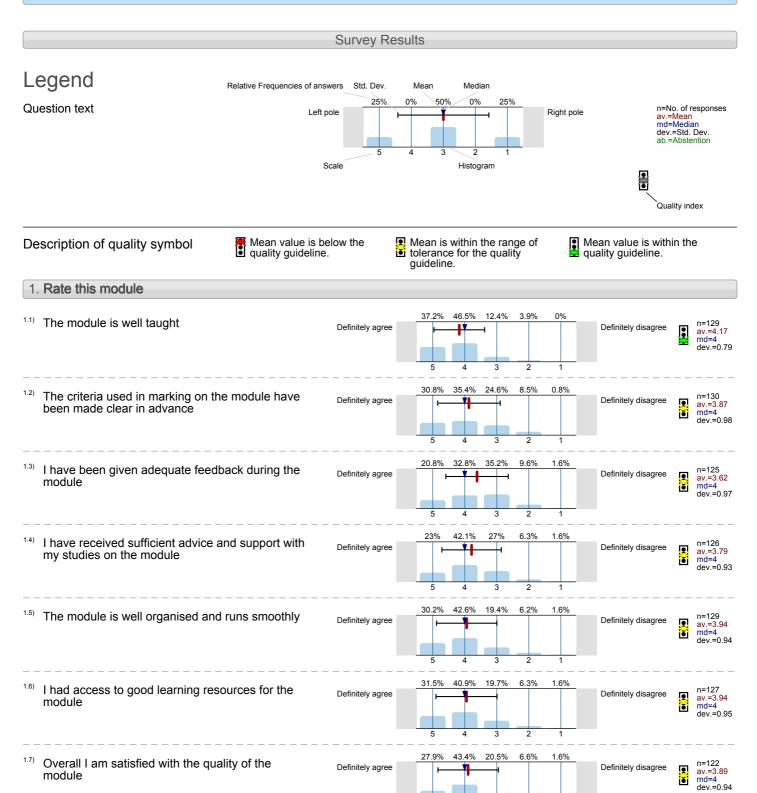
ě

Definitely disagree

Definitely disagree

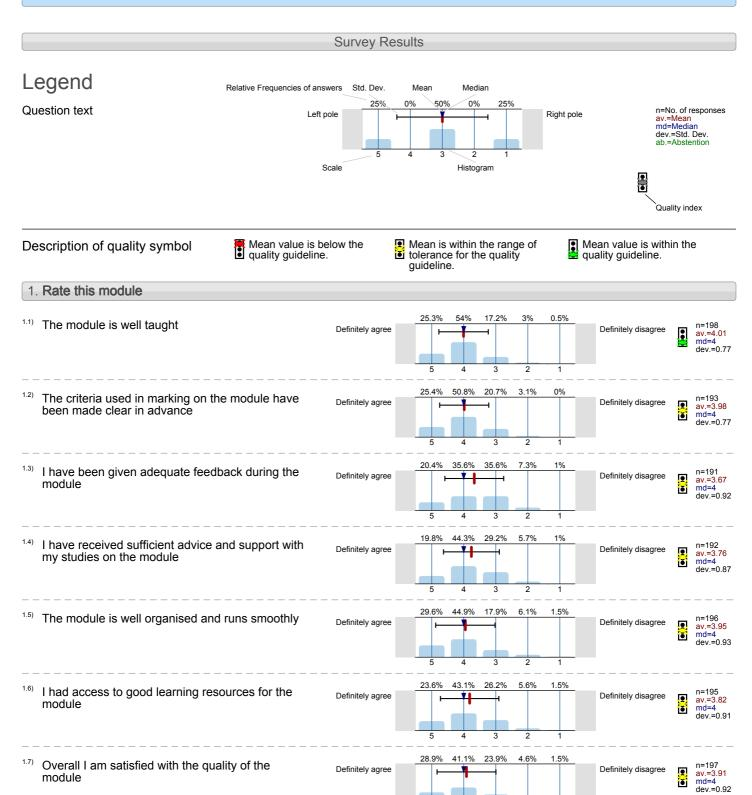
Economics and Finance Business Finance (ECOM051) No. of responses = 135 (69.23%)





Financial Statements (ECOM052) No. of responses = 205 (53.66%)





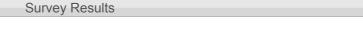
Quantitative Methods in Finance (ECOM053) No. of responses = 255 (57.43%)



Survey Results Legend Relative Frequencies of answers Median Mean 0% 0% n=No. of responses av.=Mean md=Median dev.=Std. Dev. ab.=Abstention Question text Right pole Left pole Scale Histogram Quality index Mean value is below the Mean is within the range of Mean value is within the Description of quality symbol Mean value is ac quality guideline. tolerance for the quality quality guideline. guideline. 1. Rate this module 42 3% 12 2% 0.8% 0% 1.1) The module is well taught n=246 Definitely agree Definitely disagree av.=4.31 md=4 dev.=0.71 19.1% 0.8% 38.2% n=241 av.=4.11 md=4 dev.=0.87 The criteria used in marking on the module have Definitely agree Definitely disagree been made clear in advance 36.3% 30.6% I have been given adequate feedback during the n=245 av.=3.88 md=4 dev.=0.88 Definitely agree Definitely disagree module ĕ 39.6% 26.5% 0.8% 0% 33.1% n=245 av.=4.05 md=4 I have received sufficient advice and support with Definitely agree Definitely disagree my studies on the module dev = 0.7942.5% 16.6% 2.4% 0.4% n=247 av.=4.15 md=4 dev.=0.81 The module is well organised and runs smoothly Definitely agree Definitely disagree 41% 40.2% 17.6% 0.8% 0.4% 1.6) I had access to good learning resources for the n=244 Definitely agree Definitely disagree av.=4.2 md=4 dev.=0.79 module 47.7% 14.2% 0.8% n=239 av.=4.21 md=4 dev.=0.71 Overall I am satisfied with the quality of the Definitely agree Definitely disagree module

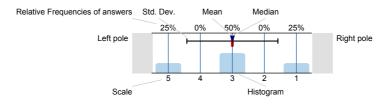
Investments (ECOM065) No. of responses = 39 (88.64%)





Legend

Question text



n=No. of responses av.=Mean md=Median dev.=Std. Dev. ab.=Abstention



Description of quality symbol

Mean value is below the Mean value is be quality guideline.

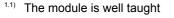
Mean is within the range of tolerance for the quality guideline.

Mean value is within the quality guideline.

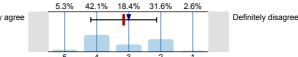
Definitely disagree

Definitely disagree

1. Rate this module



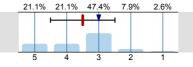
Definitely agree



av.=3.16 md=3 dev.=1.03

The criteria used in marking on the module have been made clear in advance

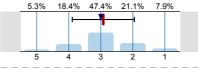




n=38 av.=3.5 md=3 dev.=1.01 ĕ

I have been given adequate feedback during the module

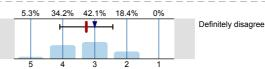




n=38 av.=2.92 md=3 dev.=0.97

I have received sufficient advice and support with my studies on the module

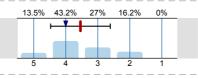




n=38 av.=3.26 md=3 dev.=0.83

The module is well organised and runs smoothly

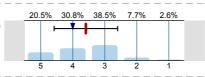




n=37 av.=3.54 md=4 dev.=0.93 Definitely disagree Õ

I had access to good learning resources for the module

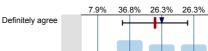




n=39 Definitely disagree av.=3.59 md=4 dev.=0.99 •

ĕ

Overall I am satisfied with the quality of the module



Definitely disagree ▣ ě

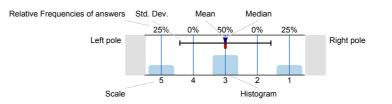
Econometrics for Finance (ECOM072) No. of responses = 30 (93.75%)



Survey Results

Legend

Question text



n=No. of responses av.=Mean md=Median dev.=Std. Dev. ab.=Abstention



Description of quality symbol

Mean value is below the Mean value is be quality guideline.

Mean is within the range of tolerance for the quality guideline.

Mean value is within the quality guideline.

1. Rate this module

1.1) The module is well taught

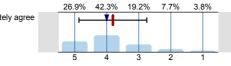
42.3% Definitely agree

Definitely disagree

Definitely disagree

The criteria used in marking on the module have been made clear in advance

Definitely agree

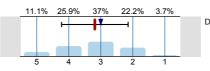


n=26 av.=3.81 md=4 dev.=1.06 ĕ

av.=2.73 md=2.5 dev.=1.04

I have been given adequate feedback during the module

Definitely agree

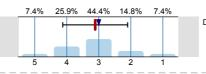


Definitely disagree

n=27 av.=3.19 md=3 dev.=1.04

I have received sufficient advice and support with my studies on the module

Definitely agree

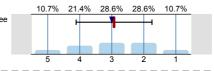


Definitely disagree

n=27 av.=3.11 md=3 dev.=1.01

The module is well organised and runs smoothly

Definitely agree

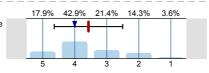


Definitely disagree

n=28 av.=2.93 md=3 dev.=1.18

1.6) I had access to good learning resources for the module

Definitely agree

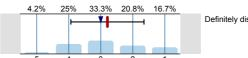


Definitely disagree

n=28 • av.=3.57 md=4 dev.=1.07 ĕ

Overall I am satisfied with the quality of the module

Definitely agree



Definitely disagree

n=24 av.=2.79 md=3 dev.=1.14 •