Economics and Finance PGT Overall: Sem 1 & 2 2012

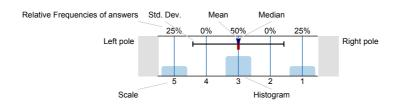
No. of responses = 2748



Survey Results

Legend

Question text



n=No. of responses av.=Mean md=Median dev.=Std. Dev. ab.=Abstention



Description of quality symbol



Mean value is below the Mean value le 20 quality guideline.

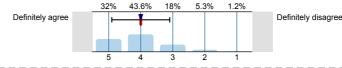


Mean is within the range of tolerance for the quality guideline.

Mean value is within the quality guideline.

1. Rate this module

1.1) The module is well taught



n=2613 av.=4 md=4 dev.=0.9

The criteria used in marking on the module have been made clear in advance

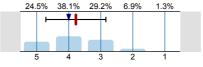


n=2565 av.=3.98 md=4 dev.=0.9 Definitely disagree ě

Definitely disagree

I have been given adequate feedback during the module



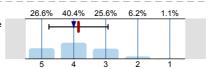


20.6%

n=2589 av.=3.78 md=4 dev.=0.94 Definitely disagree ĕ

I have received sufficient advice and support with my studies on the module





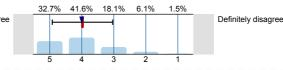
n=2566

av.=3.85 md=4

dev = 0.92

The module is well organised and runs smoothly

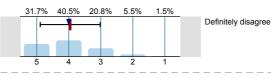




n=2603 av.=3.98 md=4 dev.=0.94 Õ

I had access to good learning resources for the module





n=2580 av.=3.96 md=4 dev.=0.94 ĕ

Overall I am satisfied with the quality of the module





n=2534 av.=3.94 md=4 dev.=0.94 (E) ě