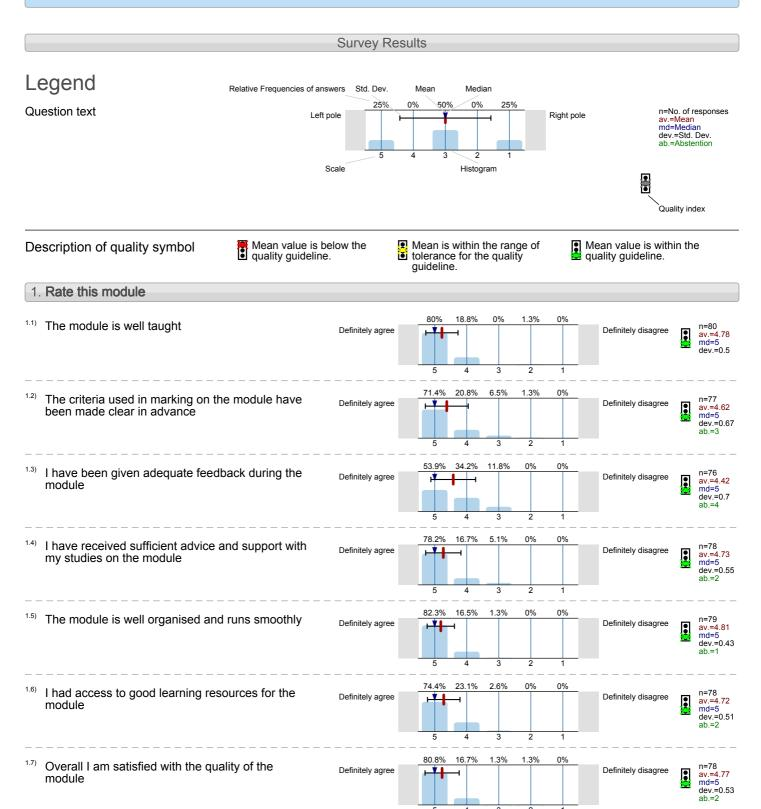
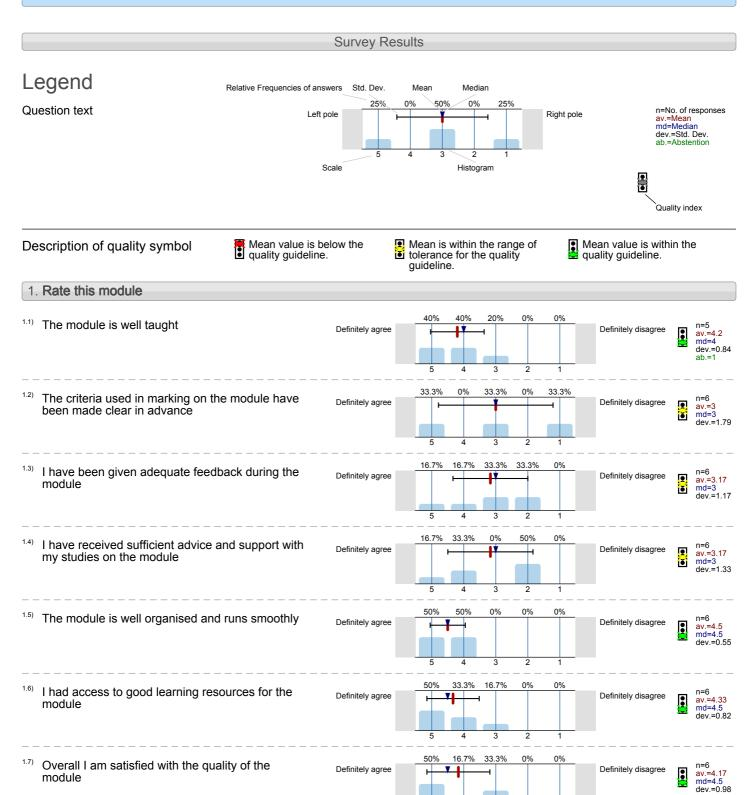
Corporate Finance 2 (ECN372) No. of responses = 80 (86.96%)





Experimental Economics (ECN367) No. of responses = 6 (50%)





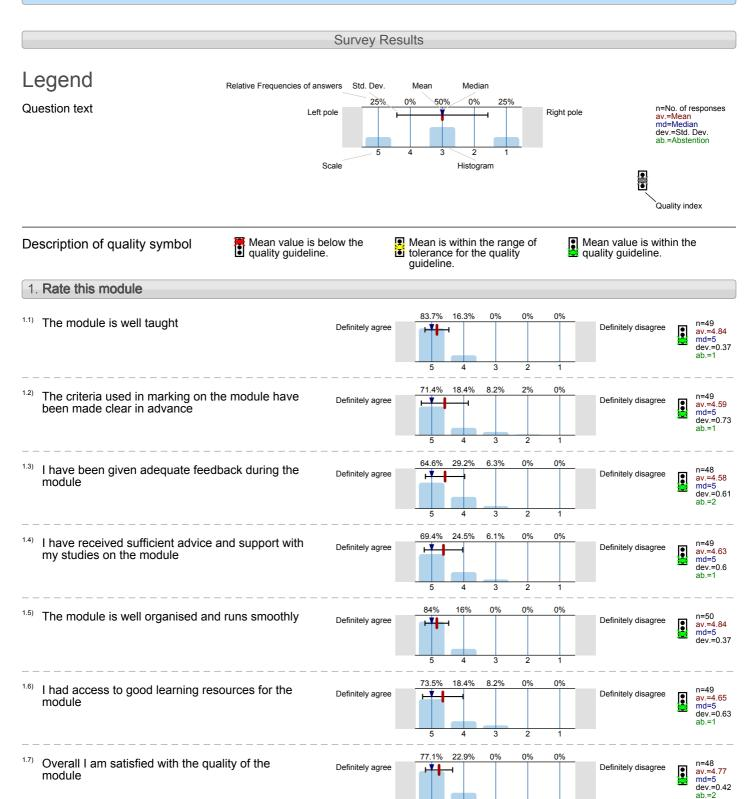
Economics and Finance Futures and Options (ECN358) No. of responses = 44 (64.71%)



Survey Results Legend Relative Frequencies of answers Median Mean 0% 0% n=No. of responses av.=Mean md=Median dev.=Std. Dev. ab.=Abstention Question text Right pole Left pole Scale Histogram Quality index Mean value is below the quality guideline. Mean is within the range of Mean value is within the Description of quality symbol tolerance for the quality quality guideline. guideline. 1. Rate this module 0% 61 4% 34 1% 0% 1.1) The module is well taught Definitely agree Definitely disagree av.=4.57 md=5 dev.=0.59 33.3% 50% 11.9% 0% n=42 av.=4.29 md=4.5 dev.=0.86 ab.=2 The criteria used in marking on the module have Definitely agree Definitely disagree been made clear in advance 32.6% 18.6% n=43 av.=4.23 md=4 dev.=0.84 ab.=1 I have been given adequate feedback during the Definitely agree Definitely disagree module 2.3% 39.5% 11.6% 0% 46.5% n=43 av.=4.3 md=4 dev.=0.77 I have received sufficient advice and support with Definitely agree Definitely disagree my studies on the module 65.1% 30.2% 2.3% 2.3% 0% n=43 av.=4.58 md=5 dev.=0.66 The module is well organised and runs smoothly Definitely agree Definitely disagree ab.=1 52.3% 31.8% 11.4% 4.5% 0% 1.6) I had access to good learning resources for the Definitely agree Definitely disagree av.=4.32 md=5 dev.=0.86 module 28.6% 54.8% 9.5% 0% n=42 av.=4.31 md=5 dev.=0.92 ab.=2 Overall I am satisfied with the quality of the Definitely agree Definitely disagree H : module

Economics and Finance Labour Economics (ECN356) No. of responses = 50 (84.75%)





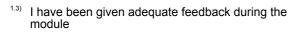
Economics and Finance Public Economics (ECN352) No. of responses = 20 (76.92%)



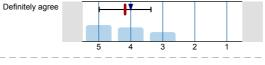
Legend Relative Frequencies of answers Median Mean 0% 0% n=No. of responses av.=Mean md=Median dev.=Std. Dev. ab.=Abstention Question text Right pole Left pole Scale Histogram Quality index Mean value is below the quality guideline. Mean is within the range of Mean value is within the Description of quality symbol tolerance for the quality quality guideline. guideline. 1. Rate this module 40% 0% 20% 0% 1.1) The module is well taught n=20 Definitely agree Definitely disagree av.=4.2 md=4 dev.=0.77 38.9% 22.2% 38.9% 0% 0% n=18 av.=4.17 md=4 dev.=0.79 The criteria used in marking on the module have

Definitely agree

Survey Results



been made clear in advance



35.3%

23.5%

0%

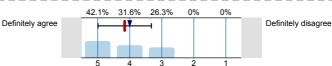


ab.=2

Definitely disagree

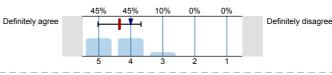
Definitely disagree

I have received sufficient advice and support with my studies on the module





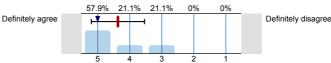
The module is well organised and runs smoothly





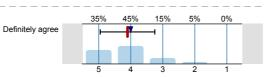
dev.=0.83

1.6) I had access to good learning resources for the module





Overall I am satisfied with the quality of the module



Definitely disagree

n=20 av.=4.1 md=4 dev.=0.85

Environmental Economics (ECN351) No. of responses = 27 (84.38%)



Survey Results Legend Relative Frequencies of answers Median Mean 0% 0% n=No. of responses av.=Mean md=Median dev.=Std. Dev. ab.=Abstention Question text Right pole Left pole Scale Histogram Quality index Mean value is below the quality guideline. Mean is within the range of Mean value is within the Description of quality symbol tolerance for the quality quality guideline. guideline. 1. Rate this module 0% 0% 0% 51.9% 48 1% 1.1) The module is well taught n=27 Definitely agree Definitely disagree av.=4.52 md=5 dev.=0.51 38.5% 19.2% 3.8% 0% 38.5% n=26 av.=4.12 md=4 dev.=0.86 The criteria used in marking on the module have Definitely agree Definitely disagree been made clear in advance 51.9% 0% I have been given adequate feedback during the n=27 av.=4.11 md=4 dev.=0.89 Definitely agree Definitely disagree module 46.2% 11.5% 0% 3.8% 38.5% n=26 av.=4.15 md=4 dev.=0.92 I have received sufficient advice and support with Definitely agree Definitely disagree my studies on the module 44.4% 7.4% 7.4% n=27 av.=4.19 md=4 dev.=0.88 The module is well organised and runs smoothly Definitely agree Definitely disagree 37% 37% 14.8% 11.1% 0% 1.6) I had access to good learning resources for the n=27 Definitely agree Definitely disagree av.=4 md=4 dev.=1 module 48.1% 48.1% 0% n=27 av.=4.41 md=4 dev.=0.69 Overall I am satisfied with the quality of the Definitely agree Definitely disagree module

Economics and Finance Business Cycles (ECN346) No. of responses = 11 (78.57%)

module



Definitely disagree

Survey Results Legend Relative Frequencies of answers Median Mean 0% 0% n=No. of responses av.=Mean md=Median dev.=Std. Dev. ab.=Abstention Question text Right pole Left pole Scale Histogram Quality index Mean value is below the quality guideline. Mean is within the range of Mean value is within the Description of quality symbol tolerance for the quality quality guideline. guideline. 1. Rate this module 63.6% 36 4% 0% 0% 0% 1.1) The module is well taught Definitely agree * Definitely disagree av.=4.64 md=5 dev.=0.5 45.5% 9.1% 0% 0% n=11 av.=4.36 md=4 dev.=0.67 The criteria used in marking on the module have Definitely agree Definitely disagree been made clear in advance 45.5% 9.1% 0% I have been given adequate feedback during the n=11 av.=4.36 md=4 dev.=0.67 Definitely agree Ţ Definitely disagree module 45.5% 0% 9.1% 0% 45.5% n=11 av.=4.36 md=4 I have received sufficient advice and support with Definitely agree Definitely disagree my studies on the module dev = 0.673 63.6% 36.4% 0% 0% 0% n=11 av.=4.64 md=5 dev.=0.5 The module is well organised and runs smoothly Definitely agree Definitely disagree 1 72.7% 18.2% 9 1% 0% 0% 1.6) I had access to good learning resources for the n=11 Definitely agree Definitely disagree av.=4.64 md=5 dev.=0.67 module 36.4% 9.1% 54.5% 0% n=11 av.=4.45 md=5 dev.=0.69 Overall I am satisfied with the quality of the

Definitely agree

Economics of Technology and Innovation (ECN344) No. of responses = 39 (78%)



Survey Results Legend Relative Frequencies of answers Median Mean 0% 0% n=No. of responses av.=Mean md=Median dev.=Std. Dev. ab.=Abstention Question text Right pole Left pole Scale Histogram Quality index Mean value is below the Mean is within the range of Mean value is within the Description of quality symbol Mean value is ac quality guideline. tolerance for the quality quality guideline. guideline. 1. Rate this module 89.7% 0% 0% 2 6% 1.1) The module is well taught n=39 Definitely agree Definitely disagree av.=4.82 md=5 dev.=0.68 86.8% 10.5% 0% 0% n=38 av.=4.84 md=5 dev.=0.44 ab.=1 The criteria used in marking on the module have Definitely agree Definitely disagree been made clear in advance 78.9% 18.4% 2.6% 0% n=38 av.=4.76 md=5 dev.=0.49 ab.=1 I have been given adequate feedback during the Definitely agree Definitely disagree module 86.8% 5.3% 7.9% 0% 0% n=38 av.=4.79 md=5 I have received sufficient advice and support with Definitely agree Definitely disagree my studies on the module dev = 0.5886.8% 10.5% 2.6% 0% 0% n=38 av.=4.84 md=5 dev.=0.44 The module is well organised and runs smoothly Definitely agree Definitely disagree ab.=1 81 1% 16.2% 2 7% 0% 0% 1.6) I had access to good learning resources for the n=37 Definitely agree Definitely disagree av.=4.78 md=5 dev.=0.48 ab.=2 module 84.2% 13.2% 2.6% n=38 av.=4.76 md=5 Overall I am satisfied with the quality of the Definitely agree Definitely disagree : module dev.=0.71 ab.=1

Industrial Economics (ECN331) No. of responses = 60 (68.18%)



