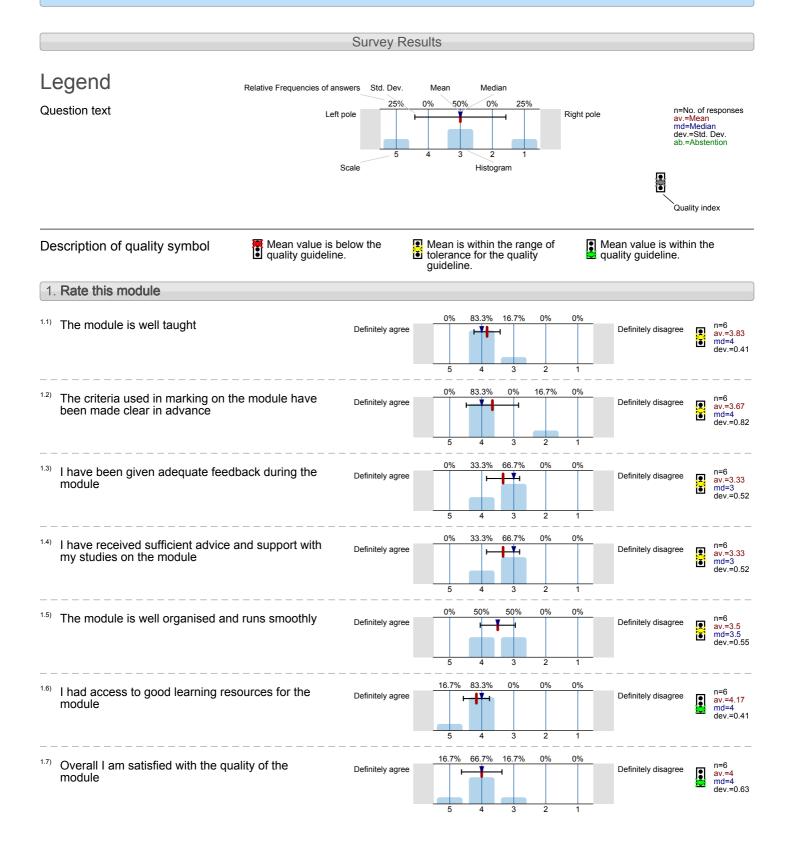
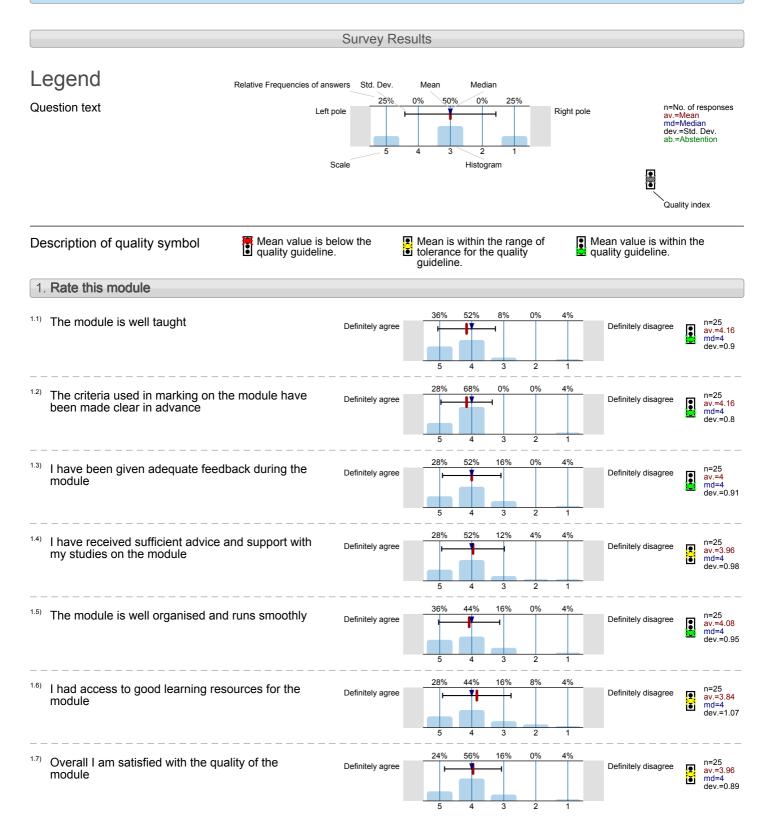
Next Generation Mobile (ECS721D) No. of responses = 6 (75%)





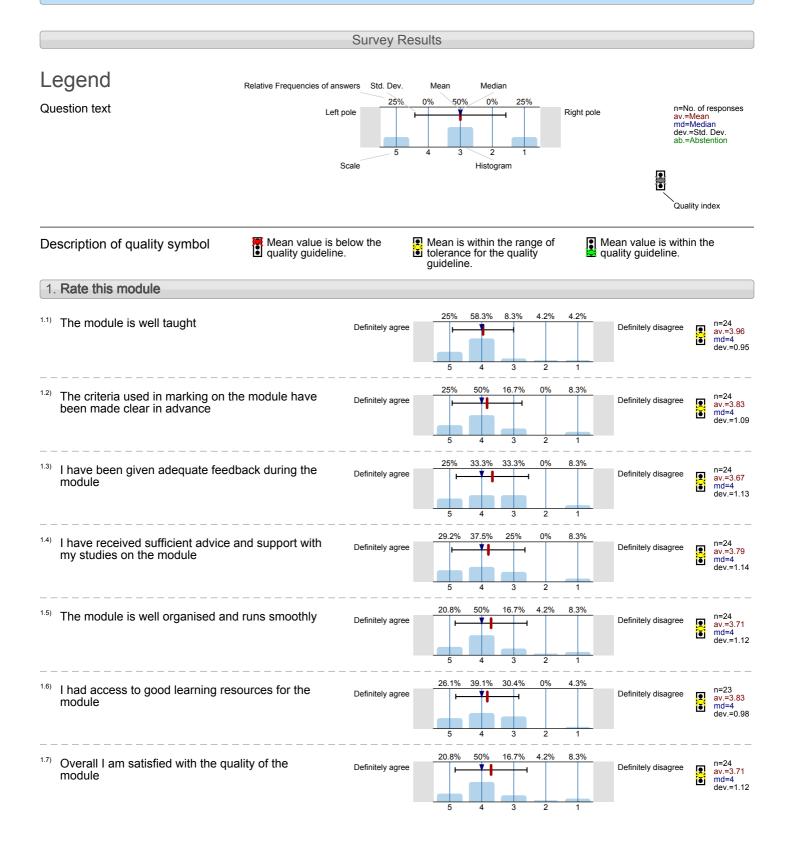
Electronic Engineering and Computer Science Network Modeling and Performance (ECS724P) No. of responses = 25 (78.13%)





Next Generation Mobile (ECS721P) No. of responses = 24 (77.42%)

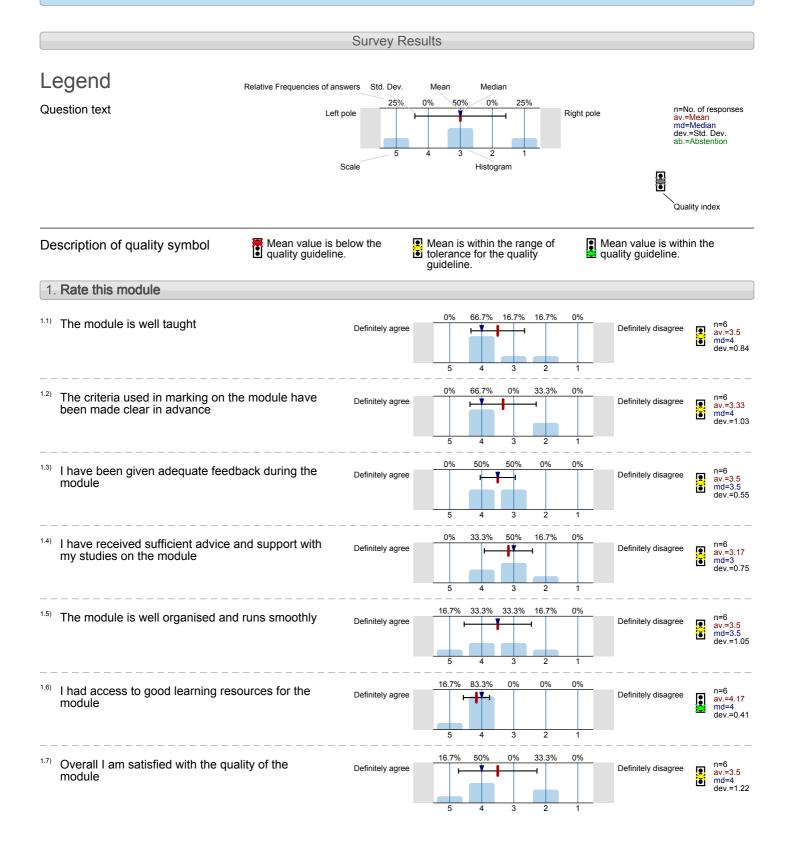




Electronic Engineering and Computer Science Sensors and Internet of Things (ECS722D)

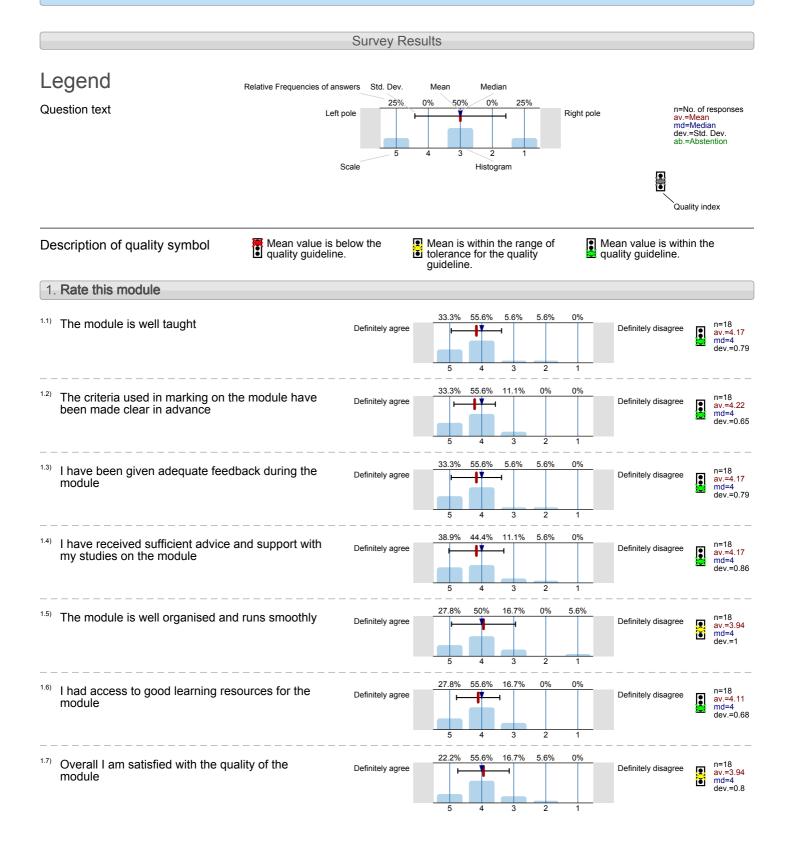
Sensors and Internet of Things (ECS722D) No. of responses = 6 (75%)





Sensors and Internet of Things (ECS722P) No. of responses = 18 (90%)





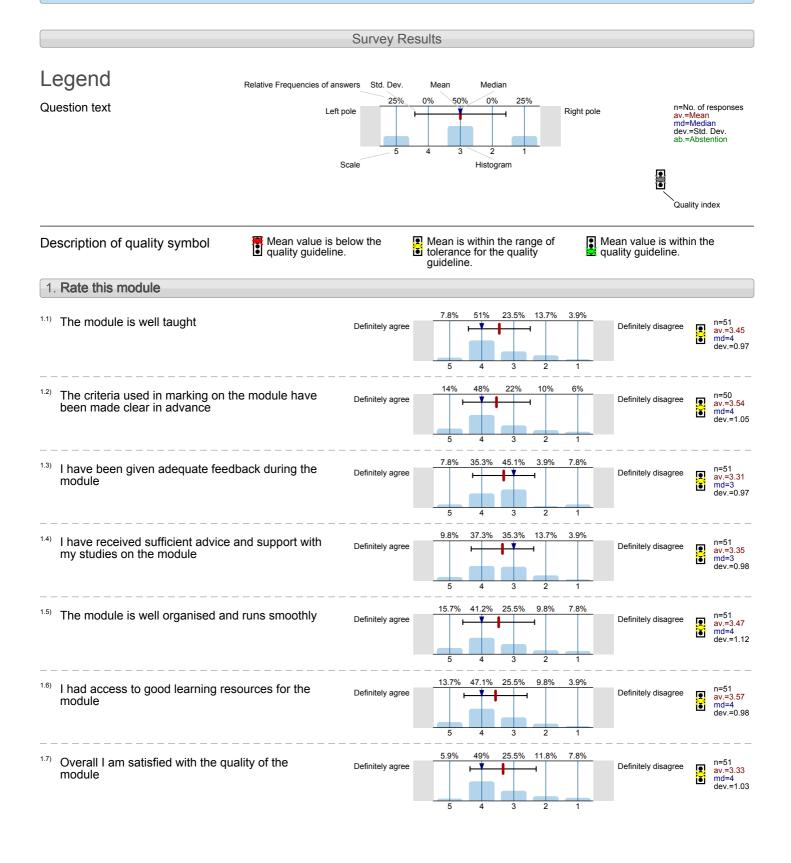
Antennas for Mobile Applications (ECS723P) No. of responses = 19 (82.61%)



Survey Results Legend Relative Frequencies of answers Median Mean 0% 0% n=No. of responses av.=Mean md=Median dev.=Std. Dev. ab.=Abstention Question text Right pole Left pole Scale Histogram Quality index Mean value is below the quality guideline. Mean is within the range of Mean value is within the Description of quality symbol tolerance for the quality quality guideline. guideline. 1. Rate this module 0% 47 4% 0% 5.3% 1.1) The module is well taught Definitely agree Definitely disagree av.=4.32 md=4 dev.=0.95 5.3% 52.6% 5.3% 36.8% n=19 av.=4.16 md=4 dev.=0.96 The criteria used in marking on the module have Definitely agree Definitely disagree been made clear in advance 47 4% 5.3% I have been given adequate feedback during the n=19 av.=4.21 md=4 dev.=0.98 Definitely agree Definitely disagree module 47.4% 5.3% 0% 5.3% 42.1% I have received sufficient advice and support with n=19 av.=4.21 md=4 Definitely agree Definitely disagree my studies on the module dev =0.98 36.8% 47.4% 5.3% 5.3% 5.3% n=19 av.=4.05 md=4 dev.=1.08 The module is well organised and runs smoothly Definitely agree Definitely disagree 31.6% 57.9% 5.3% 0% 5.3% I had access to good learning resources for the n=19 Definitely agree Definitely disagree av.=4.11 md=4 dev.=0.94 module 47.4% 10.5% n=19 av.=4.11 md=4 dev.=0.99 Overall I am satisfied with the quality of the Definitely agree Definitely disagree module

Mobile Services (ECS725P) No. of responses = 51 (77.27%)





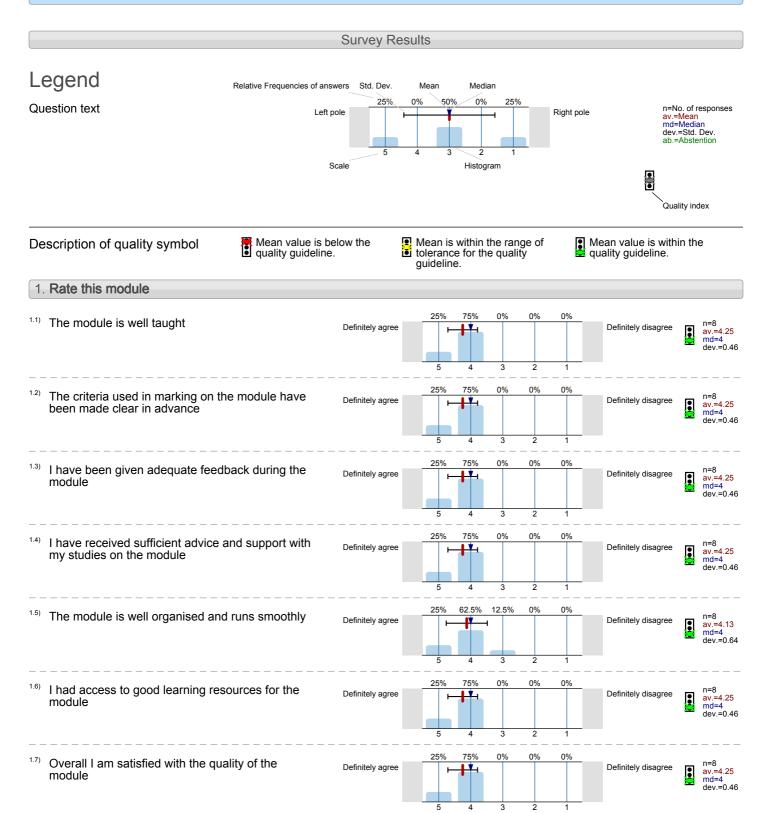
Security and Authentication (ECS726P) No. of responses = 36 (81.82%)



Survey Results Legend Relative Frequencies of answers Median Mean 0% 0% n=No. of responses av.=Mean md=Median dev.=Std. Dev. ab.=Abstention Question text Right pole Left pole Scale Histogram Quality index Mean value is below the Mean is within the range of Mean value is within the Description of quality symbol Mean value is be quality guideline. tolerance for the quality quality guideline. guideline. 1. Rate this module 16.7% 30.6% 44 4% 5.6% 2.8% 1.1) The module is well taught Definitely agree Definitely disagree av.=3.94 md=4 dev.=0.98 2.8% 52.8% 2.8% 36.1% n=36 av.=4.14 md=4 dev.=0.93 The criteria used in marking on the module have Definitely agree Definitely disagree been made clear in advance 50% 22.2% I have been given adequate feedback during the n=36 av.=3.86 md=4 dev.=0.9 Definitely agree Definitely disagree module 2.8% 55.6% 8.3% 2.8% 30.6% n=36 av.=4.08 md=4 I have received sufficient advice and support with Definitely agree Definitely disagree my studies on the module dev = 0.8730.6% 52.8% 8.3% 5.6% 2.8% n=36 av.=4.03 md=4 dev.=0.94 The module is well organised and runs smoothly Definitely agree Definitely disagree 25% 63.9% 8.3% 0% 2.8% I had access to good learning resources for the n=36 Definitely agree Definitely disagree av.=4.08 md=4 dev.=0.77 module 19.4% n=36 av.=3.92 md=4 dev.=0.91 Overall I am satisfied with the quality of the Definitely agree Definitely disagree • module ě


Security and Authentication (ECS726U) No. of responses = 8 (88.89%)





Real-Time and Critical Systems (ECS727P) No. of responses = 20 (76.92%)





Business Technology Strategy (ECS728P) No. of responses = 40 (76.92%)

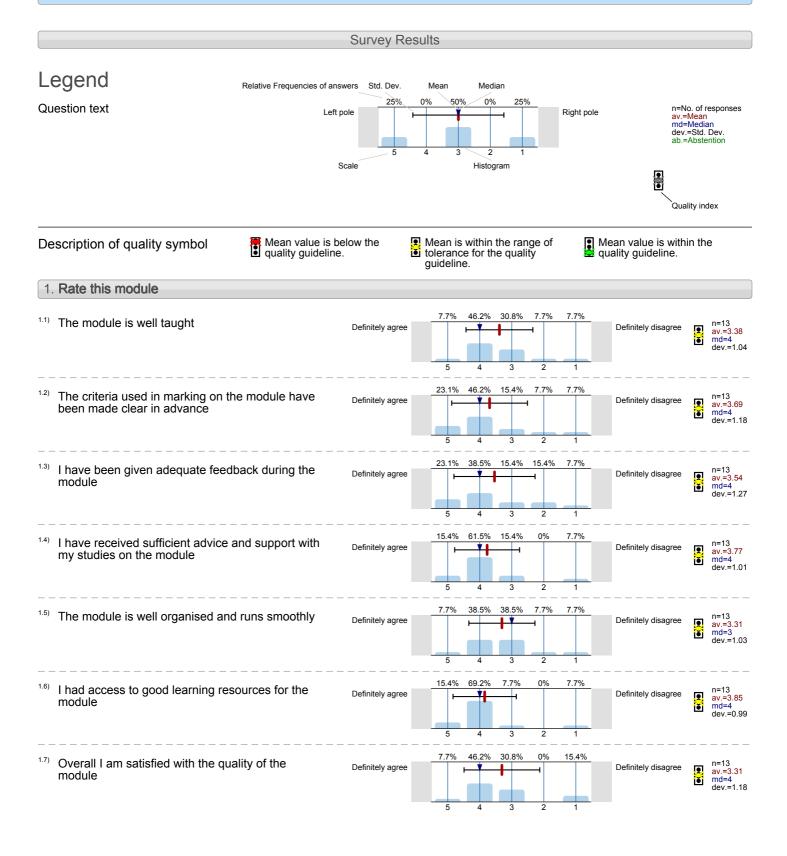


Survey Results Legend Relative Frequencies of answers Median Mean 0% 0% n=No. of responses av.=Mean md=Median dev.=Std. Dev. ab.=Abstention Question text Right pole Left pole Scale Histogram Quality index Mean value is below the quality guideline. Mean is within the range of Mean value is within the Description of quality symbol tolerance for the quality quality guideline. guideline. 1. Rate this module 52.5% 0% 0% 0% 1.1) The module is well taught Definitely agree Definitely disagree av.=4.48 md=4 dev.=0.51 53.8% 0% 0% n=39 av.=4.31 md=4 dev.=0.61 The criteria used in marking on the module have Definitely agree Definitely disagree been made clear in advance 48.7% 10.3% I have been given adequate feedback during the n=39 av.=4.31 md=4 dev.=0.66 Definitely agree 17 Definitely disagree module 53.8% 5.1% 0% 0% n=39 av.=4.36 md=4 I have received sufficient advice and support with Definitely agree Definitely disagree my studies on the module dev = 0.5851.3% 2.6% 0% 0% n=39 av.=4.44 md=4 dev.=0.55 The module is well organised and runs smoothly Definitely agree Definitely disagree 35.9% 56.4% 7 7% 0% 0% I had access to good learning resources for the n=39 Definitely agree Definitely disagree av.=4.28 md=4 dev.=0.6 module 51.3% n=39 av.=4.26 md=4 dev.=0.72 Overall I am satisfied with the quality of the Definitely agree Definitely disagree module

Music and Speech Processing (ECS729P) No. of responses = 13 (86.67%)







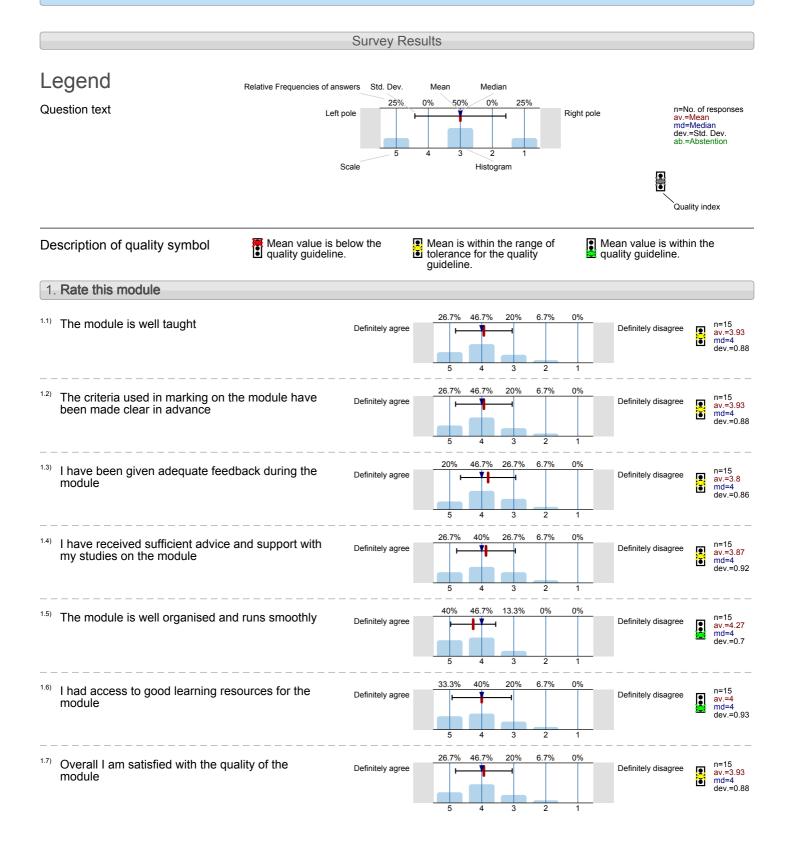
Digital Audio Effects (ECS730P) No. of responses = 17 (80.95%)



Survey Results Legend Relative Frequencies of answers Median Mean 0% 0% n=No. of responses av.=Mean md=Median dev.=Std. Dev. ab.=Abstention Question text Right pole Left pole Scale Histogram Quality index Mean value is below the quality guideline. Mean is within the range of Mean value is within the Description of quality symbol tolerance for the quality quality guideline. guideline. 1. Rate this module 70.6% 29 4% 0% 0% 0% 1.1) The module is well taught Definitely agree Definitely disagree av.=4.71 md=5 dev.=0.47 41.2% 58.8% 0% 0% n=17 av.=4.59 md=5 dev.=0.51 The criteria used in marking on the module have Definitely agree Definitely disagree been made clear in advance 70.6% 29.4% 0% 0% I have been given adequate feedback during the n=17 av.=4.71 md=5 dev.=0.47 Definitely agree H Definitely disagree module 0% 64.7% 35.3% 0% 0% I have received sufficient advice and support with n=17 av.=4.65 md=5 Definitely agree Definitely disagree 1 my studies on the module dev = 0.4929.4% 0% 5.9% 0% n=17 av.=4.53 md=5 dev.=0.8 The module is well organised and runs smoothly Definitely agree Definitely disagree 64.7% 35.3% 0% 0% 0% I had access to good learning resources for the n=17 Definitely agree Definitely disagree av.=4.65 md=5 dev.=0.49 * module 29.4% 64.7% n=17 av.=4.59 md=5 dev.=0.62 Overall I am satisfied with the quality of the Definitely agree Ŧ Definitely disagree module

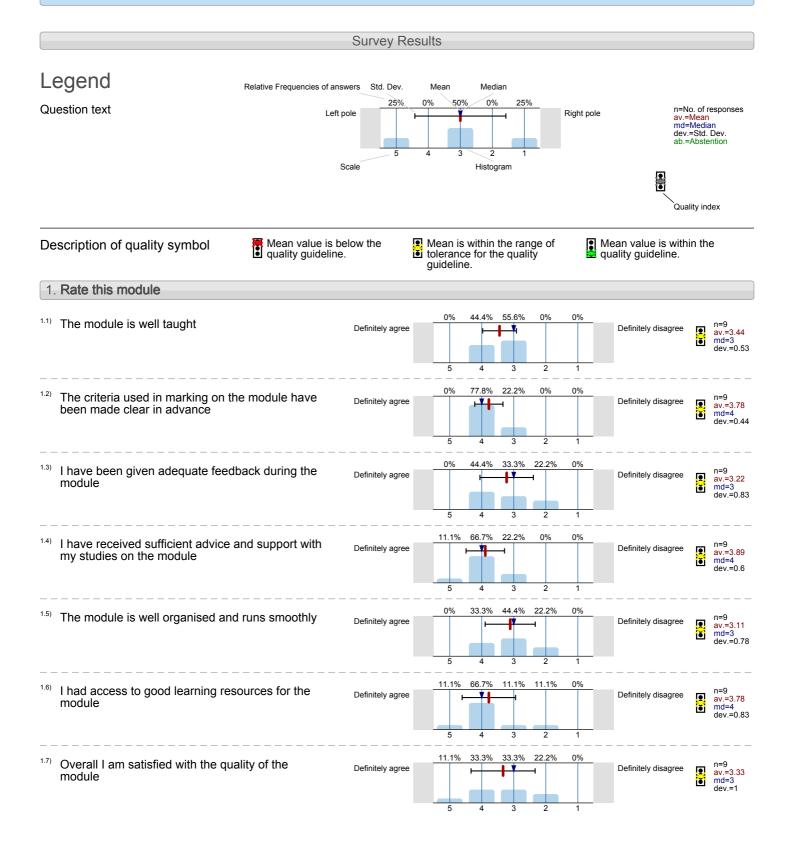
Music Analysis and Synthesis (ECS731P) No. of responses = 15 (83.33%)





Real-Time DSP (ECS732P) No. of responses = 9 (81.82%)

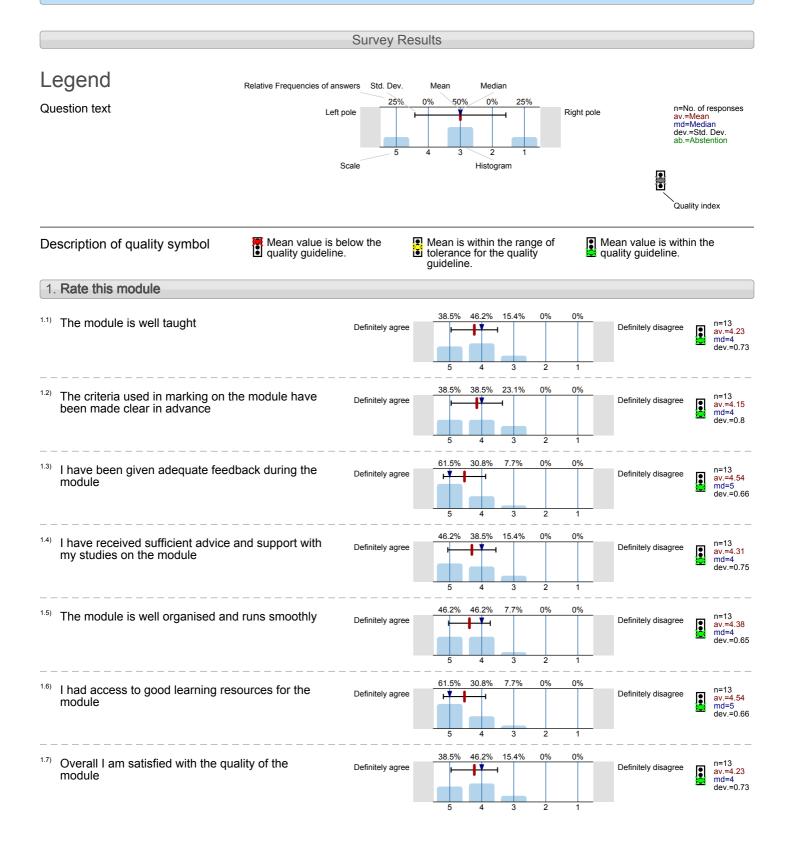




Electronic Engineering and Computer Science Interactive System Design (ECS733P)

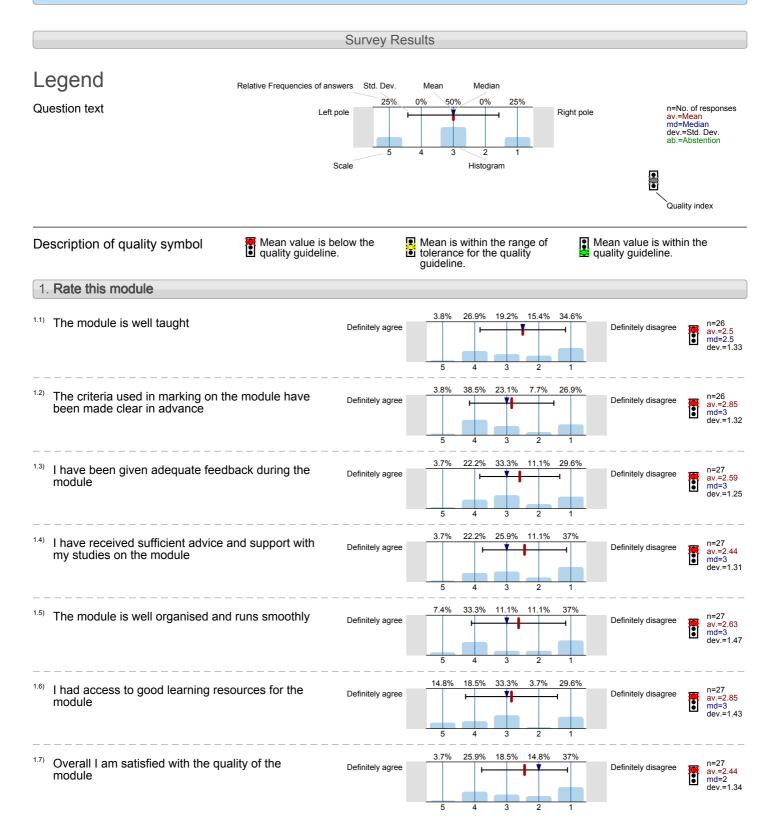
Interactive System Design (ECS733P) No. of responses = 13 (65%)





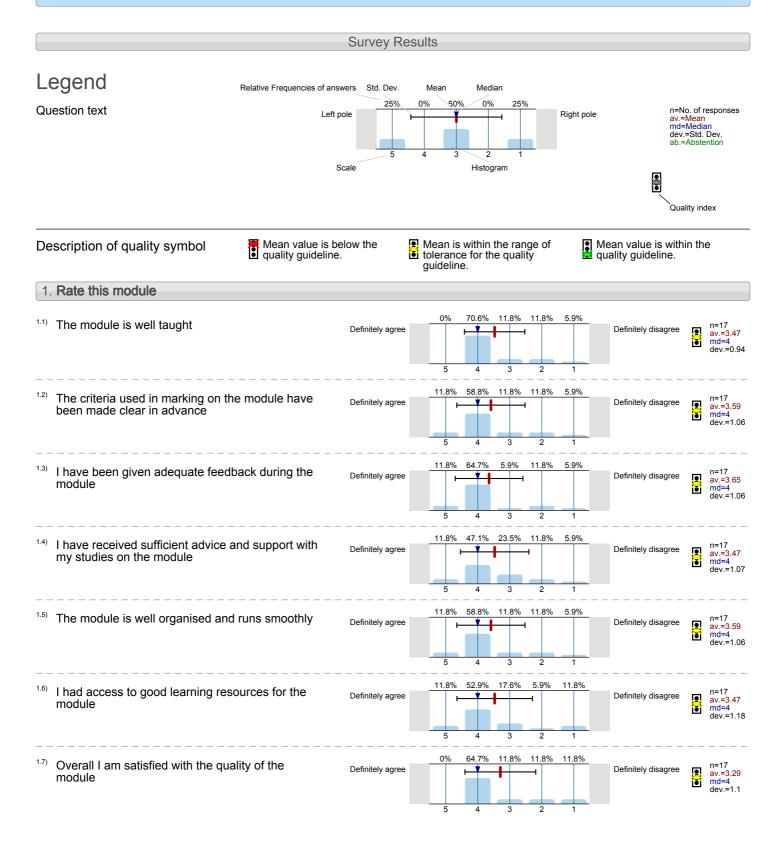
The Semantic Web (ECS735P) No. of responses = 27 (84.38%)





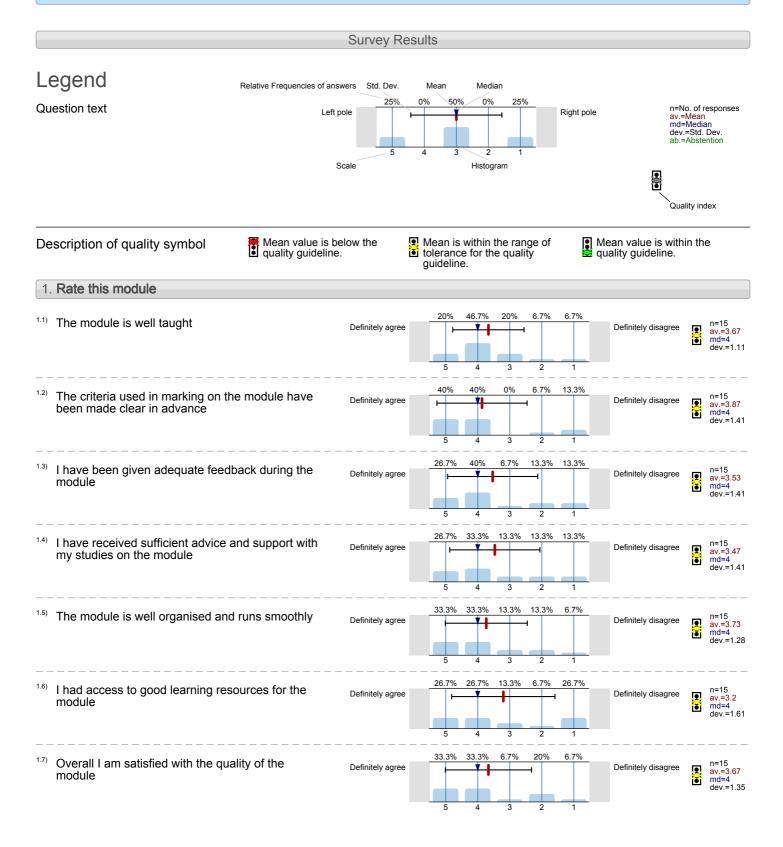
Software Analysis and Verification (ECS737P) No. of responses = 17 (89.47%)






Electronic Engineering and Computer Science Software Risk Assessment (ECS738P) No. of responses = 15 (62.5%)






Database Systems (ECS740P) No. of responses = 15 (88.24%)





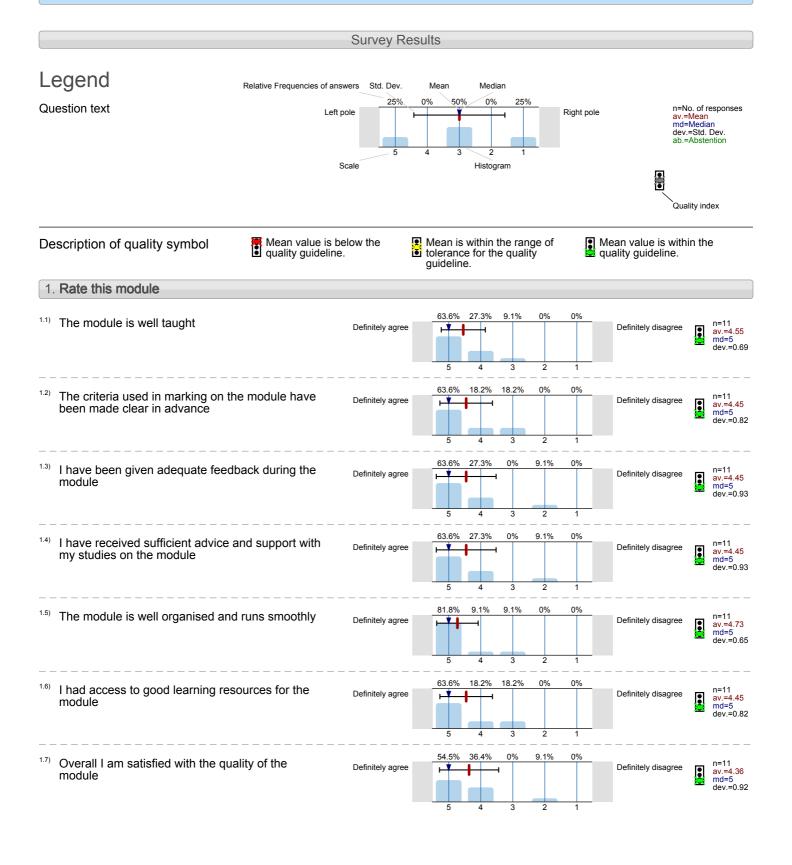
Electronic Engineering and Computer Science Graphical User Interfaces (ECS744P) No. of responses = 8 (100%)






Business Information Systems (ECS745P) No. of responses = 11 (100%)





Electronic Engineering and Computer Science Network Planning, Finance and Management (ECS746P) No. of responses = 9 (64.29%)





Electronic Engineering and Computer Science Digital Arts Documentary (ECS748P) No. of responses = 14 (70%)



Survey Results Legend Relative Frequencies of answers Median Mean 0% 0% n=No. of responses av.=Mean md=Median dev.=Std. Dev. ab.=Abstention Question text Right pole Left pole Scale Histogram Quality index Mean value is below the quality guideline. Mean is within the range of Mean value is within the Description of quality symbol tolerance for the quality quality guideline. guideline. 1. Rate this module 28.6% 42 9% 1.1) The module is well taught n=14 av.=3.57 md=4 dev.=0.94 Definitely agree Definitely disagree 35.7% 28.6% 28.6% n=14 av.=3.14 md=3 dev.=0.95 The criteria used in marking on the module have Definitely agree Definitely disagree been made clear in advance ĕ 50% 21.4% I have been given adequate feedback during the n=14 av.=4.07 md=4 dev.=0.73 Definitely agree Definitely disagree module 42.9% 14.3% 21.4% 0% 21.4% I have received sufficient advice and support with n=14 av.=3.64 md=4 dev.=1.08 Definitely agree Definitely disagree my studies on the module 28.6% n=14 av.=3.14 md=3 dev.=1.29 The module is well organised and runs smoothly Definitely agree Definitely disagree Õ 42.9% 35.7% 7.1% 0% I had access to good learning resources for the n=14 Definitely agree Definitely disagree av.=3.64 md=4 dev.=0.84 • module ĕ 35.7% 14.3% n=14 av.=3.29 md=3 dev.=1.14 Overall I am satisfied with the quality of the Definitely agree Definitely disagree ▣ module ě

Digital Audio Effects (ELE036) No. of responses = 7 (77.78%)



