Drama PGT Overall: Sem 1 & 2 2012/13

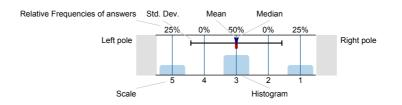
No. of responses = 42



Survey Results

Legend

Question text



n=No. of responses av.=Mean md=Median dev.=Std. Dev. ab.=Abstention



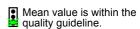
Description of quality symbol



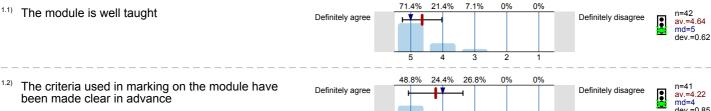
Mean value is below the quality guideline.



Mean is within the range of tolerance for the quality guideline.

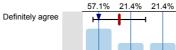


1. Rate this module



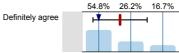


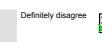
I have been given adequate feedback during the module





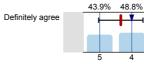
I have received sufficient advice and support with my studies on the module

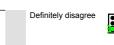




n=42 av.=4.33 md=5 dev = 0.85

The module is well organised and runs smoothly






n=41 av.=4.34 md=4 dev.=0.69

I had access to good learning resources for the module





4.9%

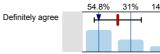
2.4%

2.4%

0%

av.=4.5 md=5 dev.=0.55

Overall I am satisfied with the quality of the module



Definitely disagree

n=42 av.=4.4 md=5 dev.=0.73