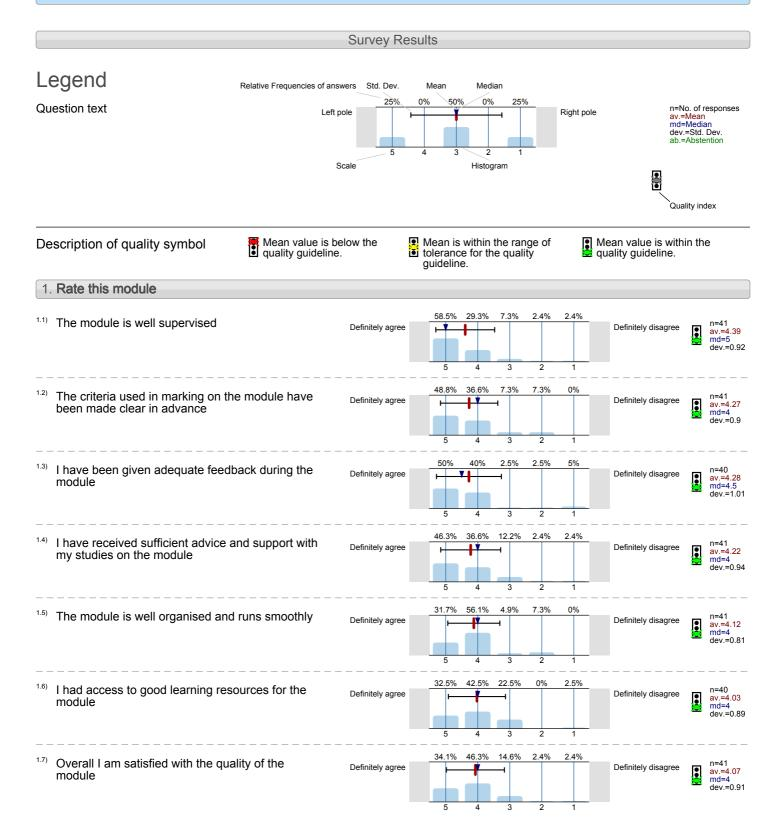
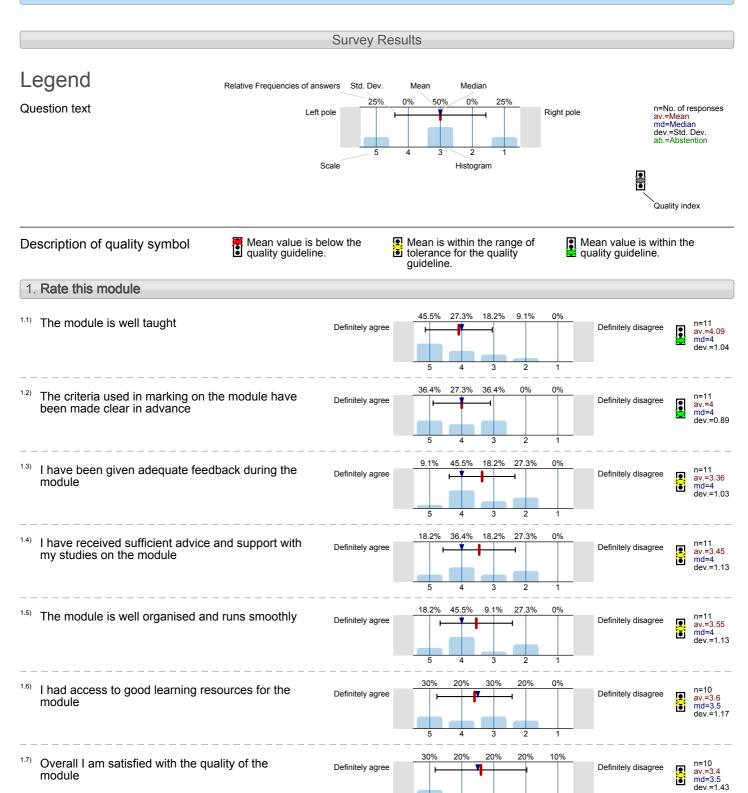
An Independent Geographical Study (GEG6000) No. of responses = 41 (44.09%)





School of Geography Readings in Geography (GEG6001) No. of responses = 11 (55%)





School of Geography Geographies of Home (GEG6102) No. of responses = 17 (53.13%)

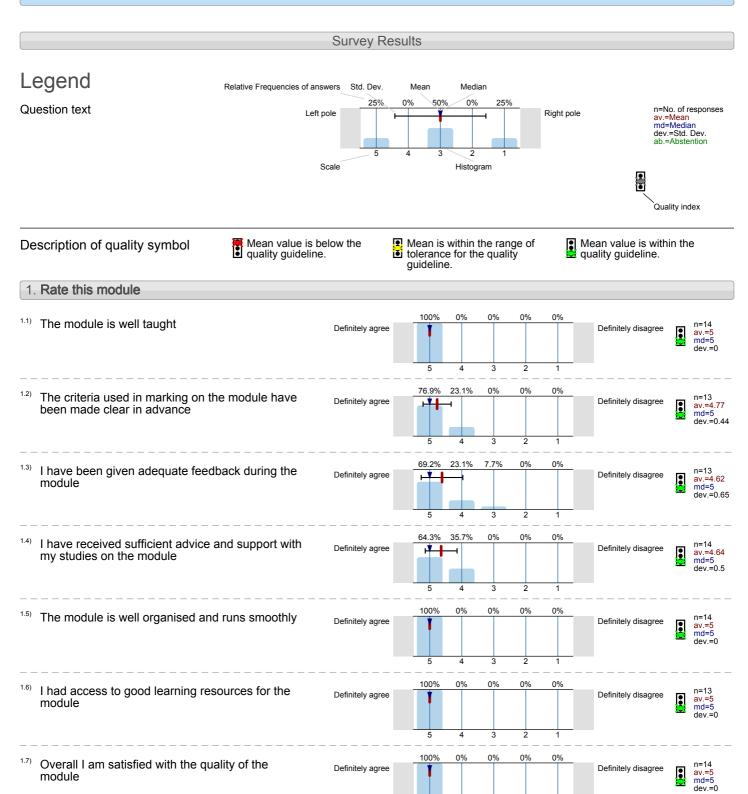
module



Survey Results Legend Relative Frequencies of answers Median Mean 0% 0% n=No. of responses av.=Mean md=Median dev.=Std. Dev. ab.=Abstention Question text Right pole Left pole Scale Histogram Quality index Mean value is below the quality guideline. Mean is within the range of Mean value is within the Description of quality symbol tolerance for the quality quality guideline. guideline. 1. Rate this module 81.3% 18.8% 0% 0% 0% 1.1) The module is well taught Definitely agree Definitely disagree av.=4.81 md=5 dev.=0.4 70.6% 23.5% 0% 0% n=17 av.=4.65 md=5 dev.=0.61 The criteria used in marking on the module have Definitely agree Definitely disagree been made clear in advance 35.3% 0% I have been given adequate feedback during the n=17 av.=4.53 md=5 dev.=0.62 Definitely agree H Definitely disagree module 62.5% 31.3% 0% 6.3% 0% I have received sufficient advice and support with n=16 av.=4.5 md=5 Definitely agree Definitely disagree my studies on the module dev = 0.822 68.8% 31.3% 0% 0% 0% n=16 av.=4.69 md=5 dev.=0.48 The module is well organised and runs smoothly Definitely agree Definitely disagree * 52.9% 29.4% 17.6% 0% 0% I had access to good learning resources for the n=17 Definitely agree Definitely disagree av.=4.35 md=5 dev.=0.79 module 37.5% 62.5% n=16 av.=4.63 md=5 dev.=0.5 Overall I am satisfied with the quality of the Definitely agree Definitely disagree

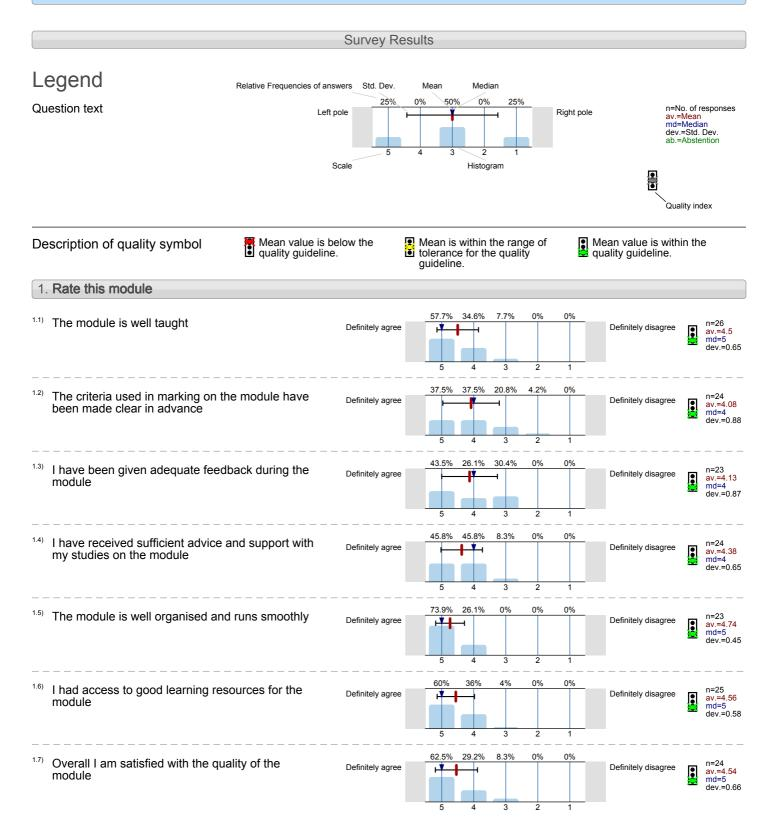
School of Geography Urban Futures (GEG6112) No. of responses = 14 (100%)





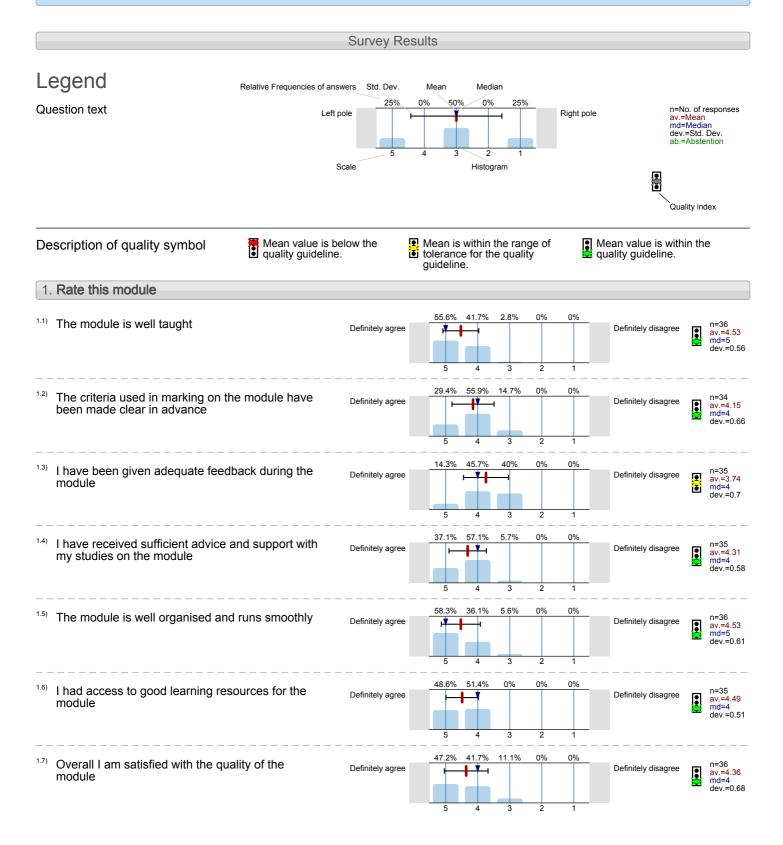
School of Geography Body Health and Society (GEG6118) No. of responses = 26 (70.27%)





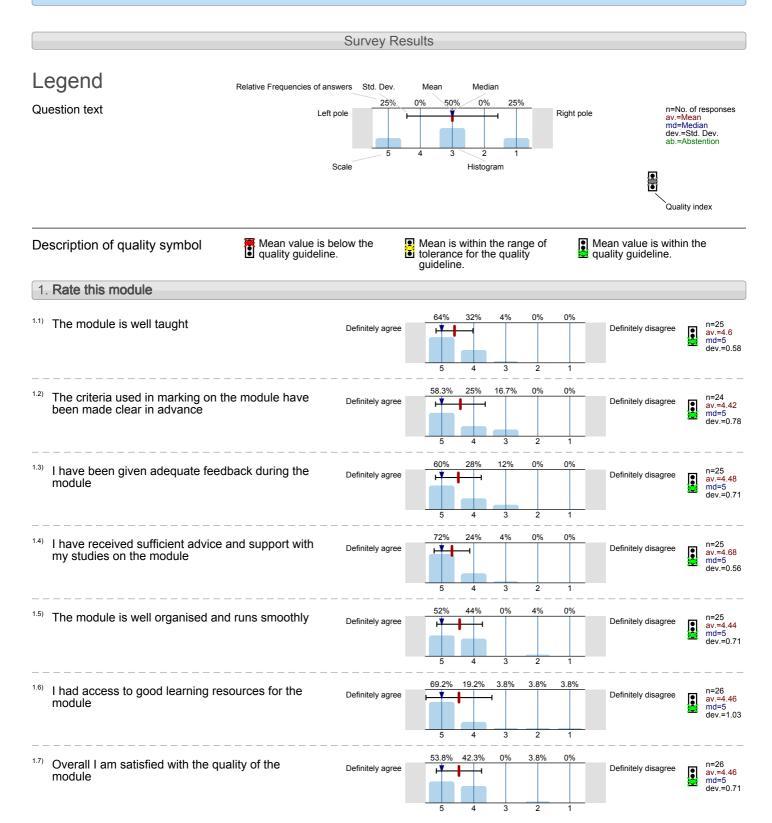
Globalisation and Regional Development (GEG6121) No. of responses = 36 (65.45%)





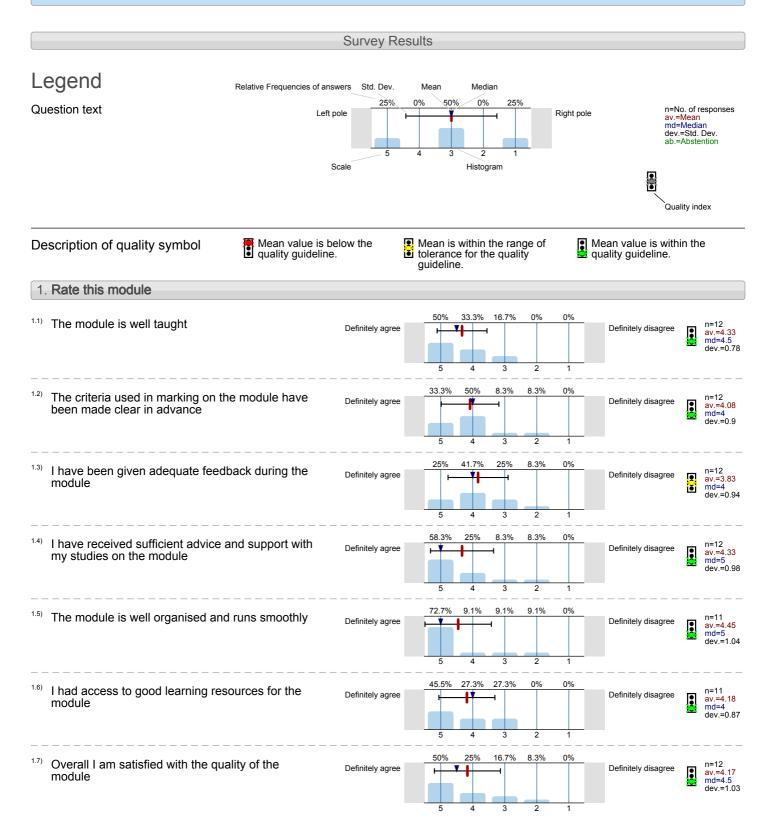
School of Geography South Asian Geographies (GEG6123) No. of responses = 26 (60.47%)





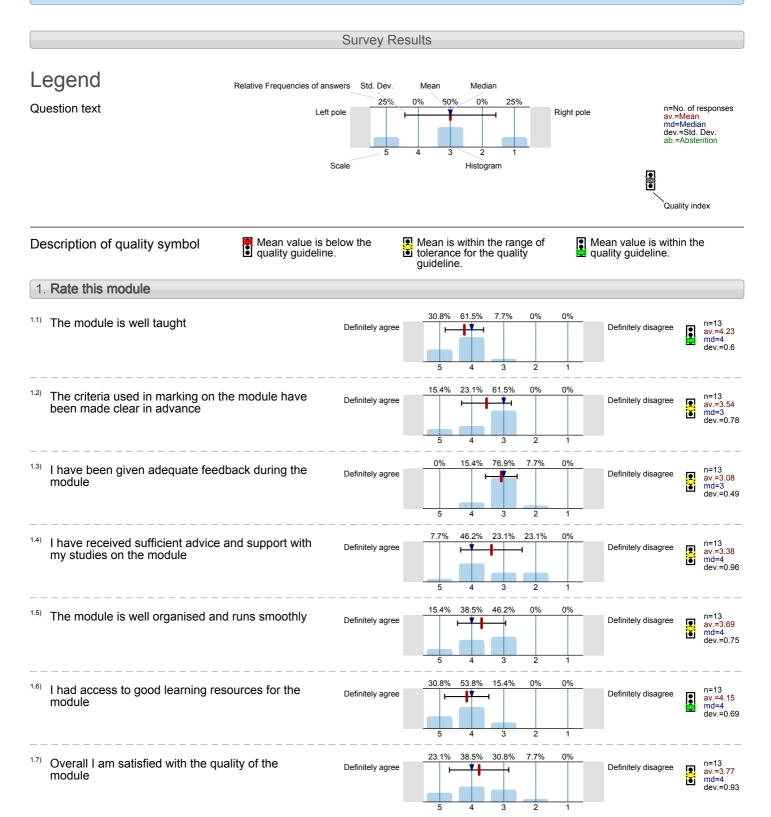
Geographies of Science (GEG6124) No. of responses = 12 (70.59%)





School of Geography Cold Environments (GEG6202) No. of responses = 13 (81.25%)





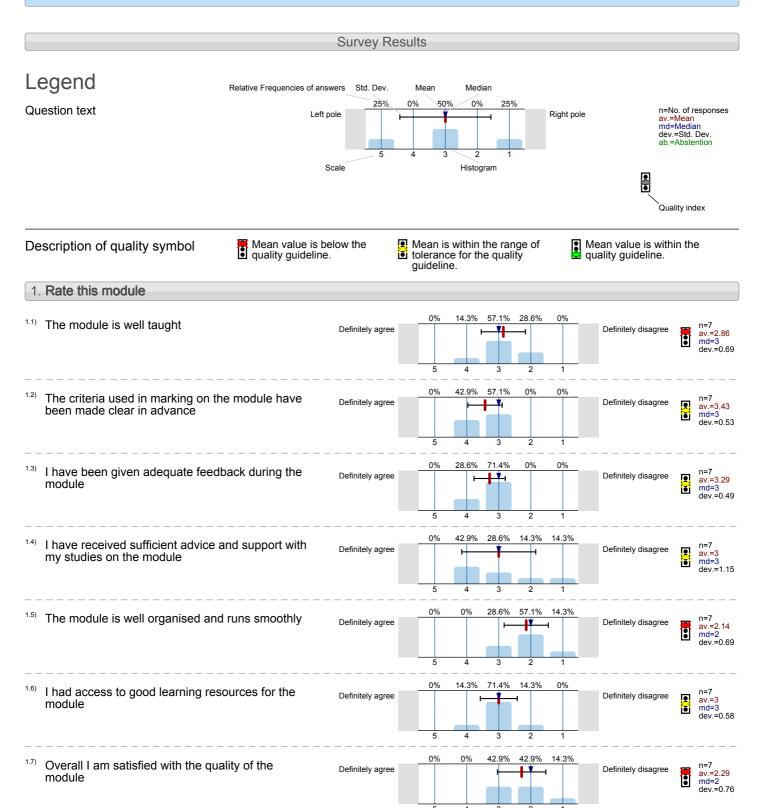
Progress in Environmental Science (GEG6210) No. of responses = 7 (100%)



Survey Results Legend Relative Frequencies of answers Median Mean 0% 0% n=No. of responses av.=Mean md=Median dev.=Std. Dev. ab.=Abstention Question text Right pole Left pole Scale Histogram Quality index Mean value is below the quality guideline. Mean is within the range of Mean value is within the Description of quality symbol tolerance for the quality quality guideline. guideline. 1. Rate this module 85.7% 0% 0% 1.1) The module is well taught n=7 av.=3.14 md=3 dev.=0.38 Definitely agree Definitely disagree 14.3% 57.1% 0% n=7 av.=2.29 md=2 dev.=0.95 The criteria used in marking on the module have Definitely agree Definitely disagree been made clear in advance 42.9% 28.6% I have been given adequate feedback during the n=7 av.=3.57 md=4 dev.=0.98 Definitely agree Definitely disagree module 28.6% 57.1% 0% 0% 14.3% I have received sufficient advice and support with n=7 av.=3.57 md=3 dev.=0.79 Definitely agree Definitely disagree my studies on the module 28.6% 28.6% n=7 av.=3.14 md=3 dev.=0.9 The module is well organised and runs smoothly Definitely agree Definitely disagree Õ 0% 28.6% 42.9% 28.6% 0% I had access to good learning resources for the Definitely agree Definitely disagree av.=3 md=3 dev.=0.82 • module ĕ 28.6% 57.1% n=7 av.=3.43 md=4 dev.=0.79 Overall I am satisfied with the quality of the Definitely agree Definitely disagree ▣ module ě

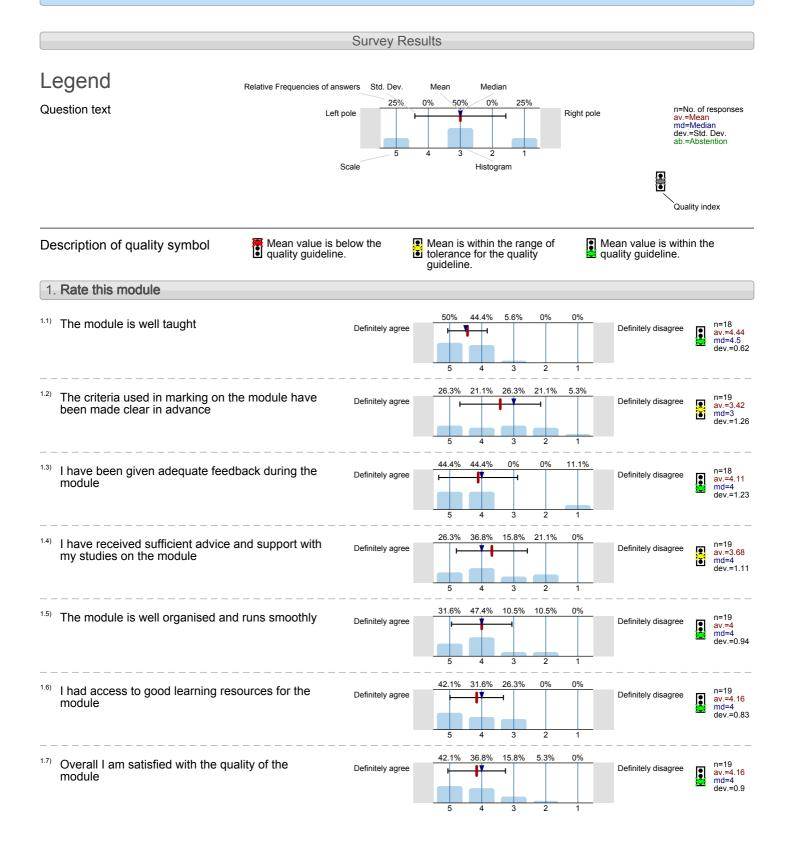
Progress in Physical Geography (GEG6211) No. of responses = 7 (53.85%)





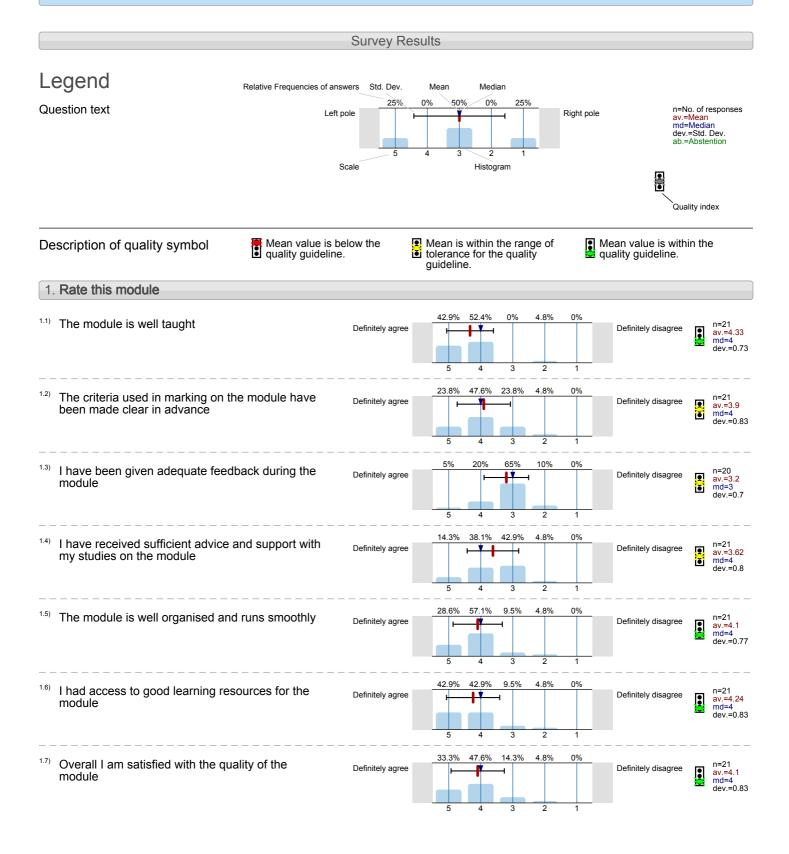
Science and Politics of Climate Change (GEG6214) No. of responses = 19 (48.72%)





Integrated Catchment Management (GEG6218) No. of responses = 21 (70%)





Environmental Management Applications (GEG6219) No. of responses = 22 (91.67%)



Survey Results Legend Relative Frequencies of answers Median Mean 0% 0% n=No. of responses av.=Mean md=Median dev.=Std. Dev. ab.=Abstention Question text Right pole Left pole Scale Histogram Quality index Mean value is below the Mean is within the range of Mean value is within the Description of quality symbol Mean value is be quality guideline. tolerance for the quality quality guideline. guideline. 1. Rate this module 59 1% 13.6% 0% 1.1) The module is well taught Definitely agree Definitely disagree av.=4 md=4 dev.=0.76 28.6% 38.1% 23.8% n=21 av.=3.33 md=3 dev.=0.97 The criteria used in marking on the module have Definitely agree Definitely disagree been made clear in advance 31.8% 36.4% I have been given adequate feedback during the n=22 av.=2.82 md=3 dev.=0.91 Definitely agree Definitely disagree module 0% 40.9% 50% 0% 9.1% I have received sufficient advice and support with n=22 av.=3.59 md=3.5 dev.=0.67 Definitely agree Definitely disagree my studies on the module 59.1% 13.6% 9.1% 18.2% n=22 av.=3.86 md=4 dev.=0.83 The module is well organised and runs smoothly Definitely agree Definitely disagree Õ 22.7% 45.5% 27.3% 4.5% 0% I had access to good learning resources for the n=22 Definitely agree Definitely disagree av.=3.86 md=4 dev.=0.83 module ĕ 22.7% 45.5% n=22 av.=3.95 md=4 dev.=0.84 Overall I am satisfied with the quality of the Definitely agree Definitely disagree ▣ module ě