SLLF PGT Overall: Sem 1 & 2 2012/13



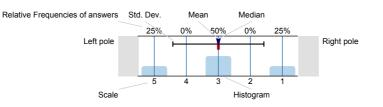
University of London

No. of responses = 88

Survey Results

Legend

Question text



n=No. of responses av.=Mean md=Median dev.=Std. Dev. ab.=Abstention



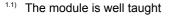
Description of quality symbol

Mean value is below the quality guideline.


Mean is within the range of tolerance for the quality guideline.

Mean value is within the quality guideline.

1. Rate this module



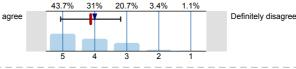






The criteria used in marking on the module have been made clear in advance







I have been given adequate feedback during the module

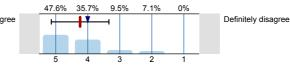




n=82 av.=4.24 md=4 dev.=0.82 Definitely disagree

I have received sufficient advice and support with my studies on the module



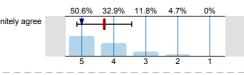


n=84 av.=4.24 md=4

dev = 0.9

The module is well organised and runs smoothly





n=85 av.=4.29 md=5 dev.=0.86

I had access to good learning resources for the module





n=86 Definitely disagree av.=4.42 md=5 dev.=0.68

Overall I am satisfied with the quality of the module





Definitely disagree

Definitely disagree

n=86 av.=4.47 md=5 dev.=0.71