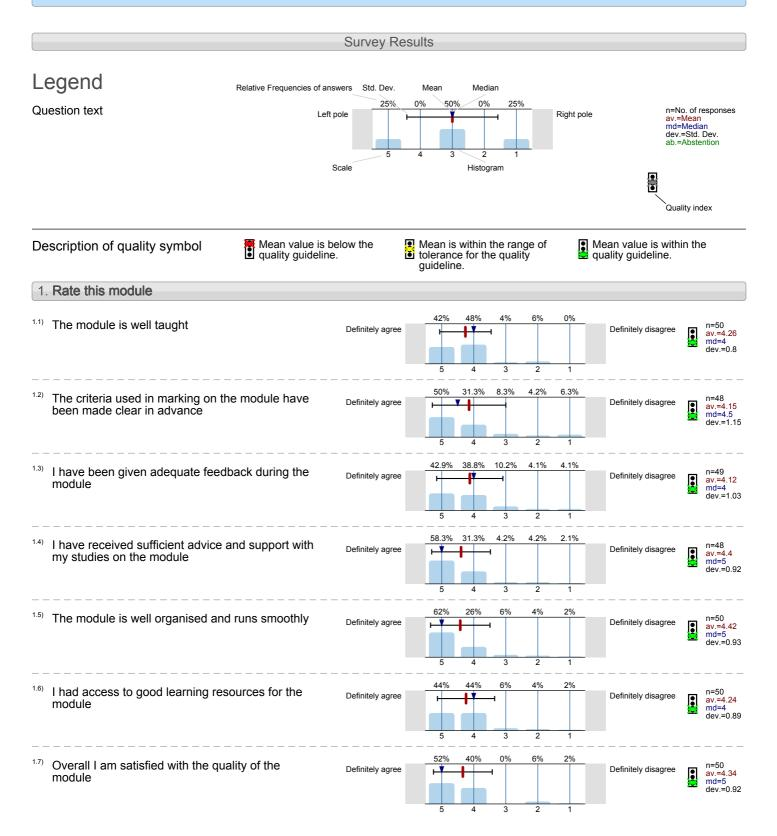
School of Business and Management Operations Management (BUS002) No. of responses = 50 (33.33%)





School of Business and Management Financial Institutions (BUS201) Seminar Leader: No. of responses = 62 (36.47%)



		Survey Re	esults						
Legend Question text	Relative Frequencies of answers Std. Dev. 25% Left pole 5 Scale		Mean Median 0% 50% 0% 25% 4 3 2 1 Histogram			Right pole	n=No. of responses av.=Mean md=Median dev.=Std. Dev. ab.=Abstention		
Description of quality symbol	Mean value is b quality guideline	elow the	Mean is toleranc guideline	e for the qu	ange of ality		Mean value is wi quality guideline.	thin th	
1. Rate this module									
^{1.1)} The module is well taught		Definitely agree	31%	46.6% 12.1	<u>% 10.3%</u> 2	0%	Definitely disagre	e 💽	n=58 av.=3.98 md=4 dev.=0.93
^{1.2)} The criteria used in marking on been made clear in advance	the module have	Definitely agree		39.3% 21.4 4 3	2	1.8%	Definitely disagre	e 📭	n=56 av.=3.89 md=4 dev.=0.98
 ^{1.3)} I have been given adequate fee module 	dback during the	Definitely agree		33.3% 28.1	<u>% 12.3%</u>	5.3%	Definitely disagre	e 📭	n=57 av.=3.53 md=4 dev.=1.12
^{1.4)} I have received sufficient advice my studies on the module	and support with	Definitely agree	24.6%	36.8% 22.84	× 14%	1.8%	Definitely disagre	e 💽	n=57 av.=3.68 md=4 dev.=1.05
^{1.5)} The module is well organised an	nd runs smoothly	Definitely agree	44.6%	37.5% 14.3°	2	0%	Definitely disagre	e	n=56 av.=4.23 md=4 dev.=0.83
 ^{1.6)} I had access to good learning remodule 	esources for the	Definitely agree	38.2%	49.1% 7.3%	<u>6 5.5%</u> 2	0%	Definitely disagre	e 💽	n=55 av.=4.2 md=4 dev.=0.8
^{1.7)} Overall I am satisfied with the q module	uality of the	Definitely agree		35.2% 20.4	2	0%	Definitely disagre	e 💽	n=54 av.=3.91 md=4 dev.=1

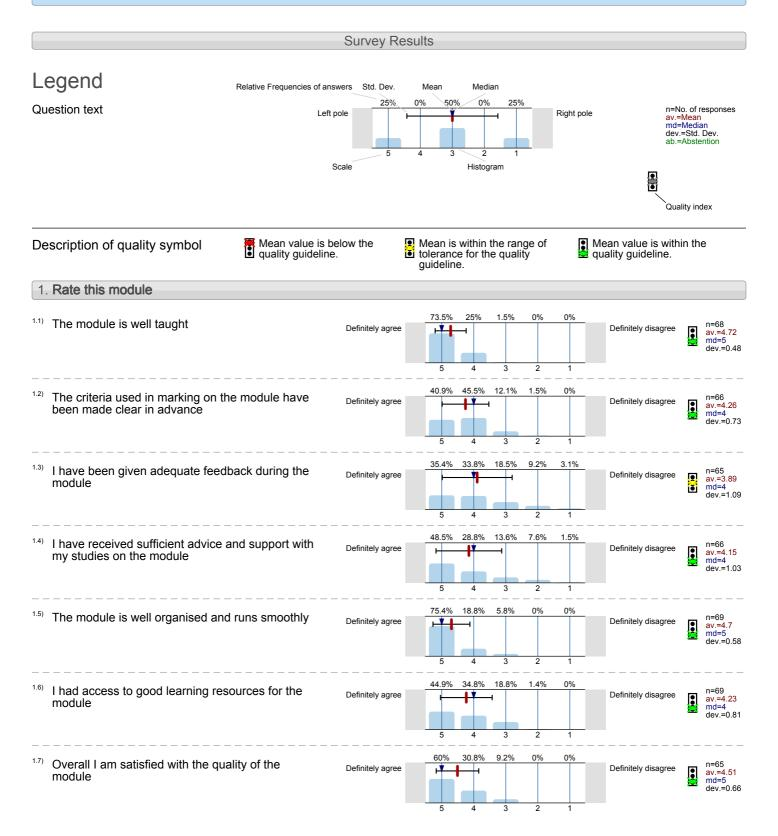
School of Business and Management Strategy (BUS204) Seminar Leader: No. of responses = 43 (21.39%)



	Sur	vey Results						
Legend Question text	Relative Frequencies of answers S	Std. Dev. Me	4 3 2 1			n=No. of responses av.=Mean md=Median dev.=Std. Dev. ab.=Abstention		
	Scale		Histogra	am		au	ality inde	×
Description of quality symbol	Mean value is below the quality guideline.	🖭 tol	an is within tl erance for the deline.	he range of e quality		Mean value is with quality guideline.	nin the	
1. Rate this module								
^{1.1)} The module is well taught	Defin	itely agree	2.6% 48.7% 5 4	12.8% 23.1% 1 3 2	12.8%	Definitely disagree		n=39 av.=3.05 md=4 dev.=1.17
^{1.2)} The criteria used in marking on been made clear in advance	the module have _{Defin}	itely agree	9.5% 31.7%	12.2% 19.5% 1 3 2	17.1%	Definitely disagree		n=41 av.=3.17 md=4 dev.=1.41
^{1.3)} I have been given adequate fee module	dback during the _{Defin}	itely agree	9.5% 14.3%	33.3% 26.2% 3 2	16.7%	Definitely disagree	- 🖪 🕯	n=42 av.=2.74 md=3 dev.=1.19
^{1.4)} I have received sufficient advice my studies on the module	e and support with _{Defin}	itely agree	4.9% 31.7%	24.4% 19.5%	19.5%	Definitely disagree		n=41 av.=2.83 md=3 dev.=1.22
^{1.5)} The module is well organised an	nd runs smoothly _{Defin}	itely agree	5% 50%	17.5% 17.5% 17.5% 3 2	10%	Definitely disagree		n=40 av.=3.23 md=4 dev.=1.12
^{1.6)} I had access to good learning remodule	esources for the Defin	itely agree	8.6% 41.9% 5 4	20.9% 11.6%	7%	Definitely disagree		n=43 av.=3.53 md=4 dev.=1.14
^{1.7)} Overall I am satisfied with the q module	uality of the Defin	itely agree	7.3% 26.8% 1 1 5 4	24.4% 26.8%	14.6%	Definitely disagree		n=41 av.=2.85 md=3 dev.=1.2

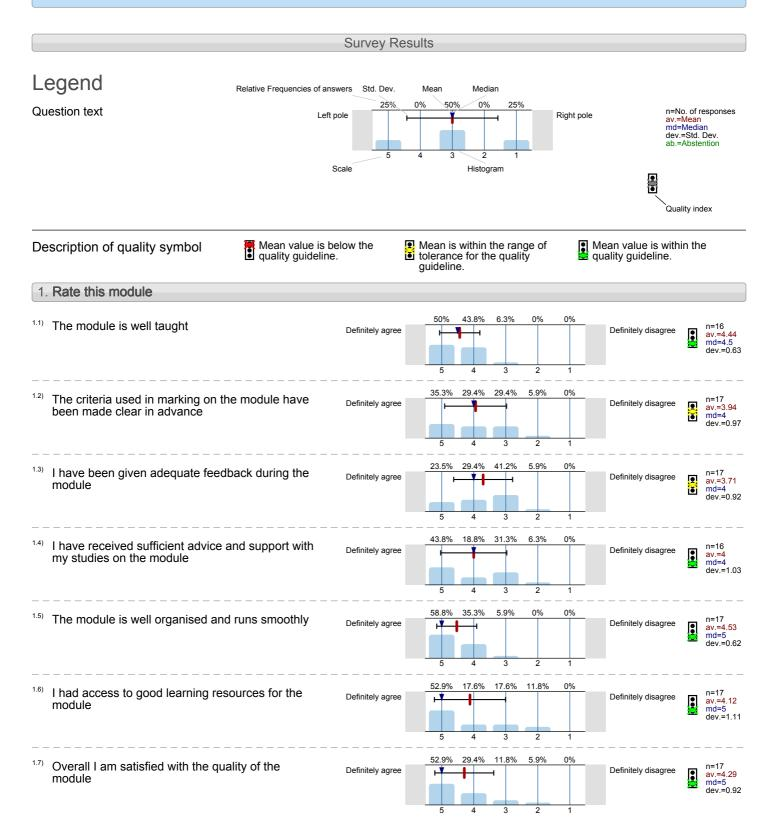
School of Business and Management Business Law (BUS205) No. of responses = 76 (55.88%)





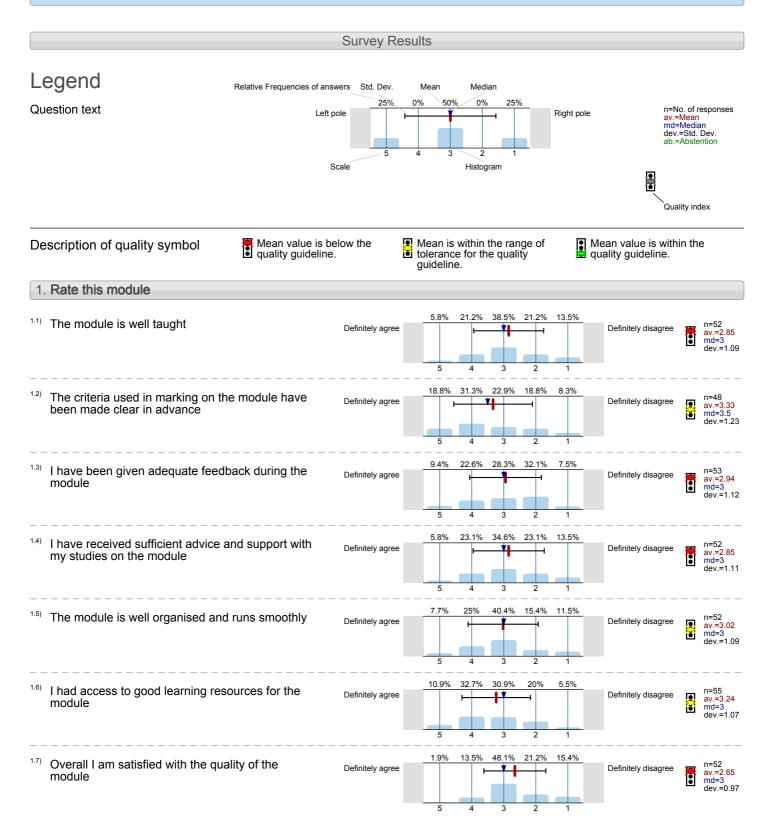
School of Business and Management Coordination and Social Dynamics (BUS206) No. of responses = 17 (38.64%)





School of Business and Management Microeconomics for Managers (BUS208) No. of responses = 55 (37.93%)





School of Business and Management Persuasive Strategies in Marketing (BUS220) No. of responses = 41 (30.15%)



		Survey Re	esults							
Legend Question text	Relative Frequencies of answers Std. Dev.		Mean Median 0% 50% 0% 25% 4 3 2 1			Right pole		n=No. of responses av.=Mean md=Median dev.=Std. Dev. ab.=Abstention		
			Histogram					Quality index		
Description of quality symbol	Mean value is quality guidelir	 Mean is within the range of tolerance for the quality guideline. 				Mean value is within the quality guideline.				
1. Rate this module										
^{1.1)} The module is well taught		Definitely agree		17.9%	0%	0%	2.6%	Definitely disag	ee	n=39 av.=4.72 md=5 dev.=0.72
^{1.2)} The criteria used in marking on been made clear in advance	the module have	Definitely agree	70%	25%	0%	2.5%	2.5%	Definitely disage	ee	n=40 av.=4.58 md=5 dev.=0.84
^{1.3)} I have been given adequate fee module	dback during the	Definitely agree	59%	25.6%	7.7%	2	0%	Definitely disage	ee	n=39 av.=4.36 md=5 dev.=0.93
^{1.4)} I have received sufficient advice my studies on the module	and support with	Definitely agree	60.5%	28.9%		7.9%	0%	Definitely disage	ree	n=38 av.=4.42 md=5 dev.=0.89
^{1.5)} The module is well organised a	nd runs smoothly	Definitely agree	81.6%	15.8%	0%	2.6%	0%	Definitely disage	ee	n=38 av.=4.76 md=5 dev.=0.59
^{1.6)} I had access to good learning re module	esources for the	Definitely agree		4	3	2 7.9%	1 	Definitely disage	ee	n=38 av.=4.63 md=5 dev.=0.85
^{1.7)} Overall I am satisfied with the q module	uality of the	Definitely agree		17.9%	0%	2.6%	0%	Definitely disage	ree	n=39 av.=4.74 md=5 dev.=0.59

School of Business and Management Technologies in the Workplace (BUS223) No. of responses = 22 (38.6%)

