Organisation and Identity (BUS302) No. of responses = 26 (29.55%)



Survey Results Legend Relative Frequencies of answers Median Mean 0% 0% n=No. of responses av.=Mean md=Median dev.=Std. Dev. ab.=Abstention Question text Right pole Left pole Scale Histogram Quality index Mean value is below the Mean is within the range of Mean value is within the Description of quality symbol Mean value is be quality guideline. tolerance for the quality quality guideline. guideline. 1. Rate this module 37.5% 20.8% 0% 1.1) The module is well taught n=24 Definitely agree Definitely disagree av.=4.08 md=4 dev.=0.88 33.3% 45.8% 0% 20.8% n=24 av.=3.75 md=4 dev.=0.79 The criteria used in marking on the module have Definitely agree Definitely disagree been made clear in advance ě 37.5% I have been given adequate feedback during the n=24 av.=3.75 md=4 dev.=0.99 Definitely agree Definitely disagree module 30.8% 30.8% 3.8% 0% 34.6% n=26 av.=3.96 md=4 dev.=0.92 I have received sufficient advice and support with Definitely agree Definitely disagree my studies on the module 33.3% 37.5% 29.2% 0% 0% n=24 av.=4.04 md=4 dev.=0.81 The module is well organised and runs smoothly Definitely agree Definitely disagree 48% 8% 0% 0% I had access to good learning resources for the n=25 Definitely agree Definitely disagree av.=4.36 md=4 dev.=0.64 module 52.2% 17.4% 8.7% n=23 av.=3.87 md=4 dev.=0.87 Overall I am satisfied with the quality of the Definitely agree Definitely disagree • module ě

Managing Diversity (BUS305) Seminar Leader: No. of responses = 33 (40.24%)

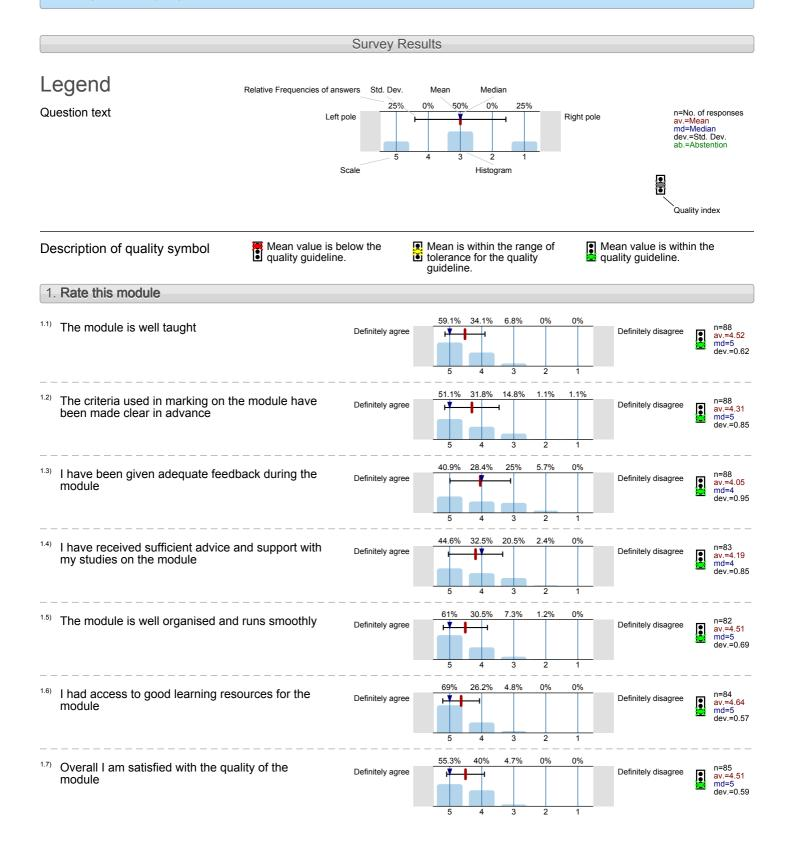


Survey Results Legend Relative Frequencies of answers Std. Dev Median Mean 0% Question text n=No. of responses av.=Mean md=Median dev.=Std. Dev. ab.=Abstention Left pole Right pole Scale Histogram Quality index Mean value is below the Mean is within the range of Mean value is within the Description of quality symbol Mean value is as quality guideline. tolerance for the quality quality guideline. guideline. 1. Rate this module 9.7% 1.1) The module is well taught n=31 av.=4.16 md=4 dev.=0.86 Definitely agree 59 4% 9.4% 3.1% The criteria used in marking on the module have n=32 av.=4 md=4 dev.=0.88 Definitely agree Definitely disagree been made clear in advance 50% 30% 0% 3.3% 16.7% n=30 av.=3.77 md=4 dev.=0.86 I have been given adequate feedback during the Definitely agree Definitely disagree module 45.2% 25.8% 6.5% I have received sufficient advice and support with n=31 av.=3.71 md=4 dev.=0.97 Definitely agree Definitely disagree my studies on the module Õ 31% 55.2% 6.9% 3.4% 3.4% 1.5) The module is well organised and runs smoothly n=29 Definitely agree Definitely disagree av.=4.07 md=4 dev.=0.92 15.6% 46.9% n=32 av.=3.91 md=4 dev.=1 I had access to good learning resources for the Definitely agree Definitely disagree 9 module ě 25.8% 58.1% 9.7% 6.5% Overall I am satisfied with the quality of the n=31 av.=4.03 md=4 dev.=0.8 Definitely agree Definitely disagree module

Financial Management (BUS306)

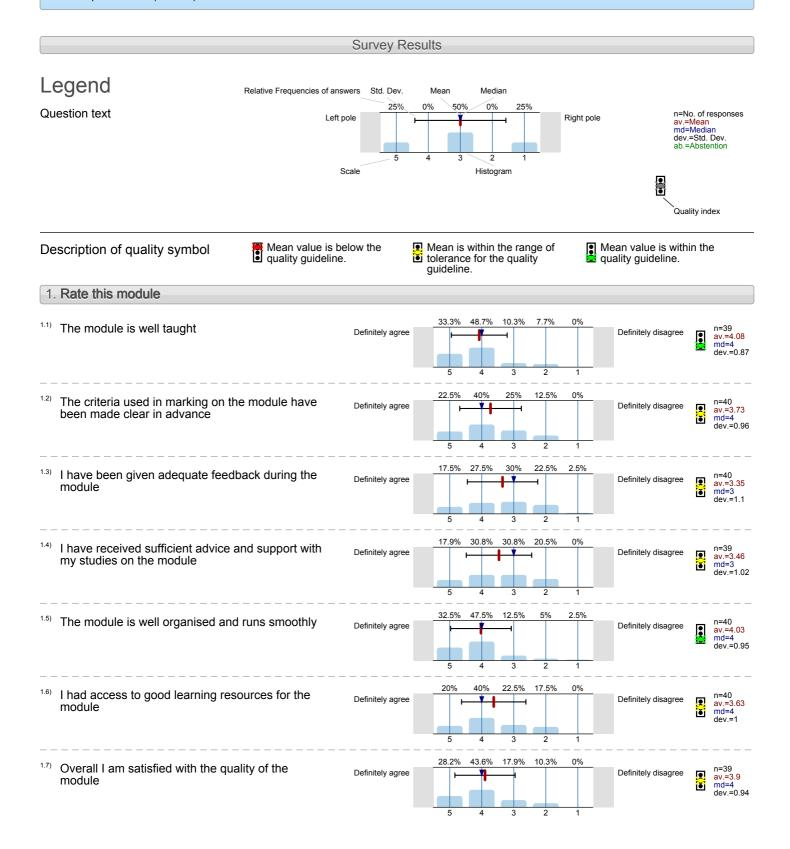
Seminar Leader: No. of responses = 92 (50%)





Social Networks (BUS311) Seminar Leader: No. of responses = 42 (49.41%)

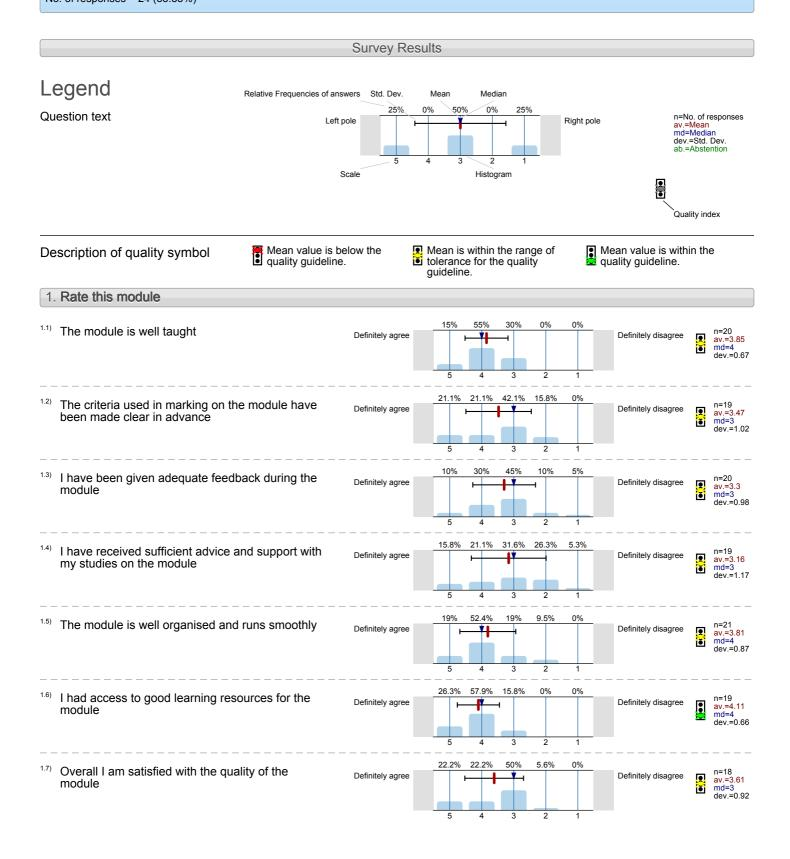




Corporate Social Responsibility (BUS313)

Seminar Leader: No. of responses = 24 (53.33%)

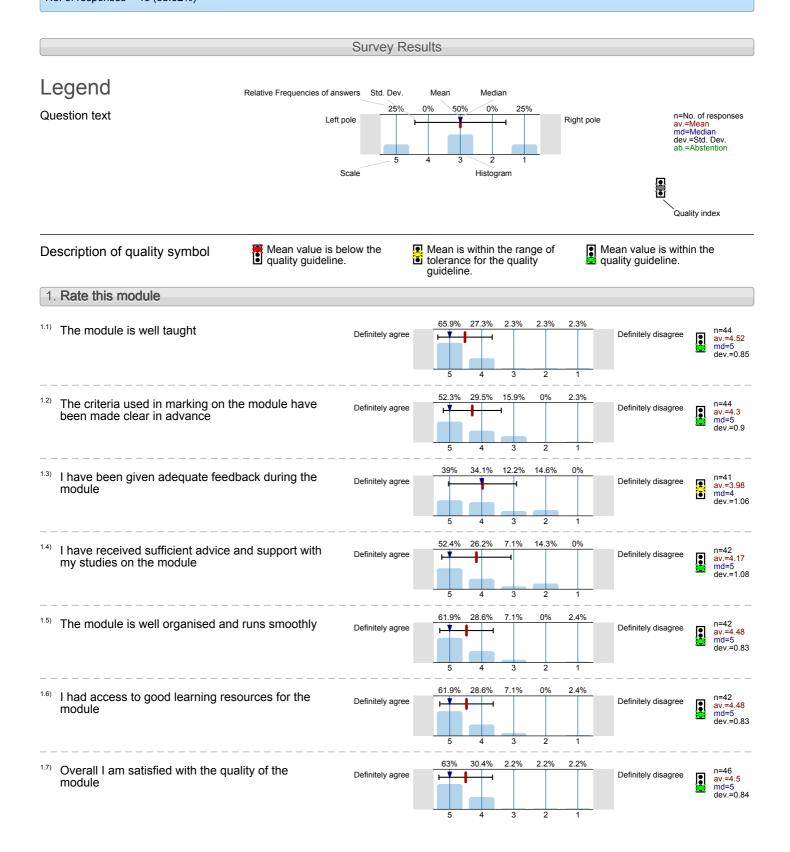




Organisational Change and Development (BUS317)

Seminar Leader: No. of responses = 46 (38.02%)

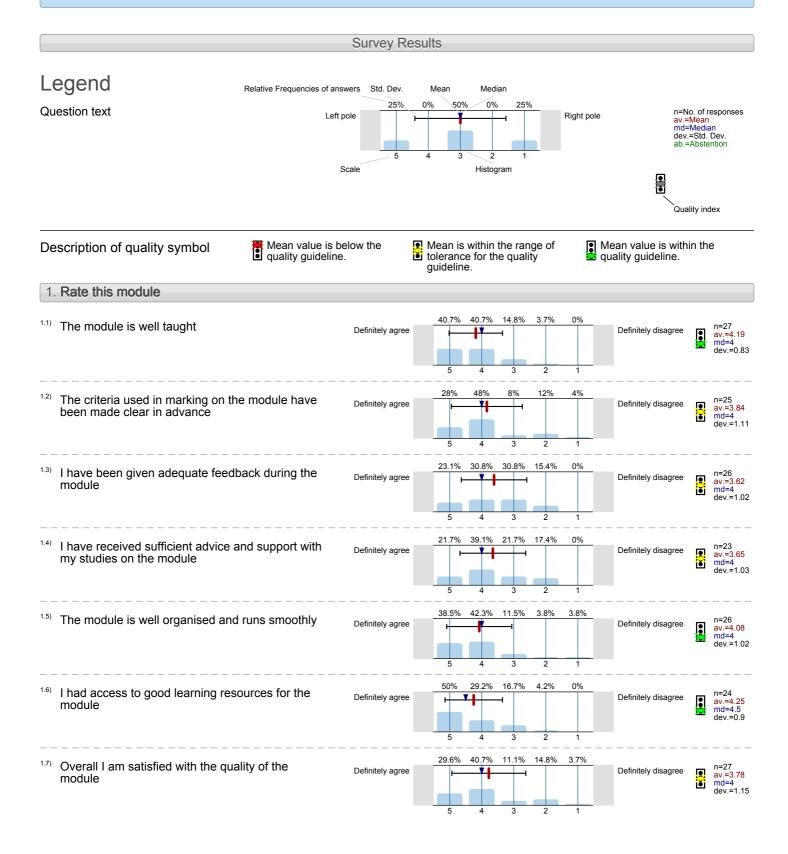




Consumer Psychology (BUS318)

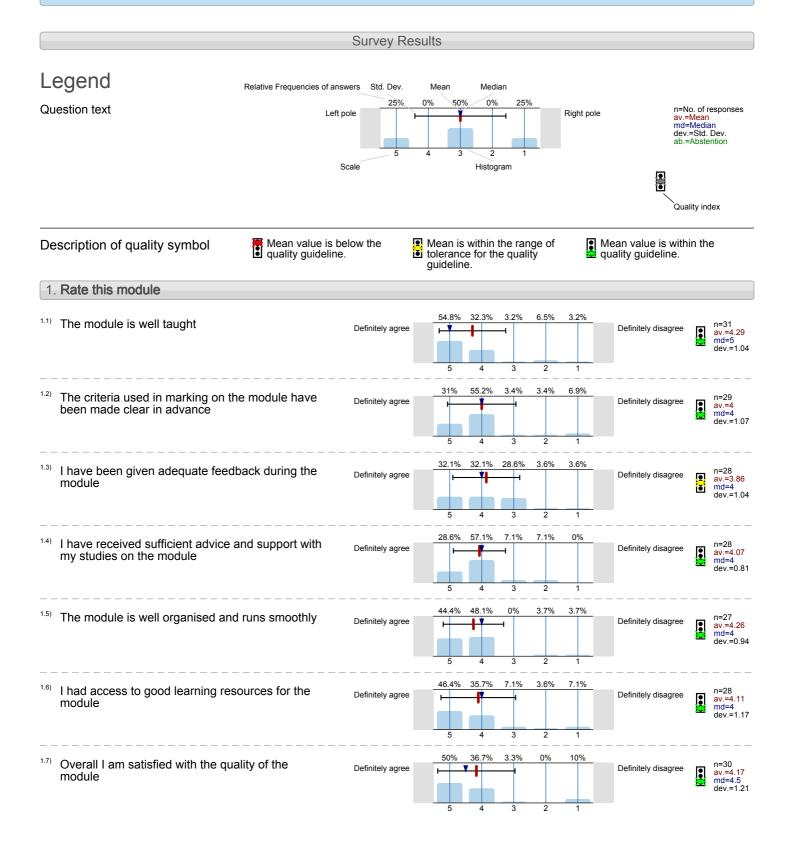
Seminar Leader: No. of responses = 27 (27.84%)





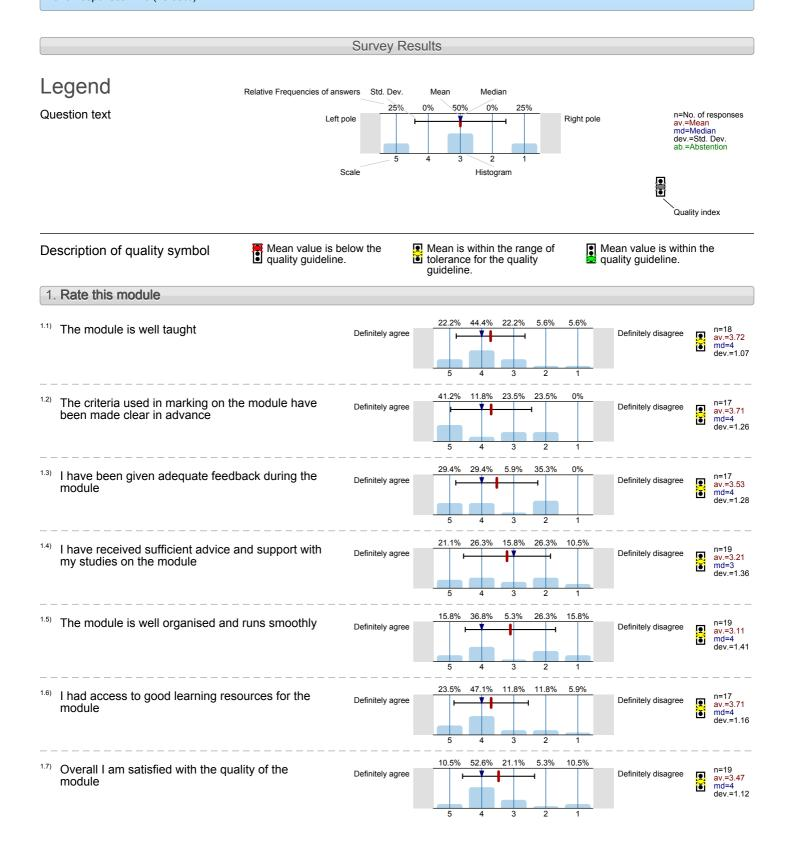
Managing Knowledge-based Organisations (BUS322) No. of responses = 35 (56.45%)





Managing Public Services (BUS328) Seminar Leader: No. of responses = 20 (28.99%)





Macroeconomics Modelling and Policy (BUS330) No. of responses = 31 (41.33%)



