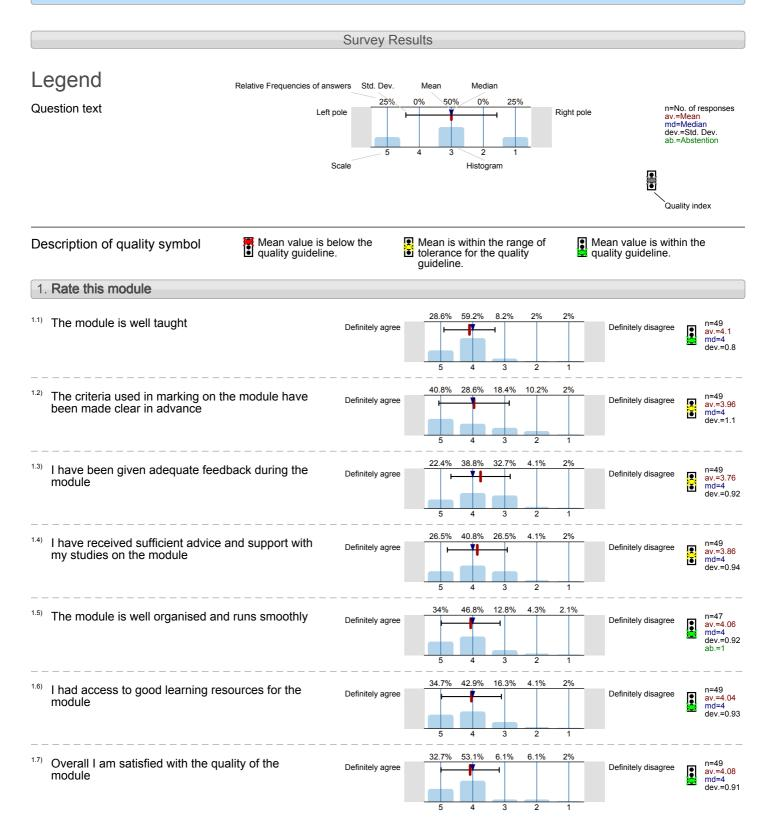
## Economics and Finance Money and Banking (ECN205) No. of responses = 49 (59.04%)





# Economics and Finance International Finance (ECN209) No. of responses = 56 (73.68%)



		Survey Re	esults							
Legend Question text	Relative Frequencies of answers Std. Dev.		Mean Median 0% 50% 0% 25% 4 3 2 1 Histogram			Right pole	a n c	n=No. of responses av.=Mean md=Median dev.=Std. Dev. ab.=Abstention		
							Quality index			
Description of quality symbol	<ul> <li>Mean value is below the quality guideline.</li> </ul>		<ul> <li>Mean is within the range of</li> <li>tolerance for the quality guideline.</li> </ul>			Mean value is within the quality guideline.				
1. Rate this module										
<sup>1.1)</sup> The module is well taught		Definitely agree	55.4%	37.5% 7.1		0%	Definitely disagre	e	n=56 av.=4.48 md=5 dev.=0.63	
<sup>.2)</sup> The criteria used in marking on been made clear in advance	the module have	Definitely agree		41.1% 16.1	2	1.8%	Definitely disagre	e 🚺	n=56 av.=4.2 md=4 dev.=0.84	
<sup>.3)</sup> I have been given adequate fee module	dback during the	Definitely agree		37.5% 28.6	8% 0%	0%	Definitely disagre	e 💽	n=56 av.=4.05 md=4 dev.=0.8	
<sup>1.4)</sup> I have received sufficient advice my studies on the module	and support with	Definitely agree		41.1% 16.1	2	0%	Definitely disagre	e 💽	n=56 av.=4.21 md=4 dev.=0.78	
<sup>1.5)</sup> The module is well organised ar	nd runs smoothly	Definitely agree	55.4%	41.1% 3.6	2	0%	Definitely disagre	e	n=56 av.=4.52 md=5 dev.=0.57	
<sup>1.6)</sup> I had access to good learning re module	esources for the	Definitely agree	50%	37.5% 10.7 4 3	2	0%	Definitely disagre	e	n=56 av.=4.36 md=4.5 dev.=0.75	
<sup>1.7)</sup> Overall I am satisfied with the que module	uality of the	Definitely agree		46.3% 5.6		0%	Definitely disagre	e 🚺	n=54 av.=4.43 md=4 dev.=0.6 ab.=1	

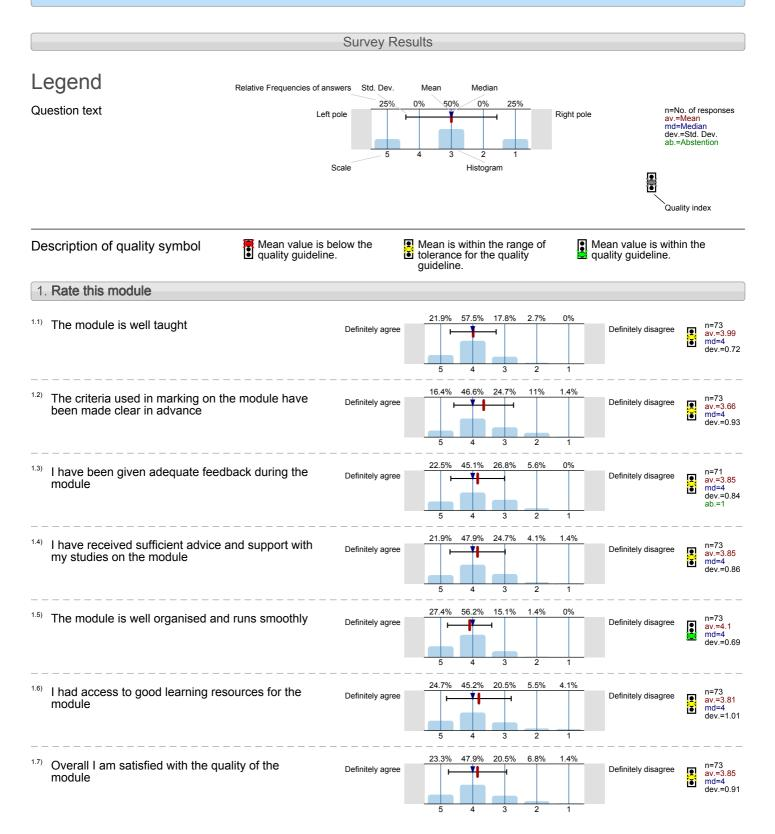
## Economics and Finance Microeconomics II (ECN211) No. of responses = 169 (77.17%)



		Survey R	esults							
Legend Question text		swers Std. Dev. 25% pole 5 Scale	Mean 0% 50% 4 3	Median % 0% 2 Histogra	25% 1		Right pole		n=No. of responses av.=Mean md=Median dev.=Std. Dev. ab.=Abstention	
Description of quality symbol	Mean value is b quality guideline	pelow the	<ul> <li>Mean is within the range of</li> <li>tolerance for the quality guideline.</li> </ul>				Quality index Quality index lean value is within the uality guideline.			
1. Rate this module			-							
<sup>1.1)</sup> The module is well taught		Definitely agree	30.8%	58.6%	8.9%	1.8%	0%	Definitely disagr	ee	n=169 av.=4.18 md=4 dev.=0.66
<sup>1.2)</sup> The criteria used in marking on been made clear in advance	the module have	Definitely agree		46.7%	20.4%	6%	 1.8%	Definitely disagr	ee 💽	n=167 av.=3.87 md=4 dev.=0.92 ab.=1
<sup>1.3)</sup> I have been given adequate fee module	dback during the	Definitely agree		42.3%	36.8%	2	2.5%	Definitely disagr	ee	n=163 av.=3.58 md=4 dev.=0.87 ab.=3
<sup>1.4)</sup> I have received sufficient advice and support with my studies on the module		Definitely agree		50.3%	21.3%	4.1%	1.2%	Definitely disagr	ee 💽	n=169 av.=3.9 md=4 dev.=0.84
<sup>1.5)</sup> The module is well organised ar	nd runs smoothly	Definitely agree		54.5%	9%	1.2%	0%	Definitely disagr	ee	n=167 av.=4.24 md=4 dev.=0.66 ab.=1
<sup>1.6)</sup> I had access to good learning re module	esources for the	Definitely agree		50.3%	17.2%	3.6%	3%	Definitely disagr	ee 💽	n=169 av.=3.93 md=4 dev.=0.92
<sup>1.7)</sup> Overall I am satisfied with the que module	uality of the	Definitely agree		63.3%	9.5%	3%	0.6%	Definitely disagr	ee	n=169 av.=4.07 md=4 dev.=0.71

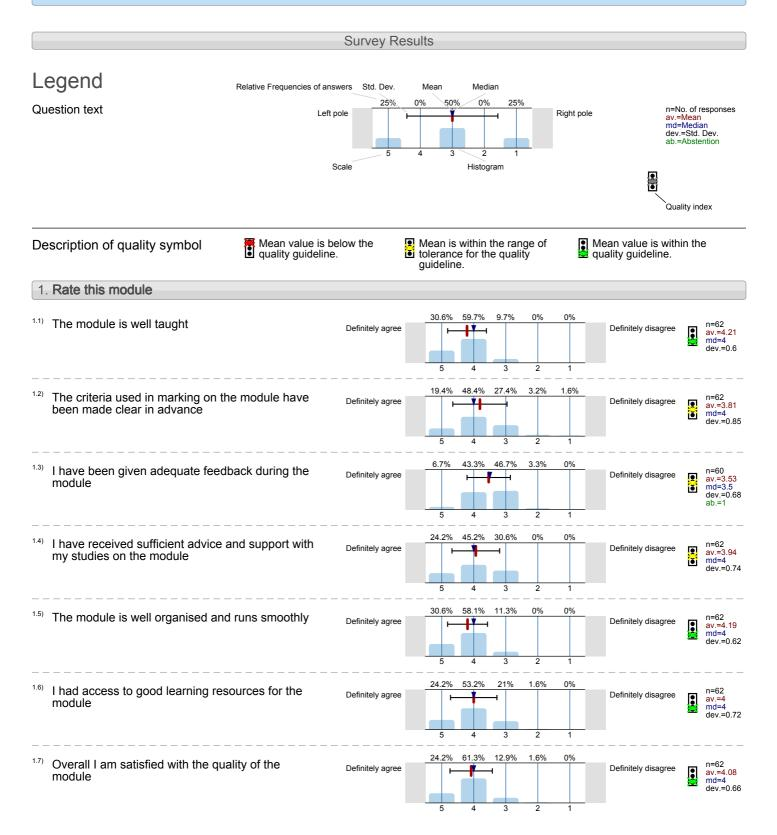
#### Economics and Finance Selected Topics in Macroeconomics (ECN223) No. of responses = 73 (83.91%)





# Economics and Finance Econometrics 2 (ECN225) No. of responses = 62 (41.33%)





# Economics and Finance Capital Markets 1 (ECN226) No. of responses = 138 (75.41%)



		Survey R	esults							
Legend Question text		swers Std. Dev. 25% pole 5 Scale	Mean Median 0% 50% 0% 25% 4 3 2 1 Histogram			Right pole	a m d a	n=No. of responses av.=Mean md=Median dev.=Std. Dev. ab.=Abstention		
Description of quality symbol	Mean value is b quality guideline	n value is below the		<ul> <li>Mean is within the range of</li> <li>tolerance for the quality</li> </ul>			Quality index ean value is within the uality guideline.			
1. Rate this module			guideline	· ·						
<sup>1.1)</sup> The module is well taught		Definitely agree	44.9%	52.9% 2.2 4 3		0%	Definitely disagre	e	n=138 av.=4.43 md=4 dev.=0.54	
<sup>1.2)</sup> The criteria used in marking on been made clear in advance	the module have	Definitely agree		41.2% 9.6 4 3		0%	Definitely disagre	e 🚺	n=136 av.=4.38 md=4 dev.=0.69 ab.=1	
<sup>1.3)</sup> I have been given adequate fee module	dback during the	Definitely agree		50.8% 19.3 4 3		0%	Definitely disagre	e 💽	n=130 av.=4.02 md=4 dev.=0.77 ab.=4	
<sup>1.4)</sup> I have received sufficient advice my studies on the module	and support with	Definitely agree	39%	47.1% 13.3 4 4 3		0%	Definitely disagre	e 💽	n=136 av.=4.24 md=4 dev.=0.7 ab.=1	
<sup>1.5)</sup> The module is well organised ar	nd runs smoothly	Definitely agree	45.6%	50% 4.4		0%	Definitely disagre	e 💽	n=136 av.=4.41 md=4 dev.=0.58 ab.=1	
<sup>1.6)</sup> I had access to good learning re module	esources for the	Definitely agree	38.2%	48.5% 11		0%	Definitely disagre	e 💽	n=136 av.=4.23 md=4 dev.=0.73 ab.=1	
<sup>1.7)</sup> Overall I am satisfied with the que module	uality of the	Definitely agree		49.3% 6.6		0%	Definitely disagre	e 💽	n=136 av.=4.35 md=4 dev.=0.64 ab.=1	