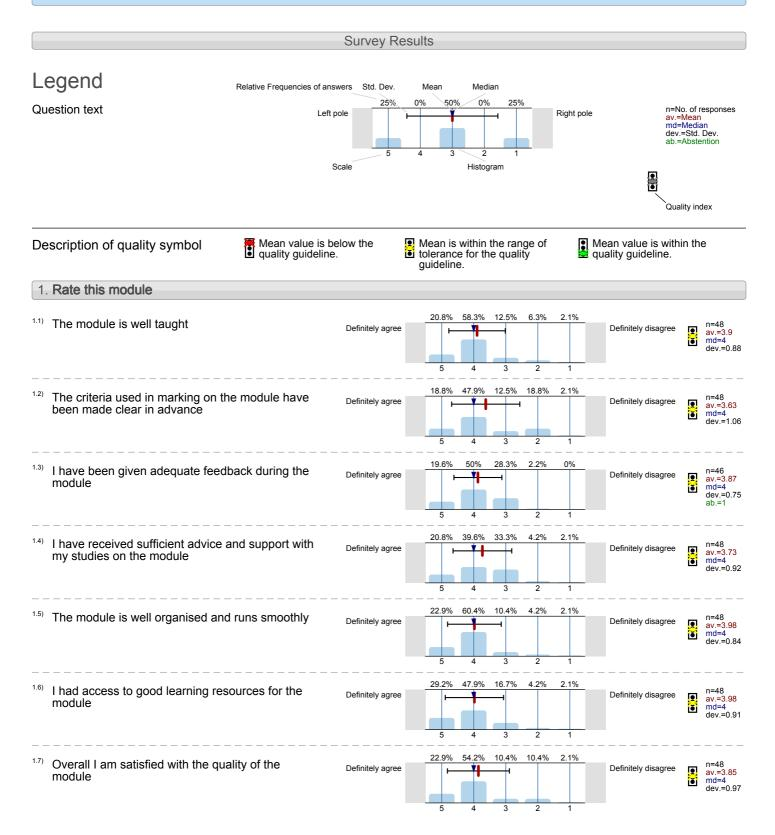
Economics and Finance Industrial Economics (ECN331) No. of responses = 83 (78.3%)



		Survey Re	esults						
Legend Question text	Relative Frequencies of ar	aswers Std. Dev.	Mean 0% 50% 4 3	Median 0% 1 2 Histogram	25%	Right pole		n=No. of nd=Med lev.=Std lev.=Abst	ian . Dev. ention
Description of quality symbol	Mean value is l quality guidelin	pelow the e.	Mean is tolerance guideline	e for the q	e range of quality		Mean value is w quality guideline	ithin th	le
1. Rate this module									
^{1.1)} The module is well taught		Definitely agree	26.5%		.9% 18.1%	1.2%	Definitely disagree		
^{1.2)} The criteria used in marking on been made clear in advance	the module have	Definitely agree			.5% 10.8%	3.6%	Definitely disagree	e 💽	a 0.00
^{1.3)} I have been given adequate fee module	dback during the	Definitely agree		37.3% 27	.7% 8.4% 1 3 2	1.2%	Definitely disagr	e I	
^{1.4)} I have received sufficient advice my studies on the module	and support with	Definitely agree			.8% 3.6% 1 3 2	1.2%	Definitely disagree	e 💽	
^{1.5)} The module is well organised ar	nd runs smoothly	Definitely agree		39.5% 19	.8% 8.6%	3.7%	Definitely disagree	e 💽	
^{1.6)} I had access to good learning re module	esources for the	— — — — — — — — — — Definitely agree			.1% 4.8%	1.2%	Definitely disagro	e 💽	a 0.00
^{1.7)} Overall I am satisfied with the que module	uality of the	Definitely agree		34.9% 25	.3% 15.7%	2.4%	Definitely disagree	e	a 0.00

Economics and Finance Economics of Technology and Innovation (ECN344) No. of responses = 48 (82.76%)





Economics and Finance Business Cycles (ECN346) No. of responses = 23 (95.83%)



		Survey R	esults						
Legend Question text		swers Std. Dev. 25% pole	Mean 0% 50% 4 3	Median 0% 2 Histogram	25%	Right pole		=No. of 1 v.=Mear Id=Medi ev.=Std. b.=Abste	an Dev. ention
Description of quality symbol	Mean value is b quality guideline	pelow the e.	Mean is tolerance guideline	e for the q	range of uality	P M	lean value is wi uality guideline.	thin th	e
1. Rate this module									
^{1.1)} The module is well taught		Definitely agree	26.1%	65.2% 8.7		0%	Definitely disagre	e	n=23 av.=4.17 md=4 dev.=0.58
^{1.2)} The criteria used in marking on been made clear in advance	the module have	Definitely agree	17.4%	52.2% 13		0%	Definitely disagre	e 💽	n=23 av.=3.7 md=4 dev.=0.97
 ^{1.3)} I have been given adequate fee module 	dback during the	Definitely agree		36.8% 42.	1% 5.3%	5.3%	Definitely disagre	e 💽	n=19 av.=3.42 md=3 dev.=0.96 ab.=2
 ^{1.4)} I have received sufficient advice my studies on the module 	and support with	Definitely agree		34.8% 30.4		0%	Definitely disagre	e 🏮	n=23 av.=3.65 md=4 dev.=0.98
^{1.5)} The module is well organised an	nd runs smoothly	— — — — — — — — — — — — — — — — — — —	34.8%	56.5% 8.7		0%	Definitely disagre	e 💽	n=23 av.=4.26 md=4 dev.=0.62
^{1.6)} I had access to good learning remodule	esources for the	Definitely agree	39.1%	39.1% 21. 4 3		0%	Definitely disagre	e 💽	n=23 av.=4.17 md=4 dev.=0.78
^{1.7)} Overall I am satisfied with the q module	uality of the	— — — — — — — — — — — — — — — — — — —		69.6% 8.7		0%	Definitely disagre	e 💽	n=23 av.=4.13 md=4 dev.=0.55

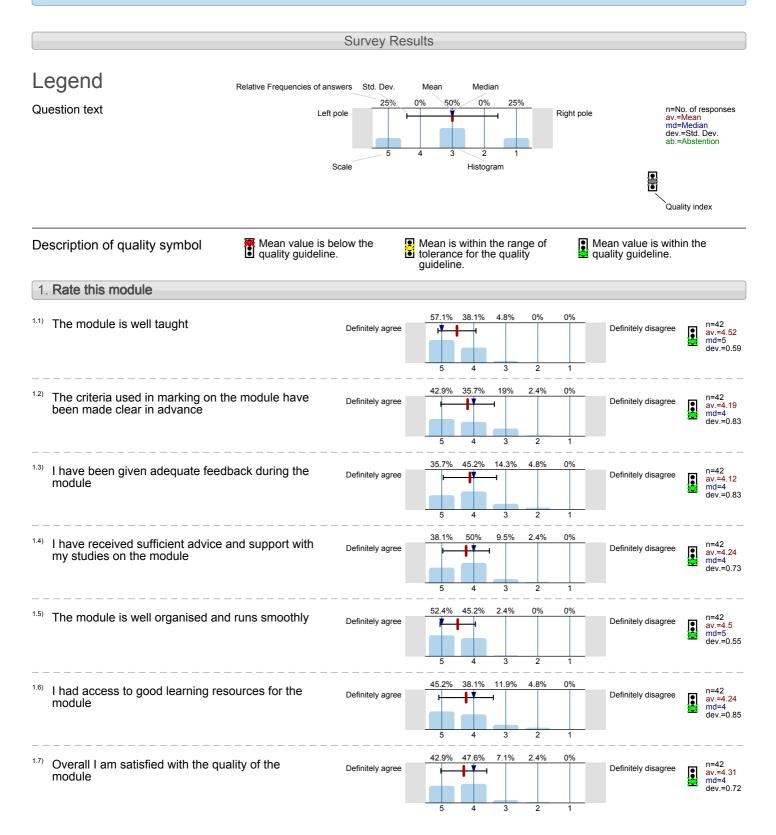
Economics and Finance Public Economics (ECN352) No. of responses = 25 (78.13%)



		Survey R	esults							
Legend Question text	Relative Frequencies of ar	t pole 5 Scale	Mean 0% 50% 4 3	Mediar 6 0% 2 Histogra	25% H	Rig	ght pole		n=No. of av.=Meai nd=Medi dev.=Std dev.=Abst ab.=Abst	an Dev. ention
Description of quality symbol	Mean value is quality guidelin	below the e.	Mean is toleranc guideline	e for the	ne range quality	e of		Mean value is w quality guideline	-	
1. Rate this module										
^{1.1)} The module is well taught		Definitely agree	16%	64%	16% - 3		1	Definitely disagr	ee	n=25 av.=3.88 md=4 dev.=0.83
^{1.2)} The criteria used in marking on t been made clear in advance	the module have	Definitely agree	28%	44%	12%		3%	Definitely disagr	ee 💽	n=25 av.=3.76 md=4 dev.=1.2
^{1.3)} I have been given adequate fee module	dback during the	Definitely agree	12%	28%	52%)% 1	Definitely disagr	e	n=25 av.=3.44 md=3 dev.=0.82
^{1.4)} I have received sufficient advice my studies on the module	and support with	Definitely agree	28% 	32%	36%		0% 1	Definitely disagr	ee 💽	n=25 av.=3.84 md=4 dev.=0.9
^{1.5)} The module is well organised ar	d runs smoothly	Definitely agree		47.8%	8.7% 8 	.7% 0)%	Definitely disagr	ee	n=23 av.=4.09 md=4 dev.=0.9 ab.=1
^{1.6)} I had access to good learning re module	sources for the	Definitely agree	20%	40%		4% C)%)% 1	Definitely disagr	ee 💽	n=25 av.=3.76 md=4 dev.=0.83
^{1.7)} Overall I am satisfied with the qu module	uality of the	— — — — — — — — — — — — — — — — — — —	12%	56%	24%)%	— — — — — — — — — — — — — — — — — — —	ee	n=25 av.=3.72 md=4 dev.=0.79

Economics and Finance Labour Economics (ECN356) No. of responses = 42 (79.25%)





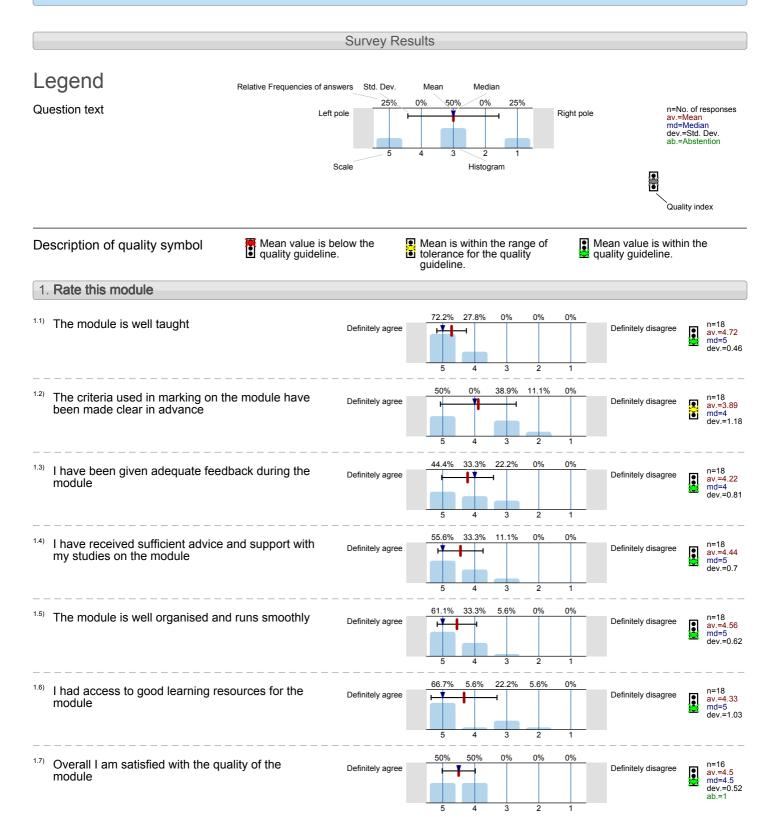
Economics and Finance Futures and Options (ECN358) No. of responses = 51 (69.86%)



		Survey R	esults							
Legend Question text		swers Std. Dev. 25% pole	Mean 0% 50% 4 3	Media 6 0% 2 Histogr	25% 		Right pole		n=No. of av.=Mea md=Med dev.=Std ab.=Abst	ian . Dev. ention
Description of quality symbol	Mean value is b quality guideline	pelow the e.	Mean is toleranc guidelin	e for the	the rang e qualit	ge of y	P N	lean value is v uality guideline	vithin th	ie
1. Rate this module										
^{1.1)} The module is well taught		Definitely agree	64.7%	27.5%	7.8%	0%	0%	Definitely disagr	ee	n=51 av.=4.57 md=5 dev.=0.64
^{1.2)} The criteria used in marking on the been made clear in advance	the module have	Definitely agree		34.7%	10.2%	2%	0%	Definitely disagr	ee	n=49 av.=4.39 md=5 dev.=0.76 ab.=1
^{1.3)} I have been given adequate fee module	dback during the	Definitely agree	51%	41.2%	7.8%	0%	0%	Definitely disagr	ee	n=51 av.=4.43 md=5 dev.=0.64
^{1.4)} I have received sufficient advice my studies on the module	and support with	Definitely agree	46.9%	42.9%	10.2%	0%	0%	Definitely disagr	ee	n=49 av.=4.37 md=4 dev.=0.67 ab.=1
^{1.5)} The module is well organised ar	nd runs smoothly	— — — — — — — — — — — — — — — — — — —		35.3%	2%	2	0%	Definitely disagr	ee	n=51 av.=4.61 md=5 dev.=0.53
^{1.6)} I had access to good learning re module	sources for the	Definitely agree	52.9%	27.5%	17.6%	2%	0%	Definitely disagr	ee	n=51 av.=4.31 md=5 dev.=0.84
^{1.7)} Overall I am satisfied with the qu module	uality of the	Definitely agree	49%	45.1%	5.9%	2	0%	Definitely disagr	ee	n=51 av.=4.43 md=4 dev.=0.61

Economics and Finance Experimental Economics (ECN367) No. of responses = 18 (90%)





Economics and Finance Corporate Finance 2 (ECN372) No. of responses = 63 (71.59%)



		Survey Re	esults							
Legend Question text	Relative Frequencies of an	t pole 5 Scale	Mean 0% 509 4 3	Media 6 0% 2 Histogr	25%		Right pole		av.=Mea md=Med dev.=Std ab.=Abst	an . Dev. ention
Description of quality symbol	Mean value is guality guidelin	below the e.	Mean is toleranc guidelin	e for the	the ran e qualit	ge of y		Mean value is v quality guideline	Quality ir vithin th	
1. Rate this module										
^{1.1)} The module is well taught		Definitely agree	77.8%	20.6%	0%	2	0%	Definitely disagr	ee	n=63 av.=4.75 md=5 dev.=0.54
^{1.2)} The criteria used in marking on been made clear in advance	the module have	Definitely agree		30.2%	0%	4.8%	0%	Definitely disagr	ee	n=63 av.=4.56 md=5 dev.=0.74
^{1.3)} I have been given adequate fee module	dback during the	Definitely agree	68.3%	27%	4.8%	0%	0%	Definitely disagr	ee	n=63 av.=4.63 md=5 dev.=0.58
^{1.4)} I have received sufficient advice my studies on the module	e and support with	Definitely agree	69.8%	25.4%	3.2%	1.6%	0%	Definitely disagr	ee	n=63 av.=4.63 md=5 dev.=0.63
^{1.5)} The module is well organised a	nd runs smoothly	Definitely agree	76.2%	19%	1.6%	3.2%	0%	Definitely disagr	ee	n=63 av.=4.68 md=5 dev.=0.67
^{1.6)} I had access to good learning remodule	esources for the			23.8%	3.2%	2 1.6%	0%	— — — — — — — — — — — — — — — — — — —	ee	n=63 av.=4.65 md=5 dev.=0.63
^{1.7)} Overall I am satisfied with the q module	uality of the	Definitely agree	73%	23.8%		1.6%	0%	Definitely disagr	ee	n=63 av.=4.68 md=5 dev.=0.59