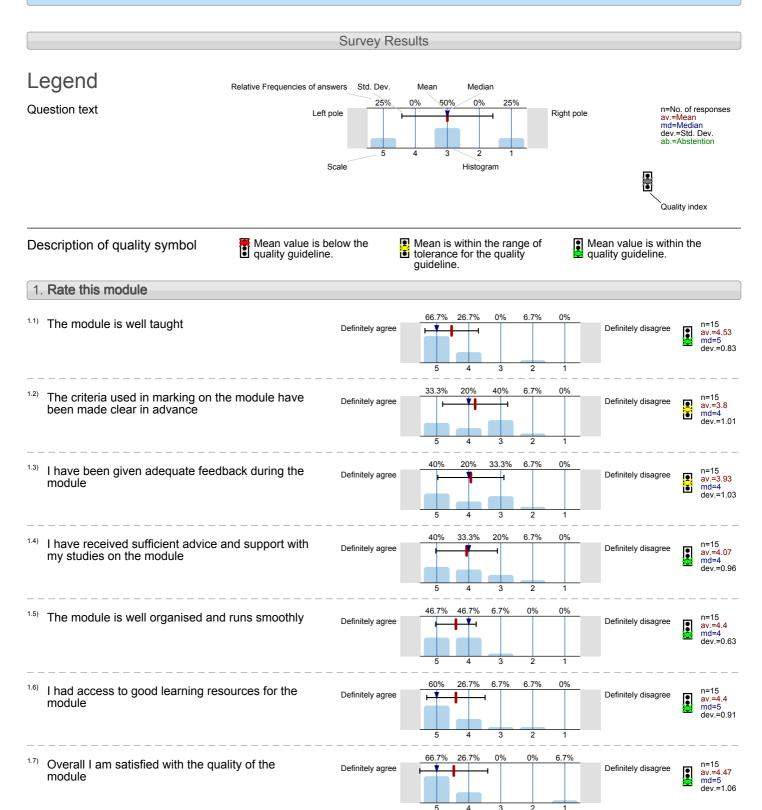
Law and Finance in Practice (ECCL023) No. of responses = 15 (100%)





Economics and Finance Macroeconomics B (ECOM009) No. of responses = 12 (85.71%)

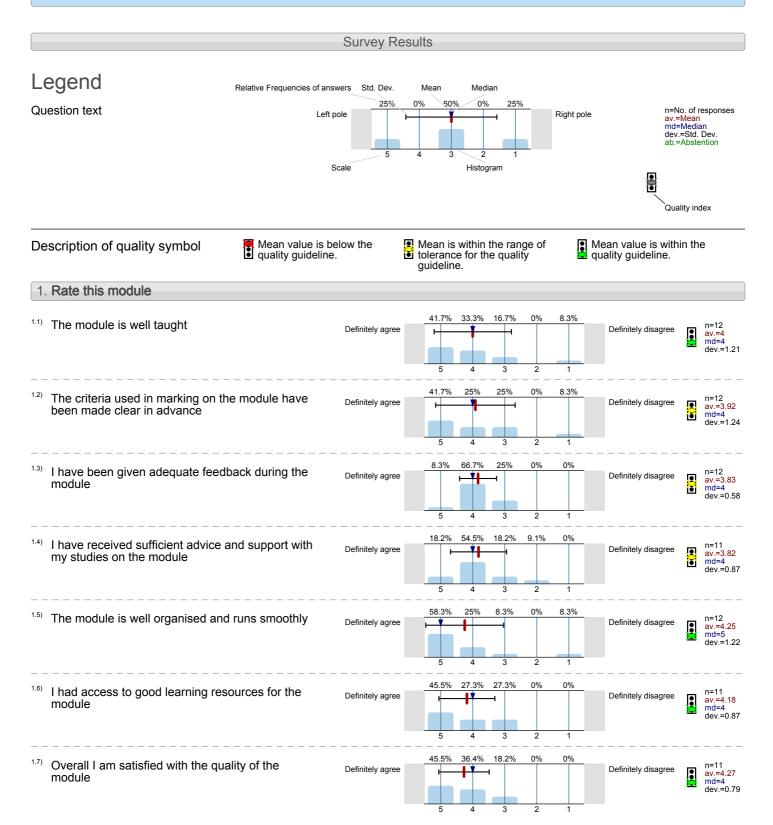
module



Survey Results Legend Relative Frequencies of answers Median Mean 0% 0% n=No. of responses av.=Mean md=Median dev.=Std. Dev. ab.=Abstention Question text Right pole Left pole Scale Histogram Quality index Mean value is below the quality guideline. Mean is within the range of Mean value is within the Description of quality symbol tolerance for the quality quality guideline. guideline. 1. Rate this module 66.7% 0% 16.7% 16.7% 0% 1.1) The module is well taught Definitely agree Definitely disagree av.=4.5 md=5 dev.=0.8 54.5% 0% 0% n=11 av.=4.45 md=4 dev.=0.52 The criteria used in marking on the module have Definitely agree Definitely disagree been made clear in advance 36.4% 9.1% 9.1% I have been given adequate feedback during the n=11 av.=4.18 md=4 dev.=0.98 Definitely agree Definitely disagree module 25% 16.7% 8.3% 0% 50% n=12 av.=4.17 md=4.5 I have received sufficient advice and support with Definitely agree Definitely disagree my studies on the module dev = 1.0341.7% 8.3% 0% 0% n=12 av.=4.42 md=4.5 dev.=0.67 The module is well organised and runs smoothly Definitely agree Definitely disagree 45.5% 36.4% 18.2% 0% 0% 1.6) I had access to good learning resources for the n=11 Definitely agree Definitely disagree av.=4.27 md=4 dev.=0.79 module 36.4% 18.2% n=11 av.=4.27 md=4 dev.=0.79 Overall I am satisfied with the quality of the Definitely agree Definitely disagree

Microeconomics B (ECOM010) No. of responses = 12 (80%)





module

Financial Econometrics (ECOM025) No. of responses = 24 (96%)



Survey Results Legend Relative Frequencies of answers Median Mean 0% 0% n=No. of responses av.=Mean md=Median dev.=Std. Dev. ab.=Abstention Question text Right pole Left pole Scale Histogram Quality index Mean value is below the Mean is within the range of Mean value is within the Description of quality symbol Mean value is ac quality guideline. tolerance for the quality quality guideline. guideline. 1. Rate this module 39 1% 0% 17 4% 0% 1.1) The module is well taught Definitely agree Definitely disagree av.=4.26 md=4 dev.=0.75 21.7% 26.1% 0% n=23 av.=4.13 md=4 dev.=0.97 The criteria used in marking on the module have Definitely agree Definitely disagree been made clear in advance 36.4% 27.3% I have been given adequate feedback during the n=22 av.=3.95 md=4 dev.=0.9 Definitely agree Definitely disagree module 45.5% 22.7% 4.5% 0% 27.3% n=22 av.=3.95 md=4 dev.=0.84 I have received sufficient advice and support with Definitely agree Definitely disagree my studies on the module 39.1% 13% 4.3% n=23 av.=4.22 md=4 dev.=0.85 The module is well organised and runs smoothly Definitely agree Definitely disagree 35% 35% 25% 5% 0% I had access to good learning resources for the n=20 Definitely agree Definitely disagree av.=4 md=4 dev.=0.92 module 30.4% 30.4% 39.1% n=23 av.=4.09 md=4 dev.=0.85 Overall I am satisfied with the quality of the Definitely agree Definitely disagree

Financial Derivatives (ECOM026) No. of responses = 153 (68.3%)

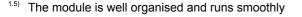


Survey Results Legend Relative Frequencies of answers Median Mean 0% 0% n=No. of responses av.=Mean md=Median dev.=Std. Dev. ab.=Abstention Question text Right pole Left pole Scale Histogram Quality index Mean value is below the quality guideline. Mean is within the range of Mean value is within the Description of quality symbol tolerance for the quality quality guideline. guideline. 1. Rate this module 58 7% 32 6% 3.6% 3.6% 1 4% 1.1) The module is well taught n=138 Definitely agree Definitely disagree Н av.=4.43 md=5 dev.=0.85 20.9% 31.3% 42.5% n=134 av.=4.08 md=4 dev.=1 The criteria used in marking on the module have Definitely agree Definitely disagree been made clear in advance 36.8% 25.6% 0.8% I have been given adequate feedback during the n=133 av.=3.91 md=4 dev.=0.93 Definitely agree Definitely disagree module ĕ 38% 2.9% 38% 19.7% 1.5% n=137 av.=4.08 md=4 I have received sufficient advice and support with Definitely agree Definitely disagree my studies on the module dev = 0.9152.9% 34.1% 5.8% 5.1% 2.2% n=138 av.=4.3 md=5 dev.=0.95 The module is well organised and runs smoothly Definitely agree Definitely disagree 50.4% 33.3% 9.6% 5.2% 1.5% 1.6) I had access to good learning resources for the n=135 Definitely agree Definitely disagree av.=4.26 md=5 dev.=0.94 module 38.5% 50.4% 6.7% n=135 av.=4.33 md=5 dev.=0.85 Overall I am satisfied with the quality of the Definitely agree Definitely disagree module

Economics and Finance Econometrics B (ECOM032) No. of responses = 15 (78.95%)



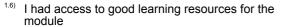
Survey Results Legend Relative Frequencies of answers Median Mean 0% 0% n=No. of responses av.=Mean md=Median dev.=Std. Dev. ab.=Abstention Question text Right pole Left pole Scale Histogram Quality index Mean value is below the Mean is within the range of Mean value is within the Description of quality symbol Mean value is ac quality guideline. tolerance for the quality quality guideline. guideline. 1. Rate this module 92 9% 0% 0% 0% 1.1) The module is well taught Definitely agree Definitely disagree av.=4.93 md=5 dev.=0.27 0% 85.7% 14.3% 0% 0% n=14 av.=4.86 md=5 dev.=0.36 The criteria used in marking on the module have Definitely agree Definitely disagree been made clear in advance 78.6% 21.4% 0% 0% I have been given adequate feedback during the n=14 av.=4.79 md=5 dev.=0.43 Definitely agree 1 Definitely disagree module 0% 0% 84.6% 15.4% 0% I have received sufficient advice and support with n=13 av.=4.85 md=5 Definitely agree Definitely disagree my studies on the module dev = 0.38



84.6%

15.4%

Definitely disagree



Definitely agree

Definitely agree



0%

0%

0%

Definitely disagree



n=13 av.=4.85 md=5 dev.=0.38

Overall I am satisfied with the quality of the module

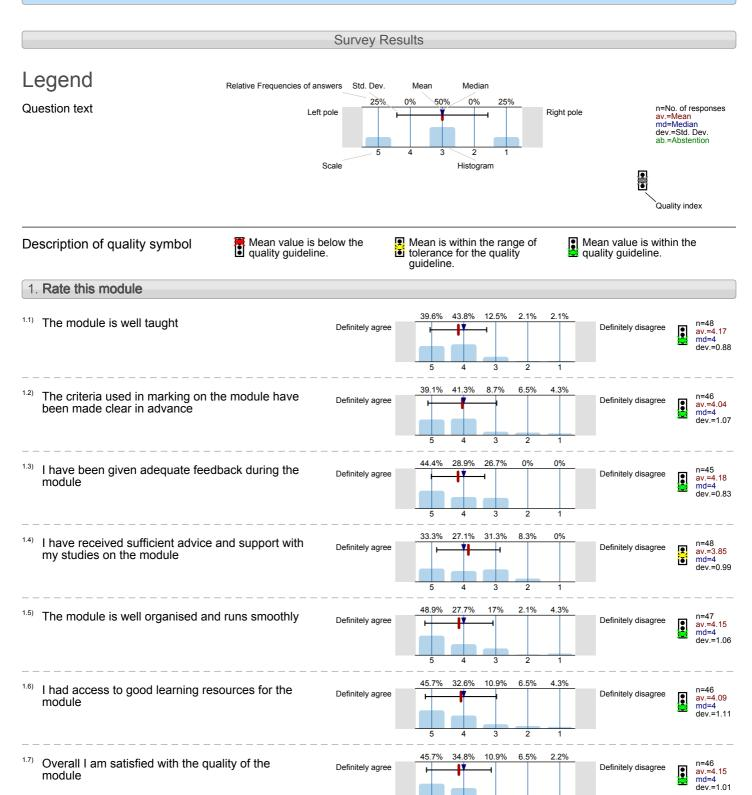


Definitely disagree



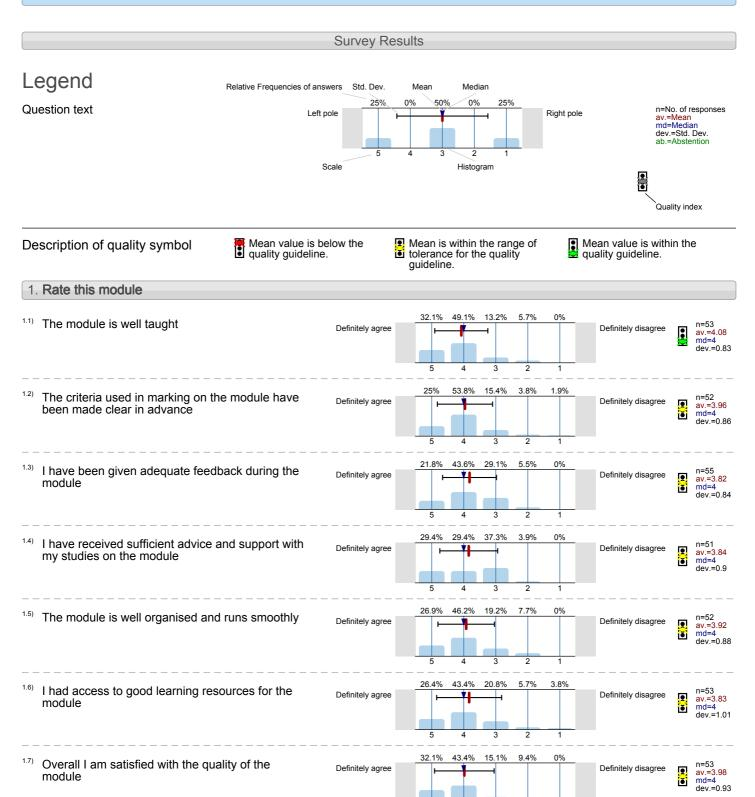
Economics and Finance International Finance (ECOM035) No. of responses = 52 (52%)





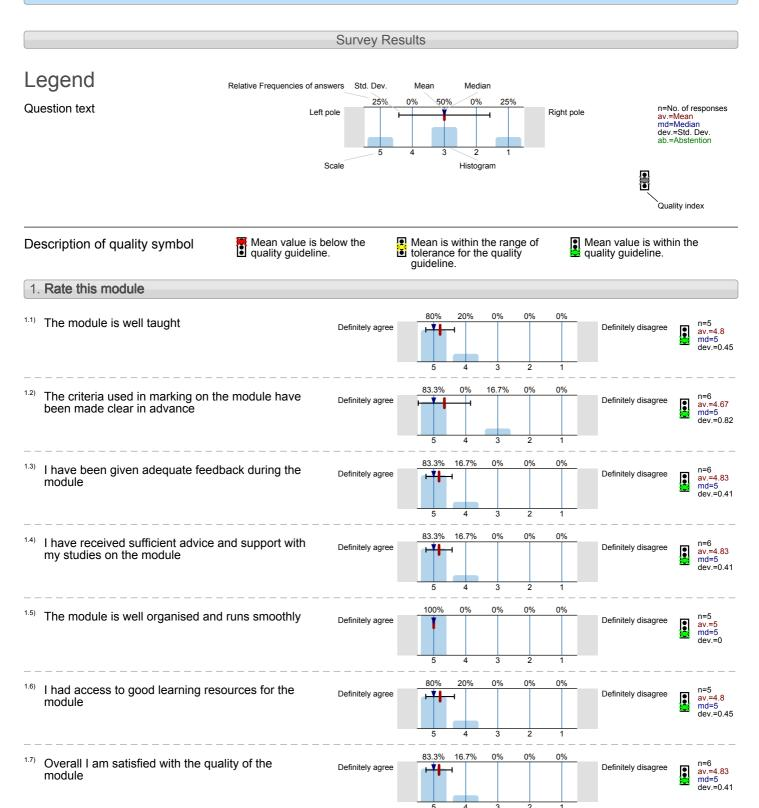
Behavioural Finance (ECOM038) No. of responses = 59 (78.67%)





Economics and Finance Empirical Finance (ECOM042) No. of responses = 6 (66.67%)





Advanced Asset Pricing and Modelling (ECOM044) No. of responses = 42 (56%)



Survey Results Legend Relative Frequencies of answers Median Mean 0% 0% n=No. of responses av.=Mean md=Median dev.=Std. Dev. ab.=Abstention Question text Right pole Left pole Scale Histogram Quality index Mean value is below the Mean is within the range of Mean value is within the Description of quality symbol Mean value is ac quality guideline. tolerance for the quality quality guideline. guideline. 1. Rate this module 73 2% 14 6% 4 9% 0% 1.1) The module is well taught Definitely agree Definitely disagree av.=4.46 md=5 dev.=1.12 41.5% 26.8% 24.4% 0% n=41 av.=3.95 md=4 dev.=1.16 The criteria used in marking on the module have Definitely agree Definitely disagree been made clear in advance ě 22.5% 10% I have been given adequate feedback during the n=40 av.=3.95 md=4 dev.=1.28 Definitely agree Definitely disagree module 26.8% 56.1% 9.8% 0% 7.3% I have received sufficient advice and support with n=41 av.=4.24 md=5 Definitely agree Definitely disagree my studies on the module 61% 19.5% 12.2% 0% 7.3% n=41 av.=4.27 md=5 dev.=1.16 The module is well organised and runs smoothly Definitely agree Definitely disagree 59% 17.9% 10.3% 7.7% 5.1% 1.6) I had access to good learning resources for the n=39 Definitely agree Definitely disagree av.=4.18 md=5 dev.=1.21 module 71.1% 18.4% n=38 av.=4.47 md=5 dev.=1.06 Overall I am satisfied with the quality of the Definitely agree Definitely disagree module

Risk Management for Banking (ECOM055) No. of responses = 187 (53.43%)



Survey Results Legend Relative Frequencies of answers Median Mean 0% 0% n=No. of responses av.=Mean md=Median dev.=Std. Dev. ab.=Abstention Question text Right pole Left pole Scale Histogram Quality index Mean value is below the Mean is within the range of Mean value is within the Description of quality symbol Mean value is be quality guideline. tolerance for the quality quality guideline. guideline. 1. Rate this module 22 1% 5.8% 20.9% 48.3% 2 9% 1.1) The module is well taught n=172 av.=3.78 md=4 dev.=0.94 Definitely agree Definitely disagree 18% 52.3% 0.6% 26.2% n=172 av.=4.01 md=4 dev.=0.78 The criteria used in marking on the module have Definitely agree Definitely disagree been made clear in advance 40.9% 29.9% 6.1% I have been given adequate feedback during the n=164 av.=3.76 md=4 dev.=0.91 Definitely agree Definitely disagree module ĕ 44% 29.5% 6.6% 1.2% 18.7% n=166 av.=3.72 md=4 dev.=0.89 I have received sufficient advice and support with Definitely agree Definitely disagree my studies on the module ě 49.1% 21.6% 2.9% n=171 av.=3.96 md=4 dev.=0.8 The module is well organised and runs smoothly Definitely agree Definitely disagree Õ 27.1% 44 7% 25.9% 2.4% 0% 1.6) I had access to good learning resources for the n=170 Definitely agree Definitely disagree • av.=3.96 md=4 dev.=0.79 module ĕ 22.2% 0.6% n=167 av.=3.83 md=4 dev.=0.88 Overall I am satisfied with the quality of the Definitely agree Definitely disagree • module ě

Economics and Finance Asset Management (ECOM057) No. of responses = 194 (57.74%)



Survey Results Legend Relative Frequencies of answers Median Mean 0% 0% n=No. of responses av.=Mean md=Median dev.=Std. Dev. ab.=Abstention Question text Right pole Left pole Scale Histogram Quality index Mean value is below the quality guideline. Mean is within the range of Mean value is within the Description of quality symbol tolerance for the quality quality guideline. guideline. 1. Rate this module 41.5% 8.8% 0% 0% 1.1) The module is well taught Definitely agree Definitely disagree av.=4.41 md=4 dev.=0.65 46.4% 9.5% 0% 0% n=168 av.=4.35 md=4 dev.=0.65 The criteria used in marking on the module have Definitely agree Definitely disagree been made clear in advance 45.1% 17.9% 0.6% I have been given adequate feedback during the n=173 av.=4.17 md=4 dev.=0.73 Definitely agree Definitely disagree module 40.4% 18.1% 1.2% 0% 40.4% I have received sufficient advice and support with Definitely agree Definitely disagree av.=4.2 md=4 my studies on the module dev = 0.7743.8% 7.7% 0% 0% n=169 av.=4.41 md=4 dev.=0.63 The module is well organised and runs smoothly Definitely agree Definitely disagree 48.5% 41.9% 9% 0.6% 0% n=167 av.=4.38 md=4 dev.=0.67 1.6) I had access to good learning resources for the Definitely agree Definitely disagree module 44.4% 6.9% 0.6% 0% n=160 av.=4.4 md=4 dev.=0.65 Overall I am satisfied with the quality of the Definitely agree Definitely disagree module

Principles of Accounting (ECOM058) No. of responses = 123 (79.87%)



Survey Results Legend Relative Frequencies of answers Median Mean 0% 0% n=No. of responses av.=Mean md=Median dev.=Std. Dev. ab.=Abstention Question text Right pole Left pole Scale Histogram Quality index Mean value is below the Mean is within the range of Mean value is within the Description of quality symbol Mean value is ac quality guideline. tolerance for the quality quality guideline. guideline. 1. Rate this module 68 4% 29.8% 0% 1.8% 0% 1.1) The module is well taught Definitely agree Definitely disagree av.=4.67 md=5 dev.=0.51 64% 29.7% 0.9% 0% n=111 av.=4.57 md=5 dev.=0.64 The criteria used in marking on the module have Definitely agree Definitely disagree H been made clear in advance 36.6% 2.7% I have been given adequate feedback during the n=112 av.=4.43 md=5 dev.=0.73 Definitely agree Definitely disagree module 63% 28.7% 6.5% 1.9% 0% I have received sufficient advice and support with n=108 Definitely agree Definitely disagree av.=4.53 md=5 my studies on the module dev = 0.767.6% 26.1% 5.4% 0.9% 0% n=111 av.=4.6 md=5 dev.=0.64 The module is well organised and runs smoothly Definitely agree Definitely disagree 51.4% 41% 5.7% 1.9% 0% 1.6) I had access to good learning resources for the n=105 Definitely agree Definitely disagree av.=4.42 md=5 dev.=0.69 module 25.5% 71.7% 0% n=106 av.=4.69 md=5 dev.=0.52 Overall I am satisfied with the quality of the Definitely agree Definitely disagree module

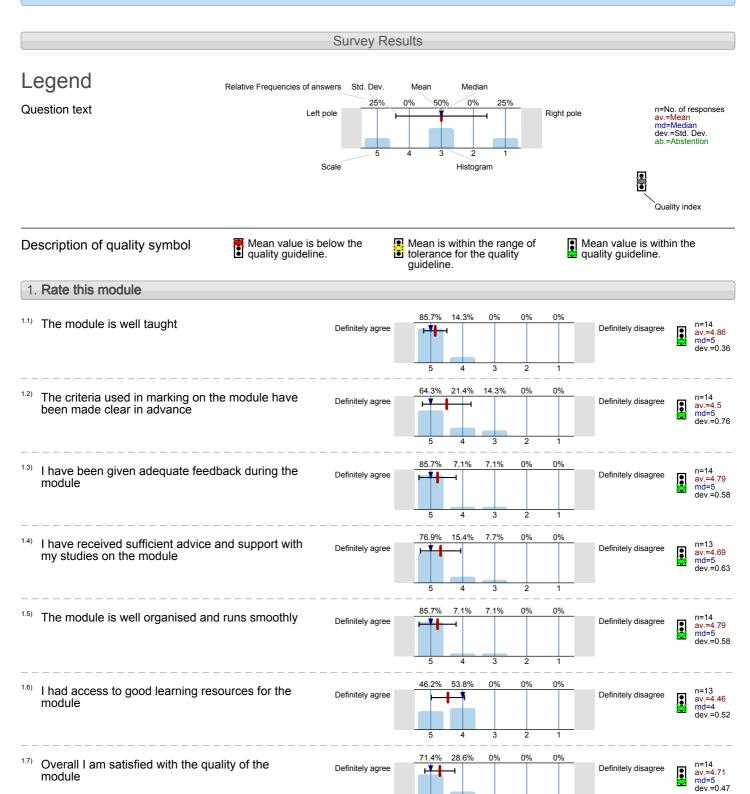
Applied Risk Management (ECOM059) No. of responses = 35 (66.04%)



Survey Results Legend Relative Frequencies of answers Median Mean 0% 0% n=No. of responses av.=Mean md=Median dev.=Std. Dev. ab.=Abstention Question text Right pole Left pole Scale Histogram Quality index Mean value is below the Mean is within the range of Mean value is within the Description of quality symbol Mean value is be quality guideline. tolerance for the quality quality guideline. guideline. 1. Rate this module 37 1% 8.6% 5.7% 48 6% 0% 1.1) The module is well taught n=35 Definitely agree Definitely disagree av.=4.29 md=4 dev.=0.86 42.9% 14.3% 8.6% 0% n=35 av.=4.03 md=4 dev.=0.92 The criteria used in marking on the module have Definitely agree Definitely disagree been made clear in advance 36.4% 27.3% I have been given adequate feedback during the n=33 av.=4.09 md=4 dev.=0.8 Definitely agree Definitely disagree module 40.6% 15.6% 6.3% 0% 37.5% n=32 av.=4.09 md=4 I have received sufficient advice and support with Definitely agree Definitely disagree my studies on the module dev =0.89 37.5% 0% 9.4% 3.1% n=32 av.=4.22 md=4.5 dev.=1.07 The module is well organised and runs smoothly Definitely agree Definitely disagree 39.4% 42.4% 15.2% 3% 0% 1.6) I had access to good learning resources for the n=33 Definitely agree Definitely disagree av.=4.18 md=4 dev.=0.81 module 48.4% 16.1% n=31 av.=4.19 md=4 dev.=0.7 Overall I am satisfied with the quality of the Definitely agree Definitely disagree module

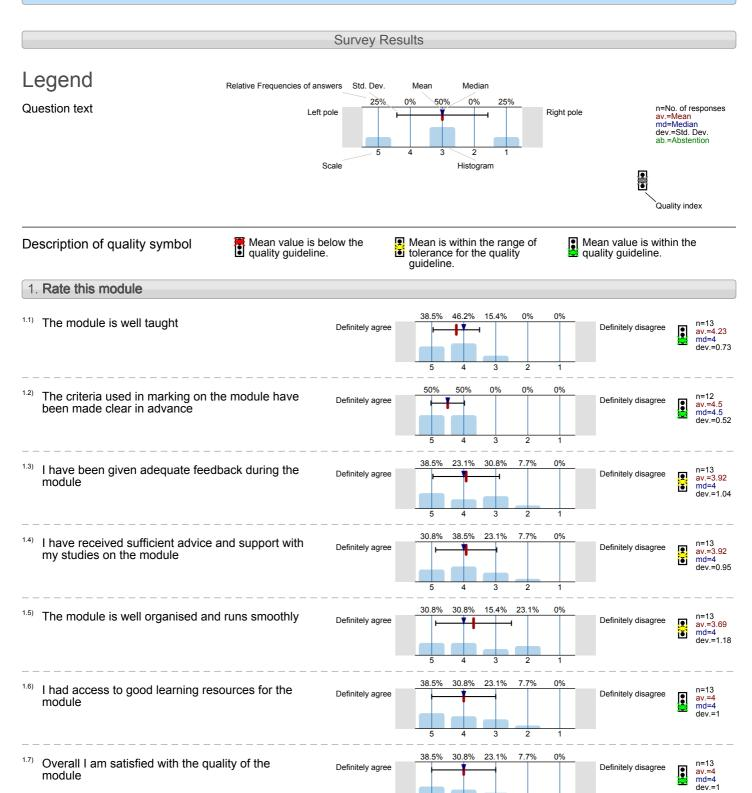
Financial Economics (ECOM061) No. of responses = 15 (100%)





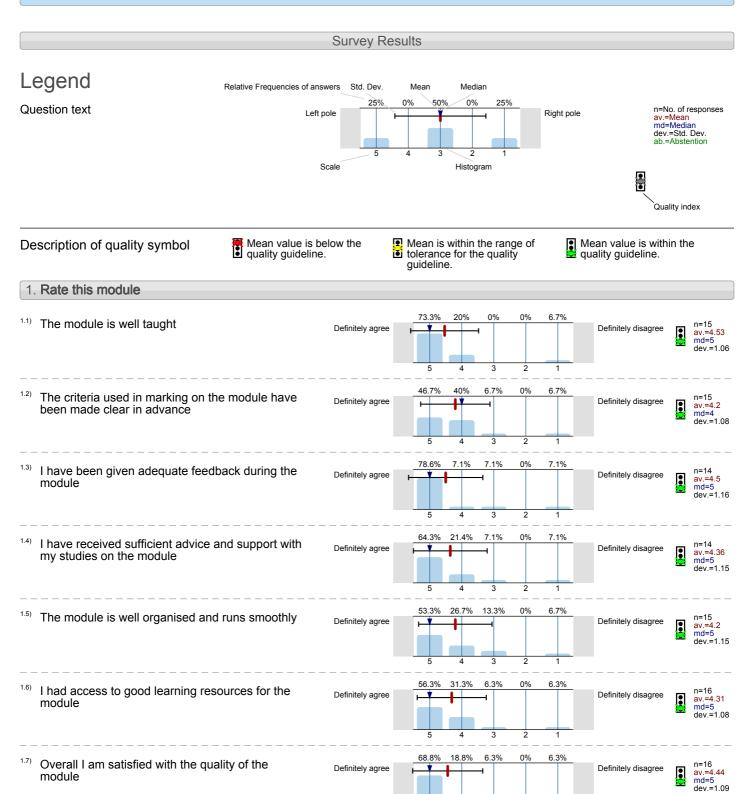
Financial Management (ECOM062) No. of responses = 13 (76.47%)





Applied Future and Options (ECOM064) No. of responses = 16 (47.06%)





Economics and Finance Econometrics C (ECOM067) No. of responses = 14 (87.5%)

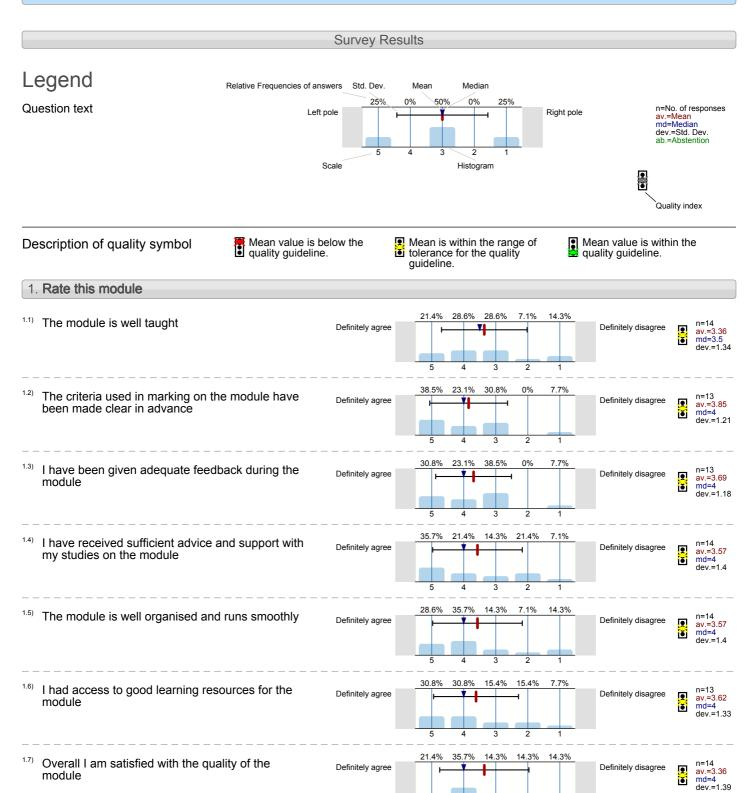
module



Definitely disagree

▣

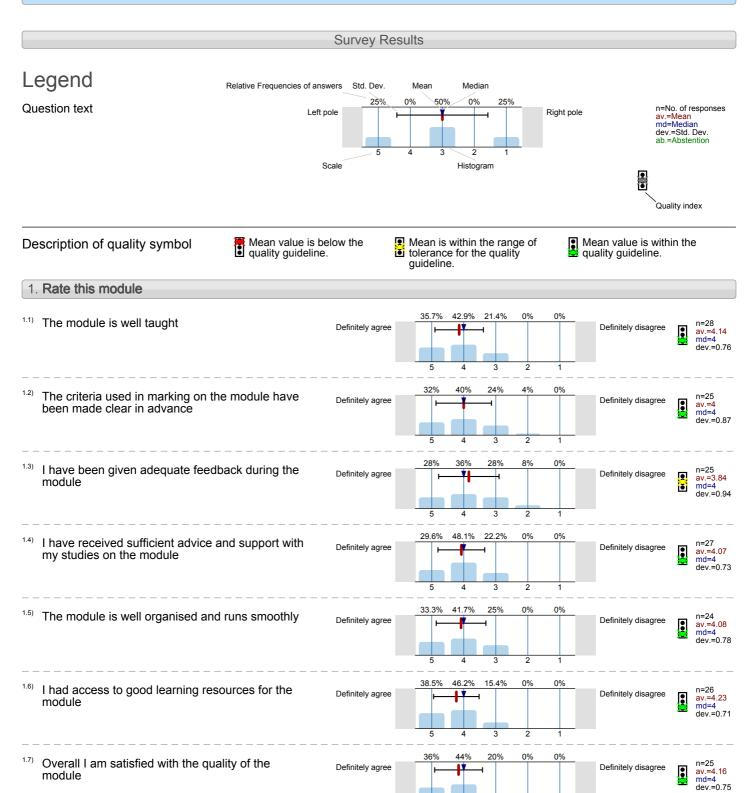
ě



Definitely agree

Economics and Finance Banking Regulation (ECOM069) No. of responses = 29 (59.18%)





Cases in Business Finance (ECOM070) No. of responses = 54 (58.7%)



Survey Results Legend Relative Frequencies of answers Median Mean 0% 0% n=No. of responses av.=Mean md=Median dev.=Std. Dev. ab.=Abstention Question text Right pole Left pole Scale Histogram Quality index Mean value is below the Mean is within the range of Mean value is within the Description of quality symbol Mean value is be quality guideline. tolerance for the quality quality guideline. guideline. 1. Rate this module 22 9% 20.8% 43.8% 8.3% 1.1) The module is well taught Definitely agree Definitely disagree av.=3.65 md=4 dev.=1.12 38.3% 40.4% 12.8% n=47 av.=4.06 md=4 dev.=1.05 The criteria used in marking on the module have Definitely agree Definitely disagree been made clear in advance 23.4% 8.5% I have been given adequate feedback during the n=47 av.=3.85 md=4 dev.=1.04 Definitely agree Definitely disagree module 35.6% 24.4% 4.4% 24.4% 11.1% I have received sufficient advice and support with n=45 av.=3.64 md=4 dev.=1.11 Definitely agree Definitely disagree my studies on the module 31.3% 18.8% 18.8% n=48 av.=3.5 md=4 dev.=1.24 The module is well organised and runs smoothly Definitely agree Definitely disagree Õ 35.6% 35.6% 15.6% 11.1% 2.2% 1.6) I had access to good learning resources for the n=45 av.=3.91 md=4 dev.=1.08 Definitely agree Definitely disagree • module ĕ 28.3% 30.4% 13% n=46 av.=3.57 md=4 dev.=1.13 Overall I am satisfied with the quality of the Definitely agree Definitely disagree ▣ module ě

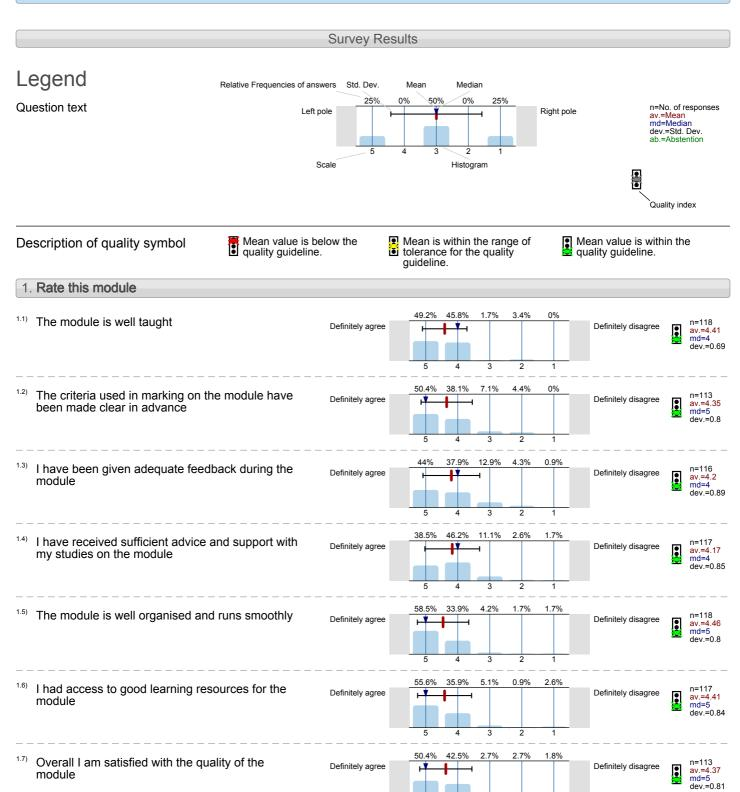
Topics in Applied Finance (ECOM071) No. of responses = 8 (80%)



Survey Results Legend Relative Frequencies of answers Median Mean 0% 0% n=No. of responses av.=Mean md=Median dev.=Std. Dev. ab.=Abstention Question text Right pole Left pole Scale Histogram Quality index Mean value is below the quality guideline. Mean is within the range of Mean value is within the Description of quality symbol tolerance for the quality quality guideline. guideline. 1. Rate this module 66.7% 33.3% 0% 0% 0% 1.1) The module is well taught n=6 Definitely agree Definitely disagree av.=4.67 md=5 dev.=0.52 14.3% 42.9% 0% 0% n=7 av.=4 md=4 dev.=1 The criteria used in marking on the module have Definitely agree Definitely disagree been made clear in advance 33.3% 16.7% I have been given adequate feedback during the n=6 av.=3.67 md=3.5 dev.=1.21 Definitely agree Definitely disagree module 28.6% 28.6% 14.3% 0% 28.6% I have received sufficient advice and support with n=7 av.=3.71 md=4 dev.=1.11 Definitely agree Definitely disagree my studies on the module 28.6% 42.9% 14.3% 14.3% n=7 av.=3.86 md=4 dev.=1.07 The module is well organised and runs smoothly Definitely agree Definitely disagree Õ 50% 33.3% 16.7% 0% 0% 1.6) I had access to good learning resources for the n=6 Definitely agree Definitely disagree av.=4.33 md=4.5 dev.=0.82 module 12.5% 62.5% n=8 av.=4.5 md=5 dev.=0.76 Overall I am satisfied with the quality of the Definitely agree Definitely disagree module

Economics and Finance Bond Market Strategies (ECOM074) No. of responses = 127 (56.95%)





Alternative Investments (ECOM076) No. of responses = 70 (62.5%)



Survey Results Legend Relative Frequencies of answers Median Mean 0% 0% n=No. of responses av.=Mean md=Median dev.=Std. Dev. ab.=Abstention Question text Right pole Left pole Scale Histogram Quality index Mean value is below the Mean is within the range of Mean value is within the Description of quality symbol Mean value is be quality guideline. tolerance for the quality quality guideline. guideline. 1. Rate this module 56.7% 9% 1.1) The module is well taught n=67 Definitely agree Definitely disagree av.=4.15 md=4 dev.=0.76 44.6% 10.8% 0% n=65 av.=4.2 md=4 dev.=0.81 The criteria used in marking on the module have Definitely agree Definitely disagree been made clear in advance 51.6% 20.3% I have been given adequate feedback during the n=64 av.=3.94 md=4 dev.=0.79 Definitely agree Definitely disagree module 47% 12.1% 6.1% 1.5% 33.3% n=66 av.=4.05 md=4 I have received sufficient advice and support with Definitely agree Definitely disagree my studies on the module dev = 0.9250.8% 9.5% 4.8% n=63 av.=4.16 md=4 dev.=0.79 The module is well organised and runs smoothly Definitely agree Definitely disagree 34.4% 46.9% 10.9% 4.7% 3.1% 1.6) I had access to good learning resources for the n=64 Definitely agree Definitely disagree av.=4.05 md=4 dev.=0.97 module 13.6% n=66 av.=4 md=4 dev.=0.86 Overall I am satisfied with the quality of the Definitely agree Definitely disagree module

Valuation and Private Equity (ECOM077) No. of responses = 64 (60.95%)

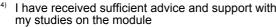


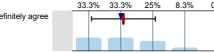
Survey Results Legend Relative Frequencies of answers Median Mean 0% 0% n=No. of responses av.=Mean md=Median dev.=Std. Dev. ab.=Abstention Question text Right pole Left pole Scale Histogram Quality index Mean value is below the Mean is within the range of Mean value is within the Description of quality symbol Mean value is ac quality guideline. tolerance for the quality quality guideline. guideline. 1. Rate this module 67.8% 27 1% 5 1% 0% 0% 1.1) The module is well taught n=59 Definitely agree Definitely disagree av.=4.63 md=5 dev.=0.58 25.9% 65.5% 8.6% 0% 0% n=58 av.=4.57 md=5 dev.=0.65 The criteria used in marking on the module have Definitely agree Definitely disagree Ţ been made clear in advance 13% 0% 0% I have been given adequate feedback during the n=54 av.=4.41 md=5 dev.=0.71 Definitely agree Definitely disagree module 39.6% 56.6% 3.8% 0% 0% n=53 av.=4.53 md=5 I have received sufficient advice and support with Definitely agree Definitely disagree my studies on the module dev = 0.5868.4% 24.6% 5.3% 1.8% 0% n=57 av.=4.6 md=5 dev.=0.68 The module is well organised and runs smoothly Definitely agree Definitely disagree 68.6% 27.5% 3.9% 0% 0% 1.6) I had access to good learning resources for the n=51 Definitely agree Definitely disagree av.=4.65 md=5 dev.=0.56 module 78.6% 17.9% 0% n=56 av.=4.75 md=5 dev.=0.51 Overall I am satisfied with the quality of the Definitely agree Definitely disagree module

Applied Wealth Management (ECOM079) No. of responses = 12 (46.15%)

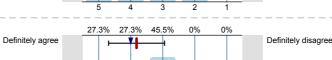


Survey Results Legend Relative Frequencies of answers Median Mean 0% 0% n=No. of responses av.=Mean md=Median dev.=Std. Dev. ab.=Abstention Question text Right pole Left pole Scale Histogram Quality index Mean value is below the Mean is within the range of Mean value is within the Description of quality symbol Mean value is be quality guideline. tolerance for the quality quality guideline. guideline. 1. Rate this module 36.4% 36.4% 9 1% 0% 1.1) The module is well taught n=11 av.=3.64 md=4 dev.=0.92 Definitely agree Definitely disagree 36.4% 36.4% 0% 0% 27.3% n=11 av.=3.91 md=4 dev.=0.83 The criteria used in marking on the module have Definitely agree Definitely disagree been made clear in advance ě 41.7% 33.3% I have been given adequate feedback during the n=12 av.=3.92 md=4 dev.=0.79 Definitely agree Definitely disagree module 33.3% 25% 8.3% 0% 33.3% I have received sufficient advice and support with n=12 av.=3.92 md=4 dev.=1 Definitely agree Definitely disagree





The module is well organised and runs smoothly

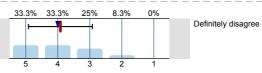




Õ

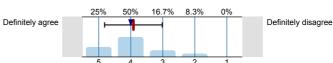
I had access to good learning resources for the







Overall I am satisfied with the quality of the module



n=12 av.=3.92 md=4 dev.=0.9 ▣ ě

1.6)

module