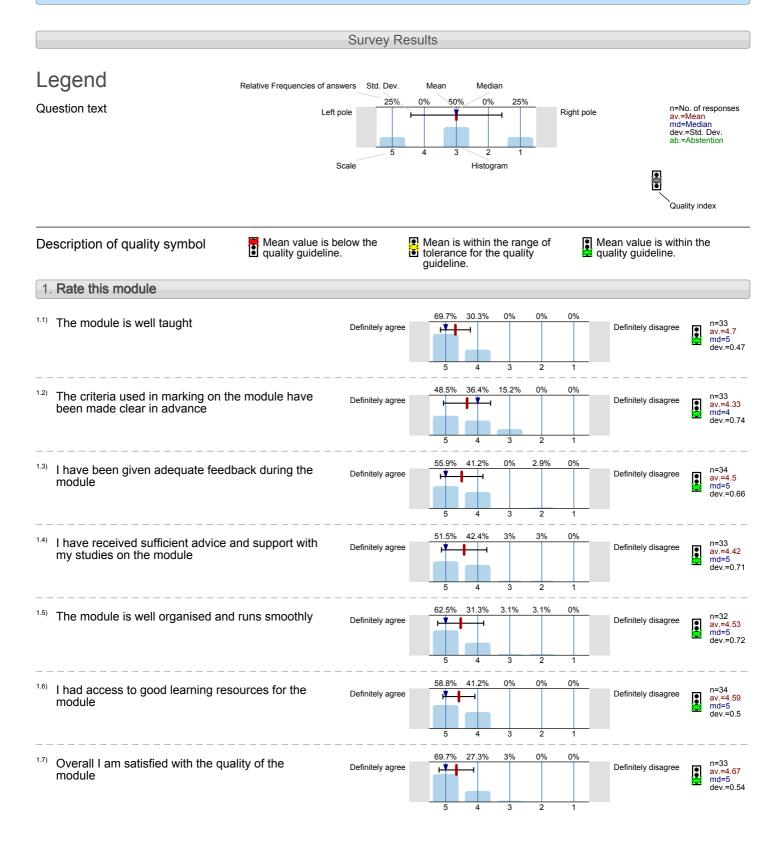
An Independent Geographical Study (GEG6000) No. of responses = 29 (25.66%)



#### Survey Results Legend Relative Frequencies of answers Median Mean 0% 0% n=No. of responses av.=Mean md=Median dev.=Std. Dev. ab.=Abstention Question text Right pole Left pole Scale Histogram Quality index Mean value is below the Mean is within the range of Mean value is within the Description of quality symbol Mean value is ac quality guideline. tolerance for the quality quality guideline. guideline. 1. Rate this module 63% 22 2% 7 4% 0% 1.1) The module is well taught n=27 Definitely agree Definitely disagree av.=4.41 md=5 dev.=0.93 28.6% 60.7% 3.6% 0% n=28 av.=4.46 md=5 dev.=0.79 The criteria used in marking on the module have Definitely agree Definitely disagree been made clear in advance I have been given adequate feedback during the n=28 av.=4.5 md=5 dev.=0.88 Definitely agree Definitely disagree module 14.3% 10.7% 3.6% 0% 71.4% n=28 av.=4.54 md=5 I have received sufficient advice and support with Definitely agree Definitely disagree my studies on the module dev = 0.8470.4% 18.5% 3.7% 7.4% n=27 av.=4.52 md=5 dev.=0.89 The module is well organised and runs smoothly Definitely agree Definitely disagree 42.9% 42.9% 10.7% 0% 3.6% I had access to good learning resources for the n=28 Definitely agree Definitely disagree av.=4.21 md=4 dev.=0.92 module 60.7% 17.9% 10.7% 10.7% n=28 av.=4.29 md=5 dev.=1.05 Overall I am satisfied with the quality of the Definitely agree Definitely disagree module


Gender and Development (GEG6101) No. of responses = 34 (70.83%)





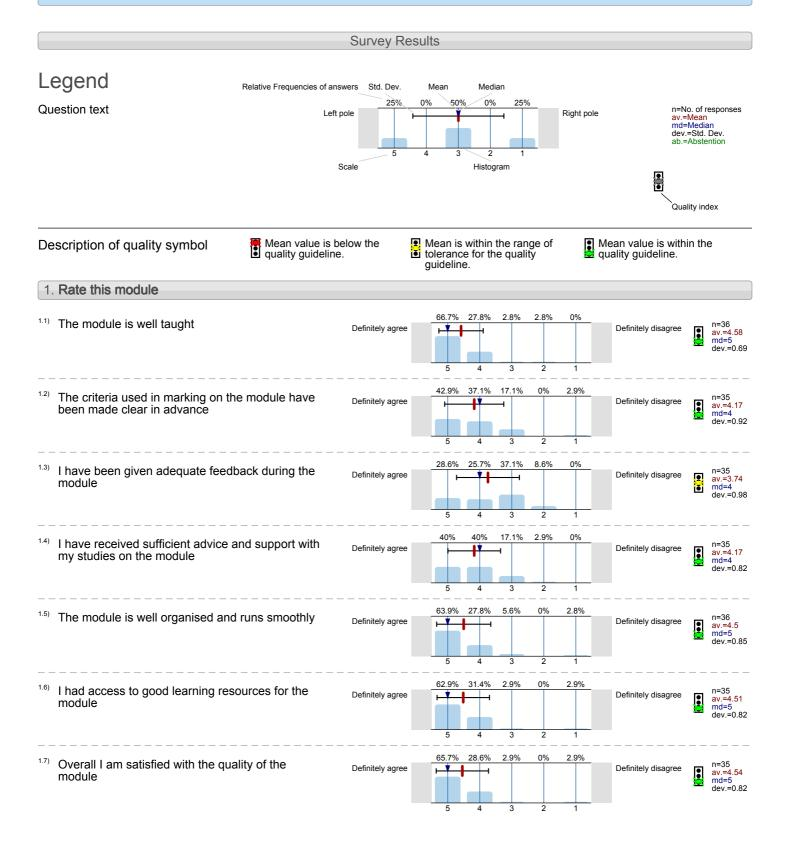
## School of Geography Geography, Identity, Belonging (GEG6104) No. of responses = 15 (75%)





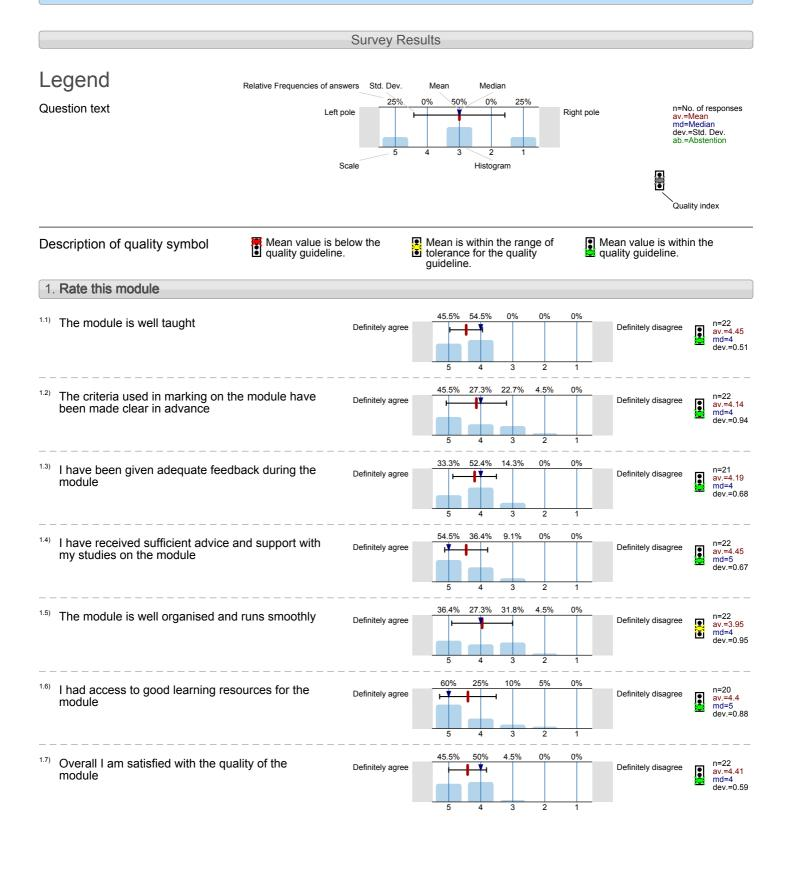
Globalisation and Regional Development (GEG6121) No. of responses = 36 (69.23%)





Boston Reworked: The Making of a North American City (GEG6125) No. of responses = 22 (91.67%)





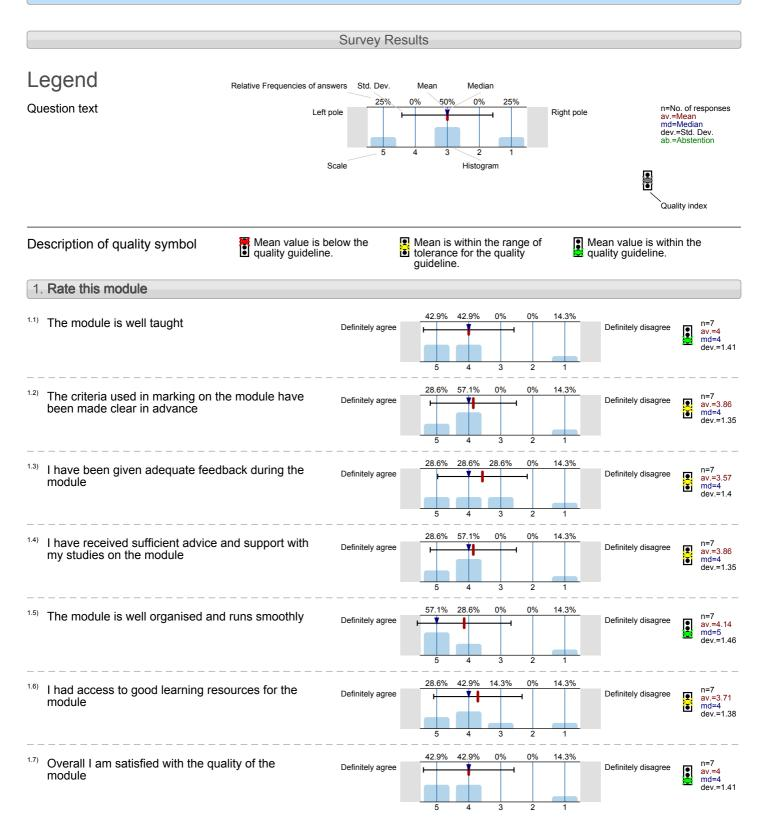
Geography, Architecture and the City (GEG6126) No. of responses = 20 (41.67%)



#### Survey Results Legend Relative Frequencies of answers Median Mean 0% 0% n=No. of responses av.=Mean md=Median dev.=Std. Dev. ab.=Abstention Question text Right pole Left pole Scale Histogram Quality index Mean value is below the Mean is within the range of Mean value is within the Description of quality symbol Mean value is be quality guideline. tolerance for the quality quality guideline. guideline. 1. Rate this module 36.8% 21 1% 0% 0% 1.1) The module is well taught Definitely agree Definitely disagree av.=4.21 md=4 dev.=0.79 36.8% 21.1% 0% n=19 av.=4.21 md=4 dev.=0.79 The criteria used in marking on the module have Definitely agree Definitely disagree been made clear in advance 36.8% 0% 0% I have been given adequate feedback during the n=19 av.=4.63 md=5 dev.=0.5 Definitely agree Definitely disagree module 21.1% 10.5% 0% 0% 68.4% I have received sufficient advice and support with n=19 av.=4.58 md=5 Definitely agree Definitely disagree my studies on the module dev = 0.6936.8% 36.8% 26.3% 0% 0% n=19 av.=4.11 md=4 dev.=0.81 The module is well organised and runs smoothly Definitely agree Definitely disagree 42.1% 42.1% 15.8% 0% 0% I had access to good learning resources for the n=19 Definitely agree Definitely disagree av.=4.26 md=4 dev.=0.73 module 31.6% 26.3% n=19 av.=4.16 md=4 dev.=0.83 Overall I am satisfied with the quality of the Definitely agree Definitely disagree module

## School of Geography Geographies of Nature (GEG6128) No. of responses = 7 (38.89%)





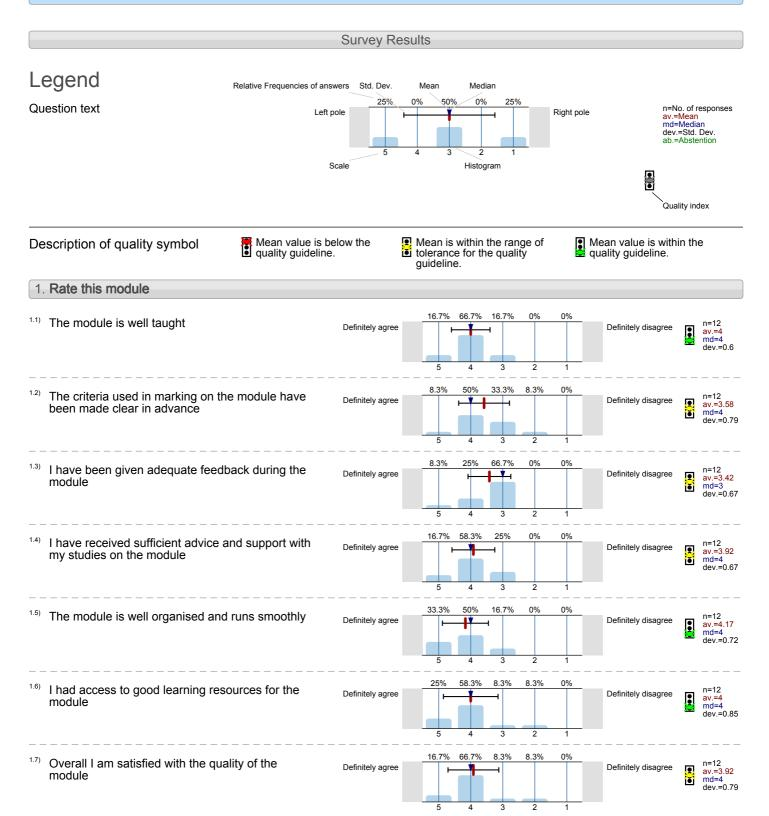
Contemporary India: Politics, society and the economy (GEG6129) No. of responses = 40 (63.49%)



#### Survey Results Legend Relative Frequencies of answers Median Mean 0% 0% n=No. of responses av.=Mean md=Median dev.=Std. Dev. ab.=Abstention Question text Right pole Left pole Scale Histogram Quality index Mean value is below the Mean is within the range of Mean value is within the Description of quality symbol Mean value is be quality guideline. tolerance for the quality quality guideline. guideline. 1. Rate this module 85% 12.5% 2.5% 0% 0% 1.1) The module is well taught Definitely agree Definitely disagree av.=4.83 md=5 dev.=0.45 17.5% 0% n=40 av.=4.65 md=5 dev.=0.7 The criteria used in marking on the module have Definitely agree Definitely disagree been made clear in advance 10% 2.5% I have been given adequate feedback during the n=40 av.=4.48 md=5 dev.=0.78 Definitely agree Definitely disagree module 2.5% 75% 17.5% 5% 0% n=40 av.=4.65 md=5 I have received sufficient advice and support with Definitely agree Definitely disagree my studies on the module dev = 0.772.5% 25% 2.5% 0% 0% n=40 av.=4.7 md=5 dev.=0.52 The module is well organised and runs smoothly Definitely agree Definitely disagree 76.9% 15.4% 7 7% 0% 0% 1.6) I had access to good learning resources for the n=39 Definitely agree Definitely disagree av.=4.69 md=5 dev.=0.61 module 82.5% 15% 0% n=40 av.=4.8 md=5 dev.=0.46 Overall I am satisfied with the quality of the Definitely agree Definitely disagree : module

## School of Geography Cold Environments (GEG6202) No. of responses = 12 (42.86%)





Science and Politics of Climate Change (GEG6214) No. of responses = 15 (35.71%)



#### Survey Results Legend Relative Frequencies of answers Median Mean 0% 0% n=No. of responses av.=Mean md=Median dev.=Std. Dev. ab.=Abstention Question text Right pole Left pole Scale Histogram Quality index Mean value is below the quality guideline. Mean is within the range of Mean value is within the Description of quality symbol tolerance for the quality quality guideline. guideline. 1. Rate this module 46 7% 20% 20% 6.7% 1.1) The module is well taught Definitely agree Definitely disagree av.=3.27 md=4 dev.=1.1 26.7% 13.3% 33.3% 6.7% 20% n=15 av.=3.47 md=4 dev.=1.51 The criteria used in marking on the module have Definitely agree Definitely disagree been made clear in advance ĕ 40% I have been given adequate feedback during the n=15 av.=2.47 md=3 dev.=0.99 Definitely agree Definitely disagree module 26.7% 26.7% 13.3% 0% 33.3% I have received sufficient advice and support with n=15 av.=2.67 md=3 dev.=1.05 Definitely agree Definitely disagree my studies on the module 13.3% 33.3% 26.7% n=15 av.=2.47 md=2 dev.=1.36 The module is well organised and runs smoothly Definitely agree Definitely disagree 13.3% 66.7% 6.7% 0% 13.3% I had access to good learning resources for the n=15 av.=3.67 md=4 dev.=1.18 Definitely agree Definitely disagree • module ĕ 26.7% 26.7% n=15 av.=2.6 md=3 dev.=1.12 Overall I am satisfied with the quality of the Definitely agree Definitely disagree module 3

Integrated Catchment Management (GEG6218) No. of responses = 21 (65.63%)



#### Survey Results Legend Relative Frequencies of answers Median Mean 0% 0% n=No. of responses av.=Mean md=Median dev.=Std. Dev. ab.=Abstention Question text Right pole Left pole Scale Histogram Quality index Mean value is below the quality guideline. Mean is within the range of Mean value is within the Description of quality symbol tolerance for the quality quality guideline. guideline. 1. Rate this module 28.6% 9.5% 0% 57 1% 4 8% 1.1) The module is well taught n=21 av.=4.33 md=5 dev.=1.02 Definitely agree Definitely disagree 38.1% 14.3% 0% n=21 av.=4.19 md=4 dev.=0.87 The criteria used in marking on the module have Definitely agree Definitely disagree been made clear in advance 38.1% 9.5% I have been given adequate feedback during the n=21 av.=4 md=4 dev.=1.05 Definitely agree Definitely disagree module 33.3% 14.3% 14.3% 0% 38.1% I have received sufficient advice and support with n=21 av.=3.95 md=4 dev.=1.07 Definitely agree Definitely disagree my studies on the module 33.3% 19% 0% 0% n=21 av.=4.29 md=4 dev.=0.78 The module is well organised and runs smoothly Definitely agree Definitely disagree 40% 40% 15% 5% 0% I had access to good learning resources for the n=20 Definitely agree Definitely disagree av.=4.15 md=4 dev.=0.88 module 19% 52.4% 19% 9.5% n=21 av.=4.14 md=5 dev.=1.06 Overall I am satisfied with the quality of the Definitely agree Definitely disagree H module

Alpine Environments: Physical Processes in the NZ Southern Alps (GEG6220) No. of responses = 14 (56%)



