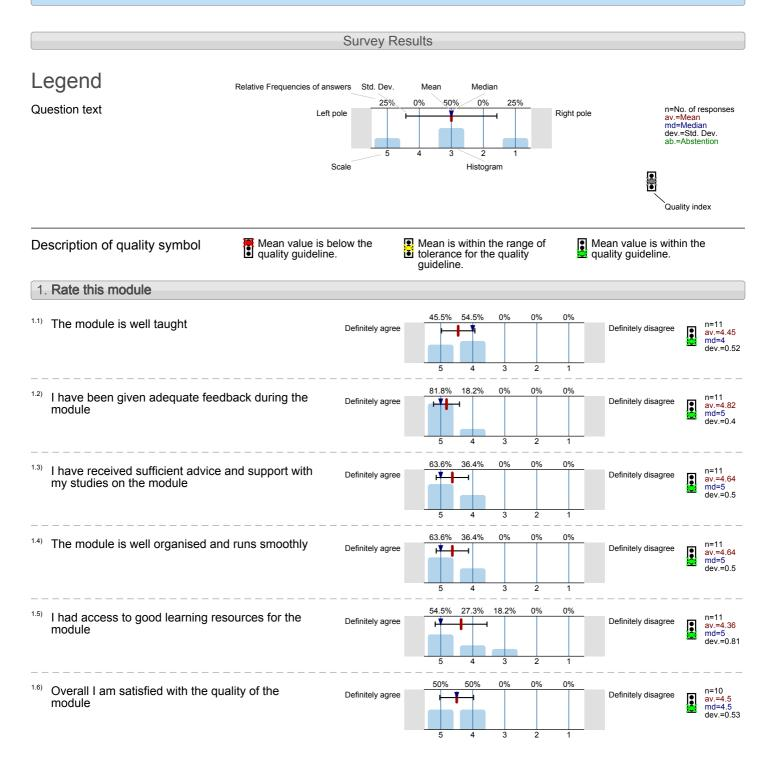
Language Centre English through Literature (ELS024/NCB) No. of responses = 10 (47.62%)



		Survey Res	ults							
Legend Question text	Relative Frequencies of ar	t pole	Mean 0% 50% 4 3	Medi 0% 2 Histog	25%	<u>,</u>	Right pole		n=No. of av.=Mea nd=Mec dev.=Stc ab.=Abs	ian . Dev. ention
Description of quality symbol	Mean value is I quality guidelin	e.	Mean is tolerance guideline	e for th	the ran le quali	ge of ty	•	Mean value is w quality guideline	vithin tl	ne
1. Rate this module										
^{1.1)} The module is well taught		Definitely agree	90%	10%	0%	0%	0%	Definitely disagr	ee	n=10 av.=4.9 md=5 dev.=0.32
^{1.2)} I have been given adequate fee module	dback during the	Definitely agree	5	4	3	2	1	Definitely disagr	ee	n=10 av.=4.5 md=5 dev.=0.85
^{1.3)} I have received sufficient advice my studies on the module	and support with	Definitely agree	 70%	4 20%	3	2	0%	Definitely disagr	ee	n=10 av.=4.6 md=5 dev.=0.7
^{1.4)} The module is well organised ar	nd runs smoothly	Definitely agree	88.9%	11.1%	0%	0%	0%	Definitely disagr	ee e	n=9 av.=4.89 md=5 dev.=0.33
^{1.5)} I had access to good learning re module	esources for the	Definitely agree	5 90%	4	3	2	1	Definitely disagr	ee	n=10 av.=4.9 md=5 dev.=0.32
^{1.6)} Overall I am satisfied with the que module	uality of the	Definitely agree		 11.1%	 0% 	2	0%	Definitely disagr	ee	n=9 av.=4.89 md=5 dev.=0.33

Language Centre Effective Presentation Skills (ELS102/NCB) No. of responses = 11 (30.56%)





School of Languages, Linguistics and Film Engaging Critically with Writing (ELS4001) No. of responses = 8 (88.89%)



Survey Results Legend Relative Frequencies of answers Std. Dev Median Mean 0% 0% 25% 50% 25% n=No. of responses av.=Mean md=Median dev.=Std. Dev. ab.=Abstention Question text Right pole Left pole Scale Histogram . Quality index Mean value is below the quality guideline. Mean is within the range of Mean value is within the Description of quality symbol tolerance for the quality Ĩ quality guideline. guideline. 1. Rate this module 100% 0% 0% 0% 0% ^{1.1)} The module is well taught n=8 Definitely agree Definitely disagree : av.=5 md=5 dev.=0 3 2 5 4 1 0% 50% 50% 0% 0% 1.2) n=8 av.=4.5 md=4.5 dev.=0.53 The criteria used in marking on the module have Definitely agree Definitely disagree • been made clear in advance 2 4 3 100% 0% 0% 0% 0% 1.3) I have been given adequate feedback during the n=8 av.=5 md=5 dev.=0 Definitely agree Definitely disagree • module 5 4 3 2 1 0% 0% 75% 25% 0% 1.4) I have received sufficient advice and support with n=8 av.=4.75 md=5 Definitely agree Definitely disagree TH : my studies on the module dev =0.46 5 3 2 4 1 75% 25% 0% 0% 0% 1.5) n=8 av.=4.75 md=5 dev.=0.46 The module is well organised and runs smoothly Definitely agree Definitely disagree ł : 5 3 2 87.5% 12.5% 0% 0% 0% 1.6) I had access to good learning resources for the n=8 Definitely agree Definitely disagree av.=4.88 md=5 dev.=0.35 H. • module 5 3 2 75% 0% 0% 25% 0% 1.7) n=8 av.=4.75 md=5 dev.=0.46 Overall I am satisfied with the quality of the Definitely agree H Definitely disagree • module

School of Languages, Linguistics and Film Exploring Spoken English (ELS4002) No. of responses = 11 (61.11%)

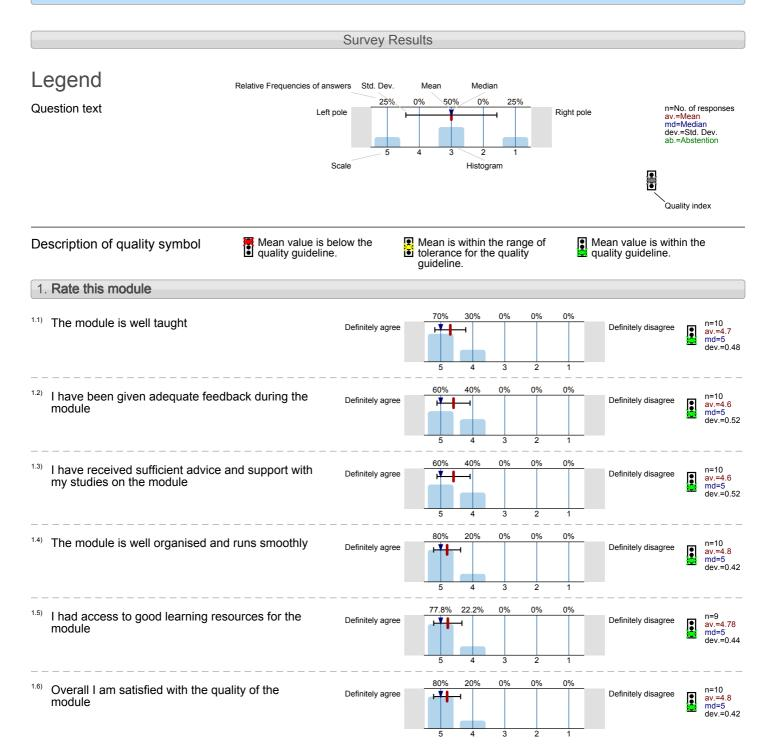


		Survey R	esults						
Legend Question text	Relative Frequencies of an	25%	Mean 0% 50% 4 3	2	25%	Right pole	av m de	=No. of /.=Mear d=Medi ev.=Std.).=Abste	an Dev.
Description of quality symbol	Mean value is t	Scale	Mean is	Histogram	range of		fean value is wi uality guideline.	uality in	
1. Rate this module			guidelin						
^{1.1)} The module is well taught		Definitely agree	63.6%	36.4% 0%		0%	Definitely disagree	•	n=11 av.=4.64 md=5 dev.=0.5
^{1.2)} The criteria used in marking on been made clear in advance	the module have	Definitely agree		27.3% 18.2	2% 9.1%	0%	Definitely disagree	e	n=11 av.=4.09 md=4 dev.=1.04
^{1.3)} I have been given adequate fee module	dback during the	Definitely agree	54.5%	36.4% 9.1 4 3		0%	Definitely disagree	e 💽	n=11 av.=4.45 md=5 dev.=0.69
^{1.4)} I have received sufficient advice my studies on the module	and support with	Definitely agree		63.6% 0%		0%	Definitely disagree	e 🚺	n=11 av.=4.36 md=4 dev.=0.5
^{1.5)} The module is well organised ar	nd runs smoothly	Definitely agree		27.3% 18.2		0%	Definitely disagree	e .	n=11 av.=4.36 md=5 dev.=0.81
^{1.6)} I had access to good learning re module	esources for the	Definitely agree	54.5%	36.4% 9.1 4 3		0%	Definitely disagree	e .	n=11 av.=4.45 md=5 dev.=0.69
^{1.7)} Overall I am satisfied with the que module	uality of the	Definitely agree		27.3% 9.1	2	0%	Definitely disagree	e	n=11 av.=4.55 md=5 dev.=0.69

Language Centre

Improve Your Listening and Speaking: English Pronunciation Skills (ELS4003/NCB) No. of responses = 10 (35.71%)





Language Centre Higher-Further French (LLU015) No. of responses = 11 (157.14%)



		Survey R	esults						
Legend Question text	Relative Frequencies of ar	Mean Median 0% 50% 0% 25% 4 3 2 1			Right pole		n=No. of responses av.=Mean md=Median dev.=Std. Dev. ab.=Abstention		
		Scale		Histogra	im			Quality ir	ldex
Description of quality symbol	Mean value is l quality guidelin	below the le.	Mean is toleranc guidelin	e for the	ne range o quality	of	Mean value is w quality guideline	vithin th e.	10
1. Rate this module									
^{1.1)} The module is well taught		Definitely agree	44.4%	44.4%	0% 11. ⁻ H 3 2		Definitely disagr	ee	n=9 av.=4.22 md=4 dev.=0.97
^{1.2)} The criteria used in marking on been made clear in advance	the module have	Definitely agree	30%	60%	10% 09 3 2		Definitely disagr	ee	n=10 av.=4.2 md=4 dev.=0.63
^{1.3)} I have been given adequate fee module	dback during the	Definitely agree		33.3%	44.4% 09 1 3 2		Definitely disagr	ee 💽	n=9 av.=3.78 md=4 dev.=0.83
^{1.4)} I have received sufficient advice my studies on the module	and support with	Definitely agree	30%	20%	50% 0%		Definitely disagr	ee 💽	n=10 av.=3.8 md=3.5 dev.=0.92
^{1.5)} The module is well organised ar	nd runs smoothly	Definitely agree	50%	40%	10% 09 3 2		Definitely disagr	ee	n=10 av.=4.4 md=4.5 dev.=0.7
^{1.6)} I had access to good learning re module	esources for the	Definitely agree		22.2%	0% 11. ⁻ 3 2		Definitely disagr	ee	n=9 av.=4.44 md=5 dev.=1.01
^{1.7)} Overall I am satisfied with the que module	uality of the	Definitely agree	e 60%	30%	0% 0% 		Definitely disagr	ee	n=10 av:=4.3 md=5 dev.=1.25

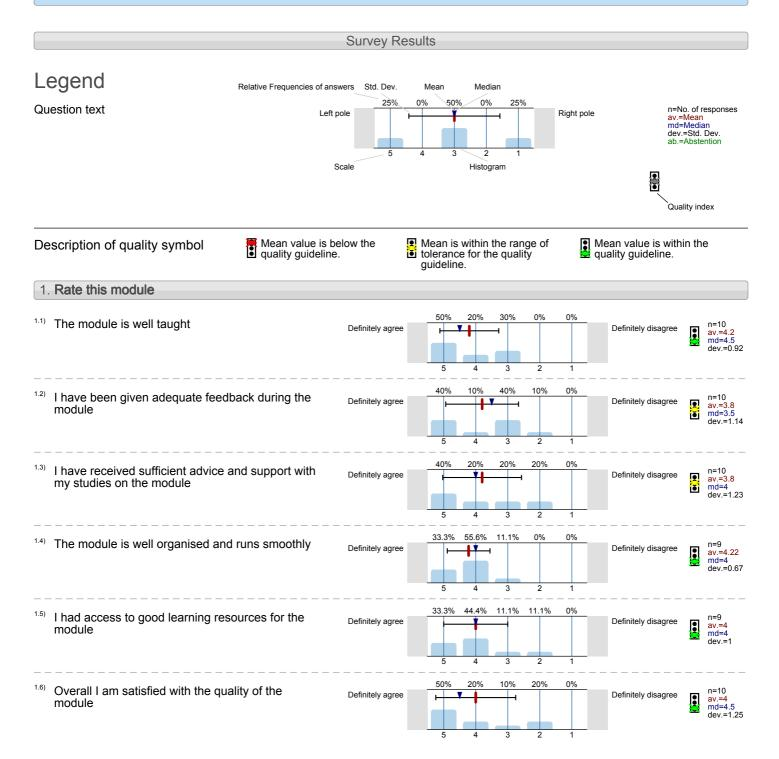
School of Languages, Linguistics and Film Beginners' Japanese I (LLU141) No. of responses = 6 (100%)



		Survey Re	esults							
Legend Question text	Relative Frequencies of an	t pole 5 Scale	Mean 0% 509 4 3	Medi 6 0% 2 Histog	25% 		Right pole		No. of . =Mea i d=Medi w.=Std b.=Abst	an . Dev. ention
Description of quality symbol	Mean value is l quality guidelin	below the e.	Mean is toleranc guidelin	e for th	the rang e quality	e of		Mean value is wi quality guideline.	hin th	ie
1. Rate this module										
^{1.1)} The module is well taught		Definitely agree	83.3%	16.7% H	0%	0%	0%	Definitely disagree		n=6 av.=4.83 md=5 dev.=0.41
^{1.2)} The criteria used in marking on been made clear in advance	the module have	Definitely agree	83.3%	 0% 4	16.7%	2	0%	Definitely disagree	÷ []	n=6 av.=4.67 md=5 dev.=0.82
^{1.3)} I have been given adequate fee module	dback during the	— — — — — — — — — — — — — — — — — — —		33.3%	 	2	 	Definitely disagree	÷ []	n=6 av.=4.67 md=5 dev.=0.52
^{1.4)} I have received sufficient advice my studies on the module	e and support with	Definitely agree	66.7%		 0% 3	2	0%	Definitely disagree		n=6 av.=4.67 md=5 dev.=0.52
^{1.5)} The module is well organised an	nd runs smoothly	Definitely agree	50%	50%	 0% 	2	 	Definitely disagree		n=6 av.=4.5 md=4.5 dev.=0.55
^{1.6)} I had access to good learning re module	esources for the	Definitely agree		16.7%		2	0%	Definitely disagree		n=6 av.=4.5 md=5 dev.=0.84
^{1.7)} Overall I am satisfied with the q module	uality of the	Definitely agree	100%	0%	 0% 3	0%	0%	Definitely disagree		n=6 av.=5 md=5 dev.=0

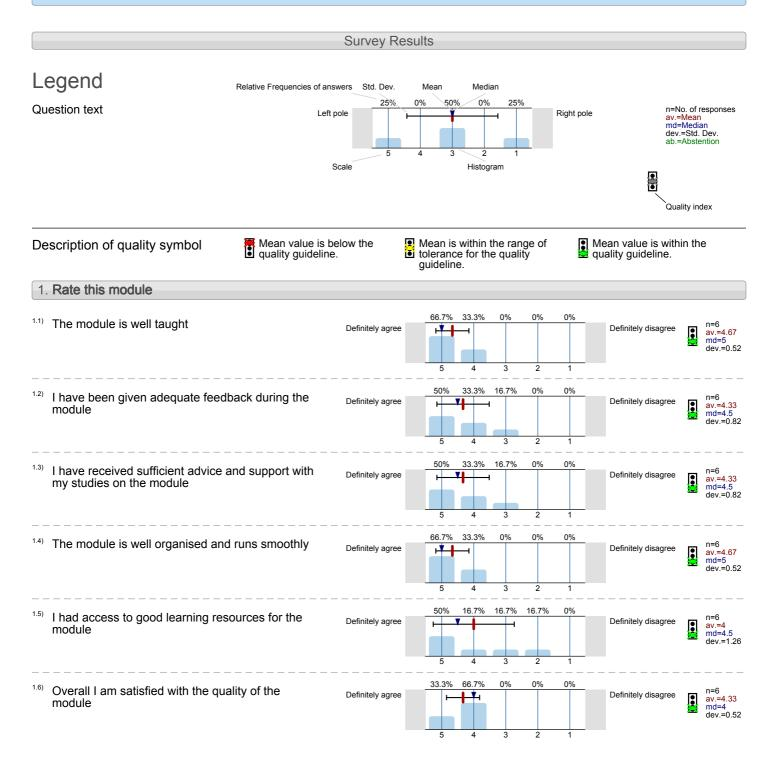
Language Centre Advanced French (LLU513/NCB) No. of responses = 10 (0%)





Language Centre Higher-Further French (LLU515/NCB) No. of responses = 6 (66.67%)





Language Centre Higher-Further German (LLU535/NCB) No. of responses = 6 (120%)



		Survey Res	ults							
Legend Question text	Relative Frequencies of ar Lef	t pole	Mean 0% 50% 4 3	Medi 0% 2 Histog	25%		Right pole		n=No. of av.=Mea nd=Mec dev.=Stc ab.=Abs Quality in	ian . Dev. ention
Description of quality symbol	Mean value is l quality guidelin	below the e.	Mean is tolerance guideline	e for th	the ran e quali	ge of ty		Mean value is w quality guideline	vithin tl e.	ne
1. Rate this module										
^{1.1)} The module is well taught		Definitely agree	83.3%	16.7%	0%	0%	0%	Definitely disagr	ee	n=6 av.=4.83 md=5 dev.=0.41
^{1.2)} I have been given adequate fee module	dback during the	Definitely agree	5	4	3	2	1	Definitely disagr	ee	n=6 av.=5 md=5 dev.=0
^{1.3)} I have received sufficient advice my studies on the module	e and support with	Definitely agree	5 83.3%	4 16.7%	3	2	1 0% 1	Definitely disagr	ee	n=6 av.=4.83 md=5 dev.=0.41
^{1.4)} The module is well organised a	nd runs smoothly	Definitely agree	83.3%	16.7%	0%	0%	0%	Definitely disagr	ee	n=6 av.=4.83 md=5 dev.=0.41
^{1.5)} I had access to good learning re module	esources for the	Definitely agree	5 66.7%	4 33.3%	3	2	1	Definitely disagr	ee	n=6 av.=4.67 md=5 dev.=0.52
^{1.6)} Overall I am satisfied with the q module	uality of the	Definitely agree	83.3%	4 16.7% 1	3 0% 	2	0%	Definitely disagr	ee	n=6 av.=4.83 md=5 dev.=0.41