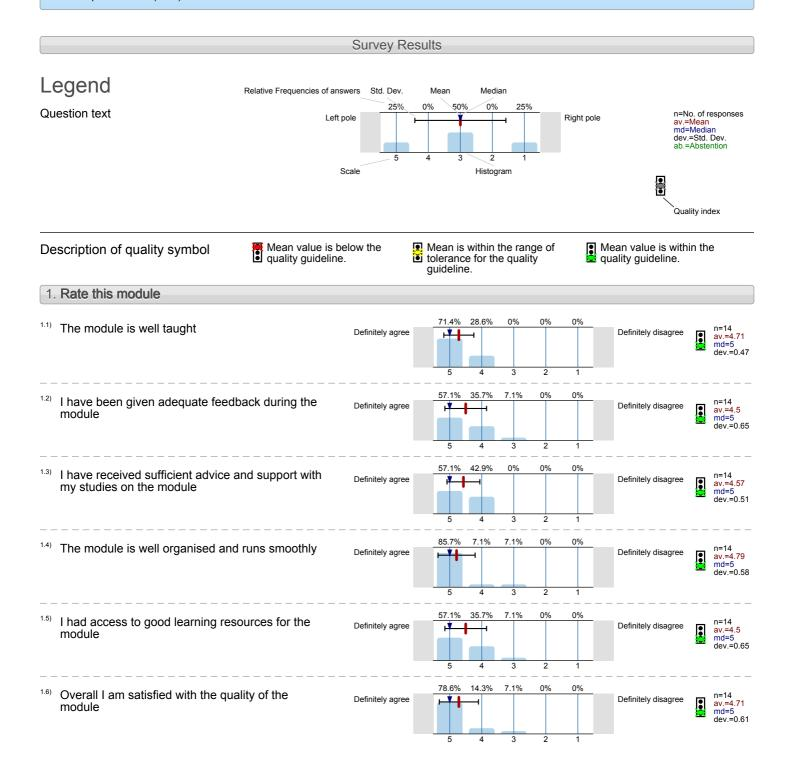
Effective Presentation Skills (ELS102/NCB)

Seminar Leader: No. of responses = 14 (28%)

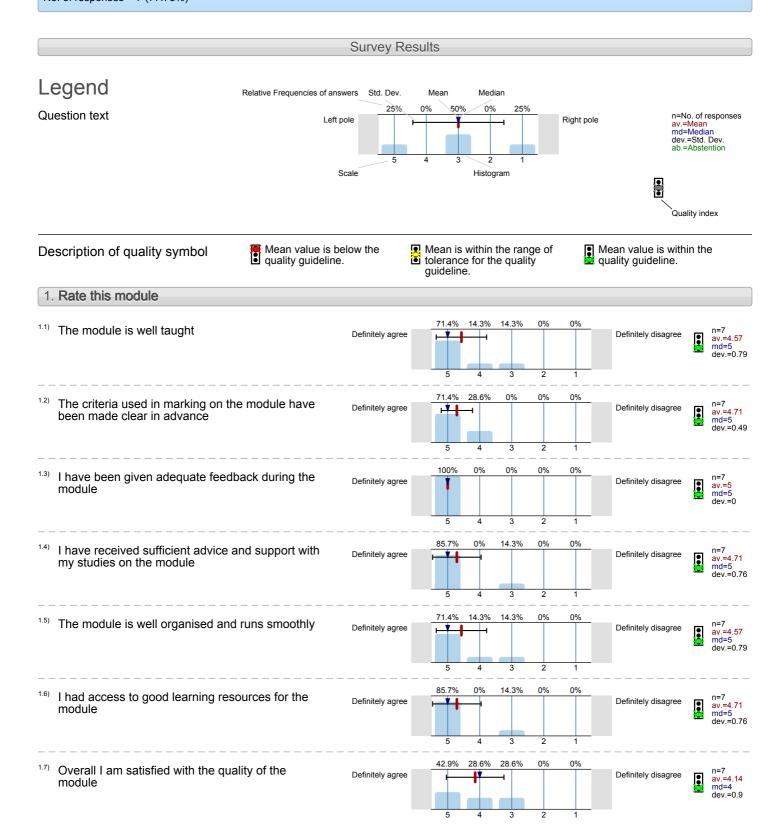




Engaging Critically with Writing (ELS4001)

Seminar Leader: No. of responses = 7 (77.78%)





Improve Your Listening and Speaking: English Pronunciation Skills (ELS4003/NCB) Seminar Leader:
No. of responses = 17 (34%)



#### Survey Results Legend Relative Frequencies of answers Std. Dev Median Mean 0% Question text n=No. of responses av.=Mean md=Median dev.=Std. Dev. ab.=Abstention Left pole Right pole Scale Histogram Quality index Mean value is below the Mean is within the range of Mean value is within the Description of quality symbol Mean value is ac quality guideline. tolerance for the quality quality guideline. guideline. 1. Rate this module 1.1) The module is well taught n=16 av.=4.75 md=5 dev.=0.45 Definitely agree Definitely disagree 141 60% 40% 0% 0% 0% I have been given adequate feedback during the n=15 av.=4.6 md=5 dev.=0.51 Definitely agree \* Definitely disagree module 29.4% 5.9% 0% 0% 64.7% I have received sufficient advice and support with n=17 av.=4.59 md=5 dev.=0.62 Definitely agree Definitely disagree Ī my studies on the module 64.7% 35.3% 0% 0% 0% The module is well organised and runs smoothly n=17 av.=4.65 md=5 dev.=0.49 Definitely agree \* Definitely disagree

<sup>5)</sup> I had access to good learning resources for the module

n=14 av.=4.64 md=5 dev.=0.5

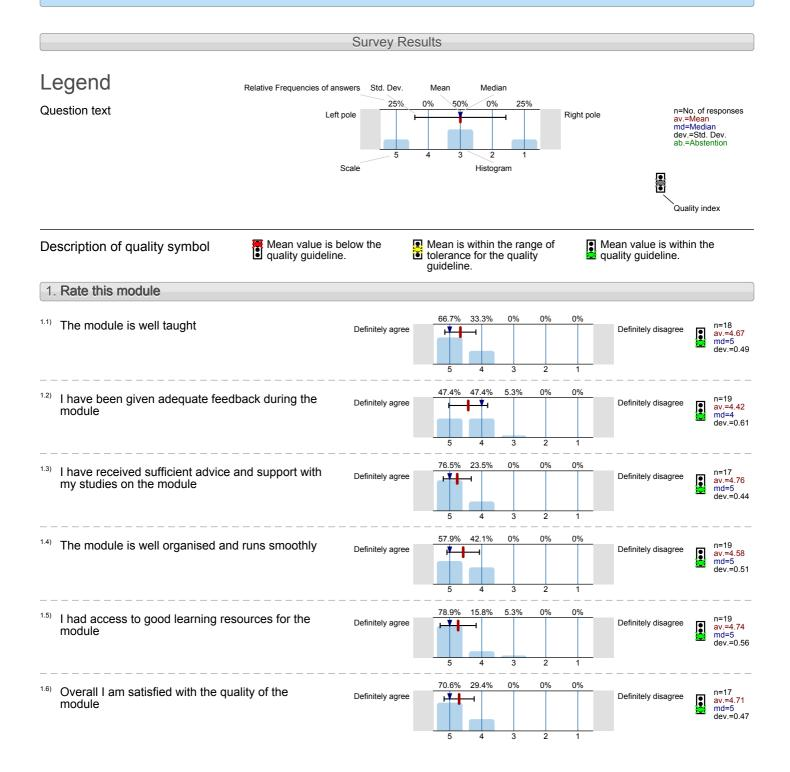
> n=17 av.=4.82 md=5 dev.=0.39

Overall I am satisfied with the quality of the module Definitely agree 82.4% 17.6% 0% 0% 0% Definitely disagree

Expand Your Vocabulary in English (ELS4004/NCB)

Seminar Leader: No. of responses = 20 (40%)



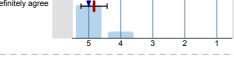


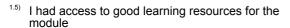
Critical Thinking for Reading and Writing (ELS4006/NCB) Seminar Leader: No. of responses = 6 (40%)



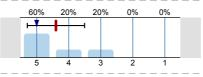
**University of London** 

### Survey Results Legend Relative Frequencies of answers Std. Dev Median Mean 0% Question text n=No. of responses av.=Mean md=Median dev.=Std. Dev. ab.=Abstention Left pole Right pole Scale Histogram Quality index Mean value is below the Mean is within the range of Mean value is within the Description of quality symbol Mean value is ac quality guideline. tolerance for the quality quality guideline. guideline. 1. Rate this module 83.3% 1.1) The module is well taught n=6 av.=4.83 md=5 dev.=0.41 Definitely agree 83.3% 0% 16.7% 0% I have been given adequate feedback during the n=6 av.=4.67 md=5 dev.=0.82 Definitely agree Definitely disagree module 83.3% 0% 16.7% 0% 0% n=6 av.=4.67 md=5 dev.=0.82 I have received sufficient advice and support with Definitely agree Definitely disagree my studies on the module 83.3% 16.7% 0% 0% 0% The module is well organised and runs smoothly n=6 av.=4.83 md=5 dev.=0.41 Definitely agree Definitely disagree











Overall I am satisfied with the quality of the module

