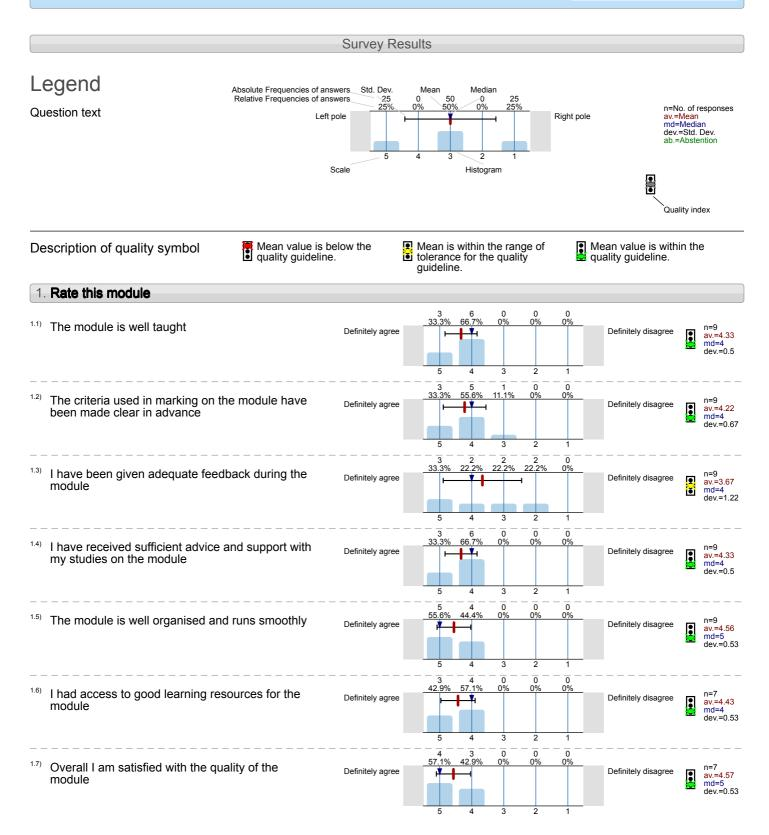
Blizard Institute Antimicrobials (ICM7034) No. of responses = 9 (37.5%)

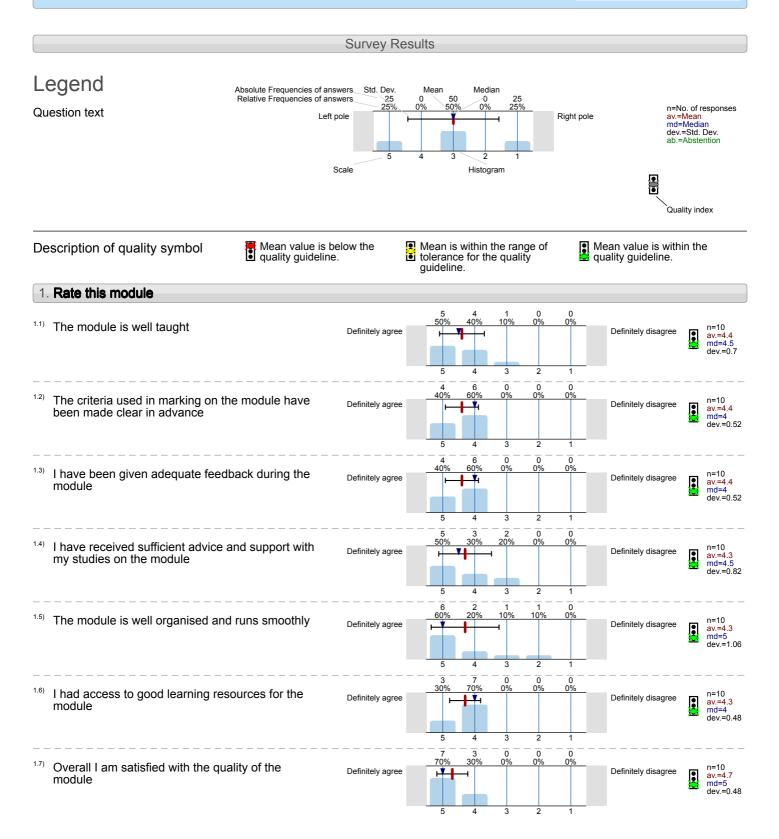




Blizard Institute

Cellular and molecular basis of regeneration (ICM7141) No. of responses = 10 (83.33%)





Blizard Institute Epidemiology and Statistics (ICM7100) No. of responses = 11 (24.44%)

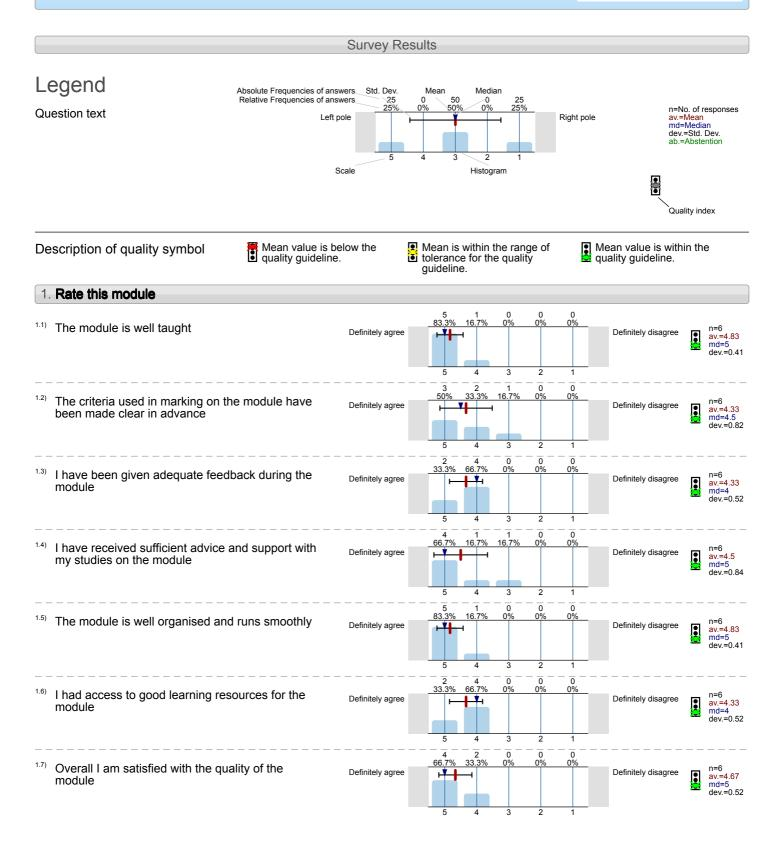


Survey Results									
Legend Question text	Absolute Frequencies of a Relative Frequencies of a Le		Mean 0 50 0% 509 4 3	Median 6 0% 2 2 Histogram	25 25% 1	Right pole		n=No. of responses av.=Mean md=Median dev.=Std. Dev. ab.=Abstention	
Description of quality symbol	Mean value is quality guidelir	below the le.	Mean is toleranc guidelin	e for the qu	range of ality	P N	lean value is wi uality guideline.	thin th	e
1. Rate this module									
^{1.1)} The module is well taught		Definitely agree	9.1% 5	45.5% 36.4 45.5% 36.4 4 3	¹ 9.1% -	0 0% 1	Definitely disagre	e 💽	n=11 av.=3.55 md=4 dev.=0.8
⁾ The criteria used in marking on the module have been made clear in advance		Definitely agree	0%5	7 - 2 63.6% 18.2 4 3		1 9.1% 1	Definitely disagre	e 💽	n=11 av.=3.30 md=4 dev.=1.0
I have been given adequate feedback during the module		Definitely agree	40%	1 2 10% 209 4 3	<u>% 20%</u>	1 10% 1	Definitely disagre	e 💽	n=10 av.=3.5 md=3.5 dev.=1.4
⁴⁾ I have received sufficient advice and support with my studies on the module		Definitely agree	27.3%	3 2 27.3% 18.2 4 3	<u>% 27.3%</u>	0 0% 1	Definitely disagre	e 🚺	n=11 av.=3.55 md=4 dev.=1.2
⁵⁾ The module is well organised and runs smoothly		Definitely agree	45.5%		27.3%	0 0%	Definitely disagre	e 💽	n=11 av.=3.64 md=3 dev.=1.3
^{1.6)} I had access to good learning r module	esources for the	Definitely agree	18.2%	4 3		0 0% 1	Definitely disagre	e 💽	n=11 av.=3.64 md=4 dev.=1.0
^{.7)} Overall I am satisfied with the o module	quality of the	Definitely agree	2 			18.2%	Definitely disagre	e 💽	n=11 av.=3 md=3 dev.=1.4

Blizard Institute

Fundamentals of Drug Discovery and Drug Development (ICMM926) No. of responses = 6 (50%)





Blizard Institute Health, Illness and Society (ICM7101) No. of responses = 11 (24.44%)

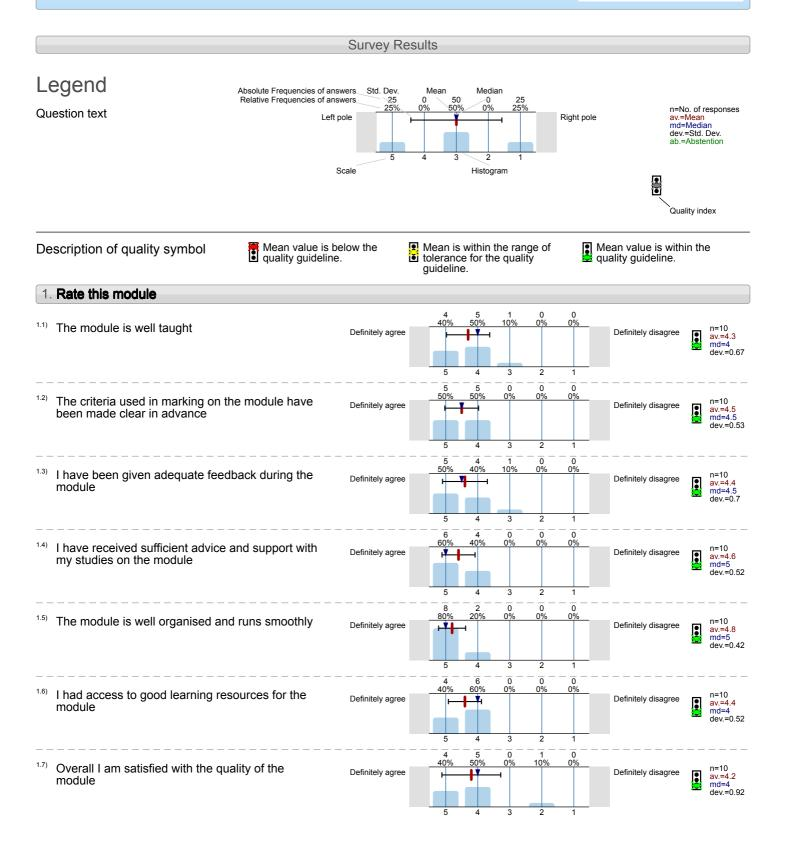
Queen Mary University of London

Survey Results Legend Absolute Frequencies of answers Median Std. Dev Mean Relative Frequencies of answers 25 50 0 25 n=No. of responses av.=Mean md=Median dev.=Std. Dev. ab.=Abstention 0% 0% Question text Right pole Left pole Scale Histogram . Quality index Mean value is below the quality guideline. Mean is within the range of Mean value is within the Description of quality symbol tolerance for the quality quality guideline. Ĩ guideline. 1. Rate this module 3 <u>27.3%</u> 0 1 9.1% ^{1.1)} The module is well taught n=11 av.=3.82 md=4 dev.=0.98 Definitely agree Definitely disagree ۲ ٥ 2 5 3 3 5 0 1 30% 50% 10% 0% 10% 1.2) n=10 av.=3.9 md=4 dev.=1.2 The criteria used in marking on the module have Definitely agree Definitely disagree -۲ been made clear in advance Õ 3 0% 2 0 63.6% 18.2% 18.2% 0% 1.3) I have been given adequate feedback during the n=11 av.=4 md=4 dev.=0.63 Definitely agree Definitely disagree • module 3 2 5 1 0 5 2 0 36.4% 45 5% 18.2% 0 09 1.4) I have received sufficient advice and support with n=11 av.=4.18 md=4 Definitely agree Definitely disagree : my studies on the module dev =0.75 3 5 45.5% 0 0 9.1% 1.5) The module is well organised and runs smoothly 45.5% 0% 0% n=11 av.=4.36 md=4 dev.=0.67 Definitely agree Definitely disagree -: 3 2 0 18.2% 63.6% 9.1% 91% 0% 1.6) I had access to good learning resources for the n=11 Definitely agree Definitely disagree av.=3.91 md=4 dev.=0.83 ۲ module ē 5 3 2 6 54.5% 0 0 36.4% 9.1% 0% 0% 1.7) n=11 av.=3.73 md=4 dev.=0.65 Overall I am satisfied with the quality of the Definitely agree Definitely disagree ۲ module Õ

Blizard Institute

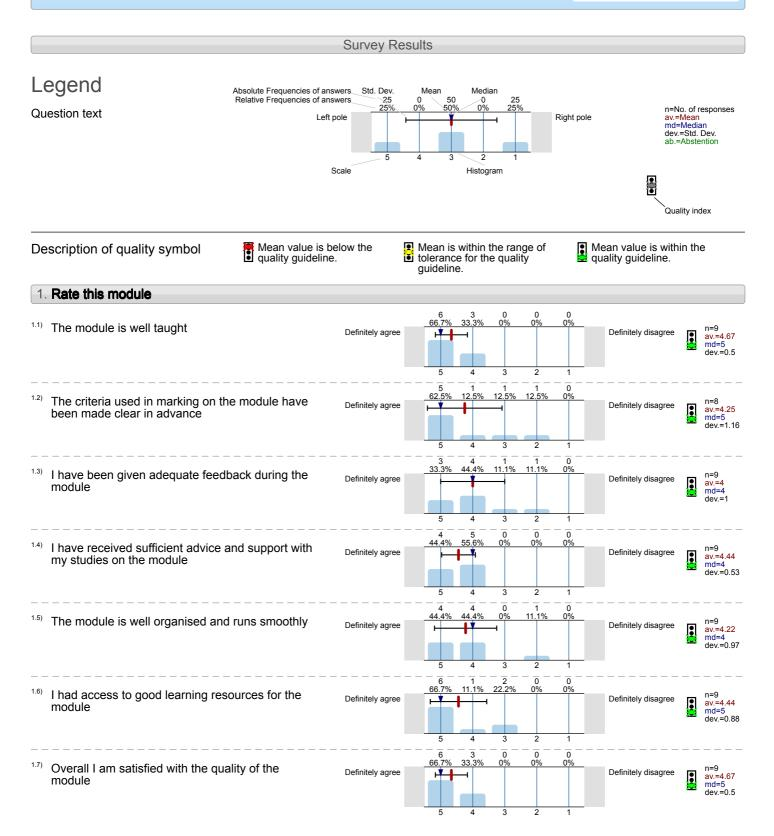
Health Inequalities and Social Determinants of Health (ICM7102) No. of responses = 10 (22.22%)





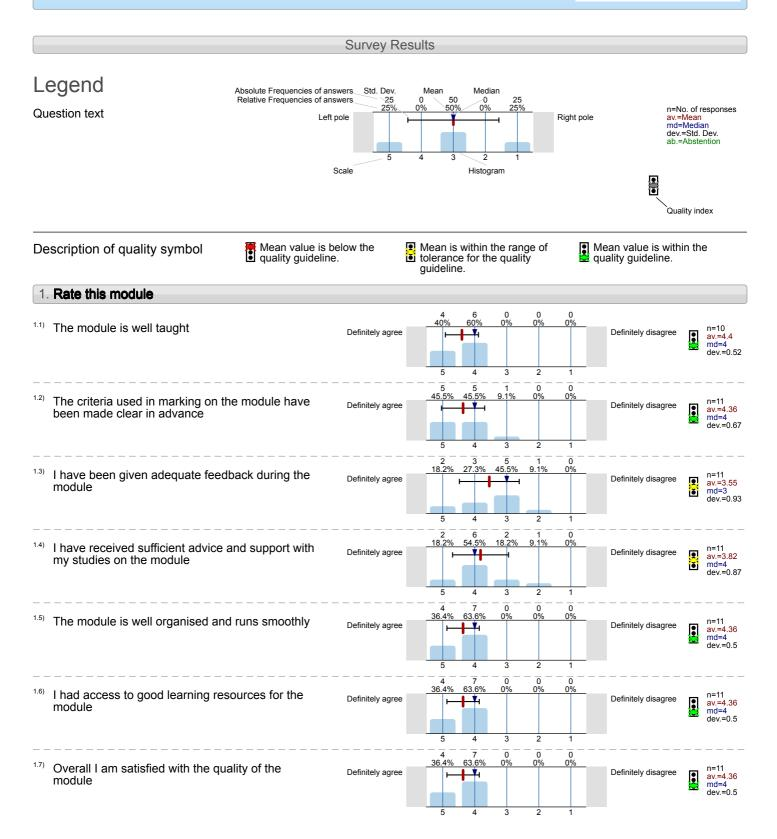
Blizard Institute Health Systems, Economics and Policy (ICM7103) No. of responses = 9 (20%)





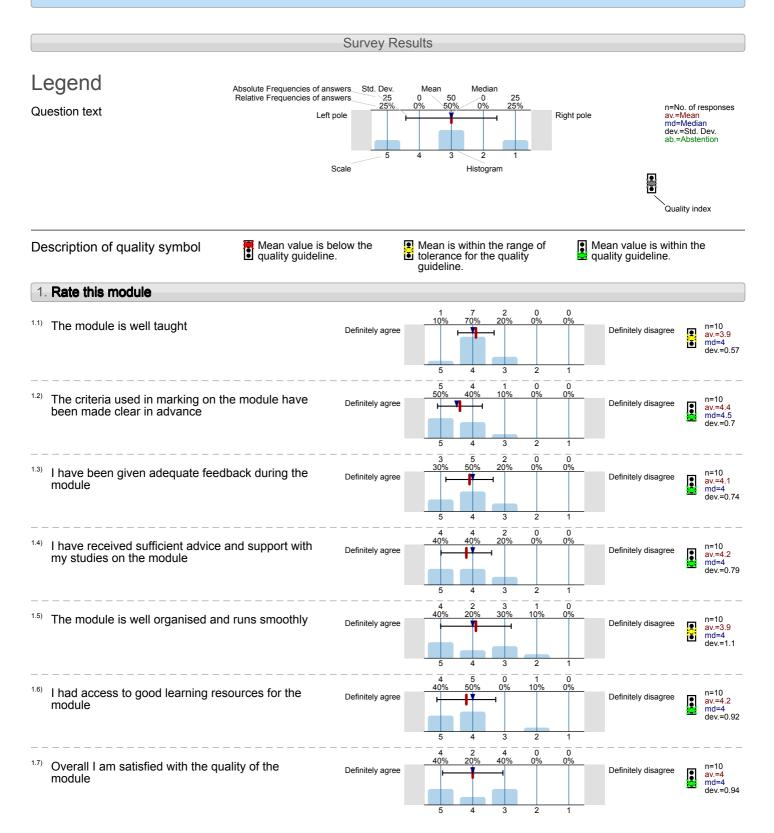
Blizard Institute Hemorrhage and Response to Injury (ICM7051) No. of responses = 11 (15.94%)





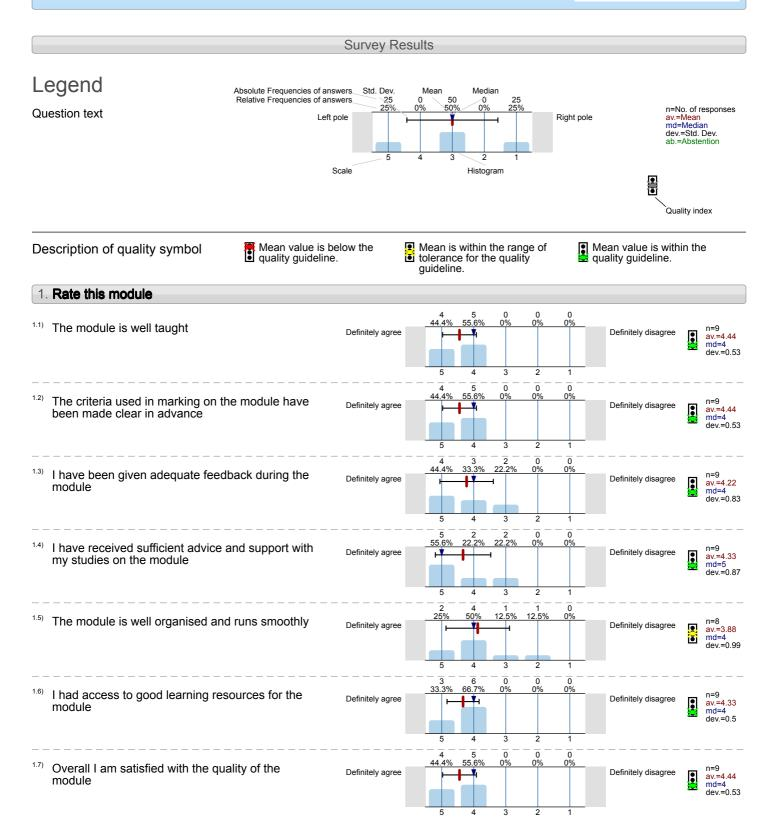
Blizard Institute Research skills and methodology (ICMM132) No. of responses = 10 (83.33%)





Blizard Institute Stem cell and developmental biology (ICM7142) No. of responses = 9 (75%)





Blizard Institute Trauma; the Disease (ICM7050) No. of responses = 13 (18.84%)

Queen Mar	y
-----------	---

		Survey Re	esults						
Legend Question text	Absolute Frequencies of ar Relative Frequencies of ar Lef			Mean Median 0% 50% 0% 25% 4 3 2 1 Histogram				n=No. of responses av.=Mean md=Median dev.=Std. Dev. ab.=Abstention	
Description of quality symbol	Mean value is quality guidelin	below the e.	 Mean is w tolerance guideline. 	ithin the ran for the quali	ge of ty	P N	lean value is wi uality guideline.	thin th	e
1. Rate this module									
^{1.1)} The module is well taught		Definitely agree	38.5% 6 	8 0 1.5% 0%	00%	0 0%	Definitely disagre	e 💽	n=13 av.=4.38 md=4 dev.=0.51
 ^{1.2)} The criteria used in marking on been made clear in advance 	the module have	Definitely agree	58.3% 4	<u>5</u> <u>0</u> <u>1.7%</u> <u>0%</u> 1 4 <u>3</u>	2		Definitely disagre	e	n=12 av.=4.58 md=5 dev.=0.51
 ^{1.3)} I have been given adequate fee module 	dback during the	Definitely agree	7.7% 3 7.7% 5	5 - 4 8.5% 30.8%	2 15.4%	1 7.7% 1	Definitely disagre	e 🚺	n=13 av.=3.23 md=3 dev.=1.09
I have received sufficient advice and support with my studies on the module		Definitely agree	7.7% 3	5 3 8.5% 23.1%	4 30.8%	 	Definitely disagre	e	n=13 av.=3.23 md=3 dev.=1.01
⁵⁾ The module is well organised and runs smoothly		Definitely agree	3 23.1% 7 5		2		Definitely disagre	e 	n=13 av.=4.23 md=4 dev.=0.44
^{1.6)} I had access to good learning re module	esources for the	Definitely agree	_	6.2% 7.7% 4 3	2		Definitely disagre	e 💽	n=13 av.=4.38 md=4 dev.=0.65
^{1.7)} Overall I am satisfied with the que module	uality of the	Definitely agree	30.8% 6 5	9 - 0 9.2% 0%	2		Definitely disagre	e 💽	n=13 av.=4.31 md=4 dev.=0.48