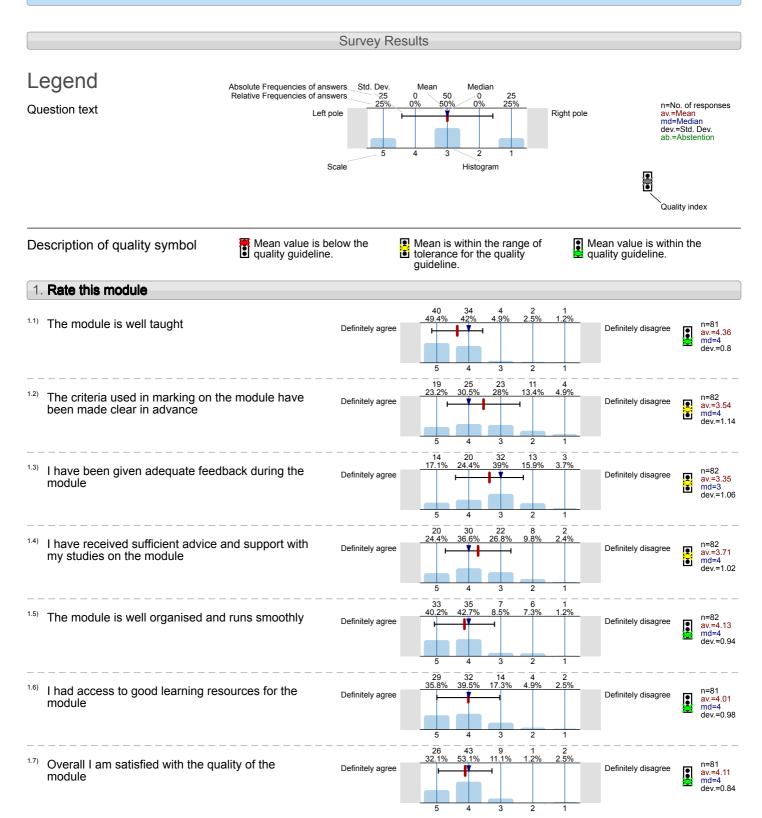
Biology for Psychologists (SBC401) No. of responses = 26 (29.89%)



#### Survey Results Legend Absolute Frequencies of answers Median Relative Frequencies of answers n=No. of responses av.=Mean md=Median dev.=Std. Dev. ab.=Abstention 0% Question text Right pole Left pole Scale Histogram Quality index Mean value is below the quality guideline. Mean is within the range of Mean value is within the Description of quality symbol tolerance for the quality quality guideline. guideline. 1. Rate this module 1.1) The module is well taught Definitely agree Definitely disagree av.=3.19 md=3.5 dev.=1.23 10 n=26 av.=3.69 md=4 dev.=1.35 The criteria used in marking on the module have Definitely agree Definitely disagree been made clear in advance ě I have been given adequate feedback during the n=26 av.=3.42 md=3 dev.=1.03 Definitely agree Definitely disagree module n=25 av.=3.4 md=3 dev.=1.35 I have received sufficient advice and support with Definitely agree Definitely disagree my studies on the module ě 26.9% 30.8% n=26 av.=3.69 md=4 dev.=1.16 The module is well organised and runs smoothly Definitely agree Definitely disagree Õ 11 30.8% I had access to good learning resources for the n=26 Definitely disagree Definitely agree av.=4 md=4 dev.=1.13 module 23.1% 23.1% 23.1% 23.1% n=26 av.=3.31 md=3 dev.=1.29 Overall I am satisfied with the quality of the Definitely agree Definitely disagree • module ě

Chromosomes and Gene Functions (SBC210) No. of responses = 82 (40.59%)

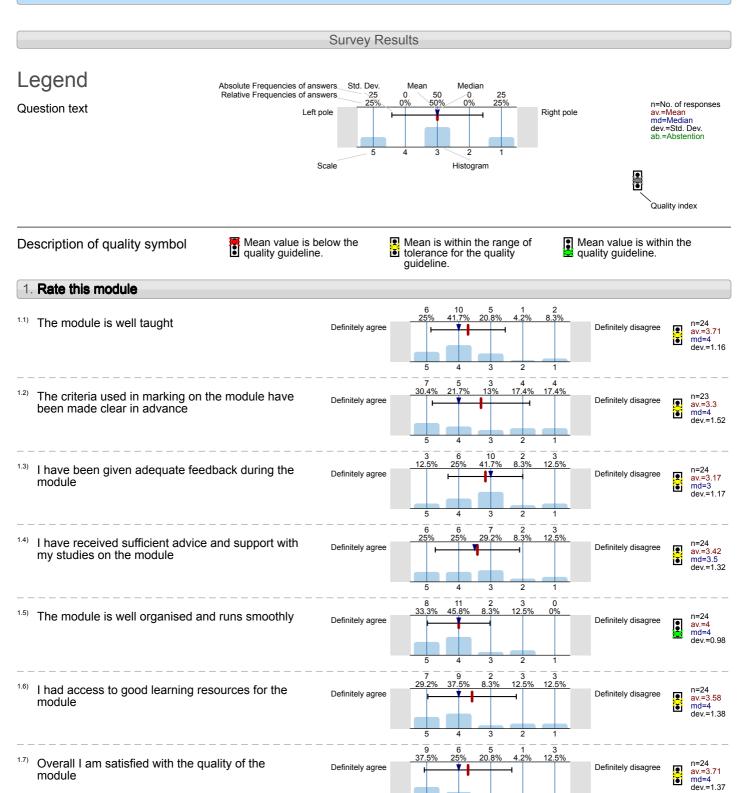




## Biological and Chemical Sciences Current Topics in Psychology (SBC160)

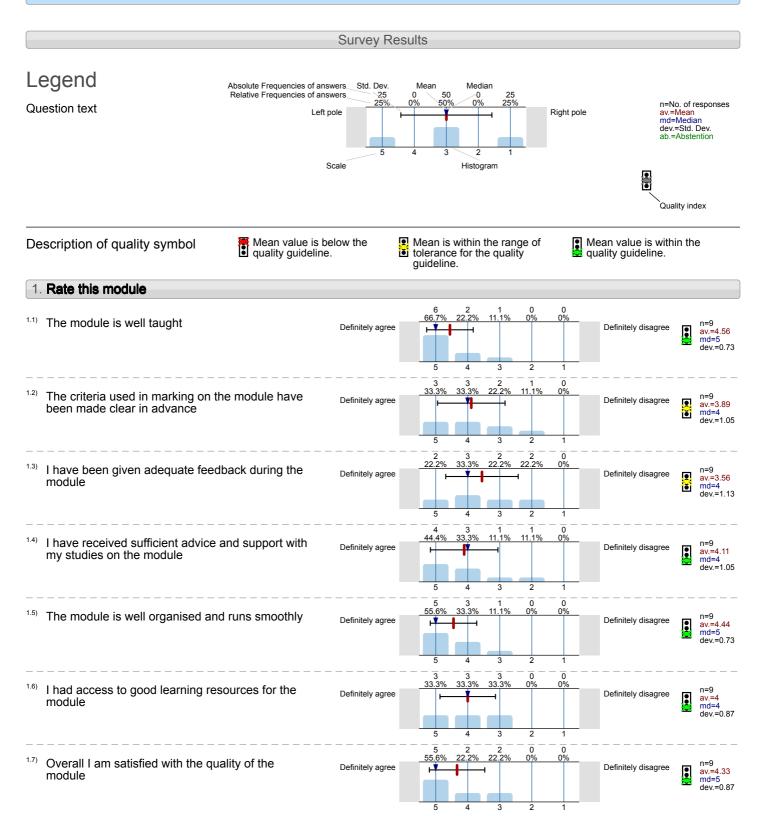
Current Topics in Psychology (SBC160) No. of responses = 24 (27.59%)





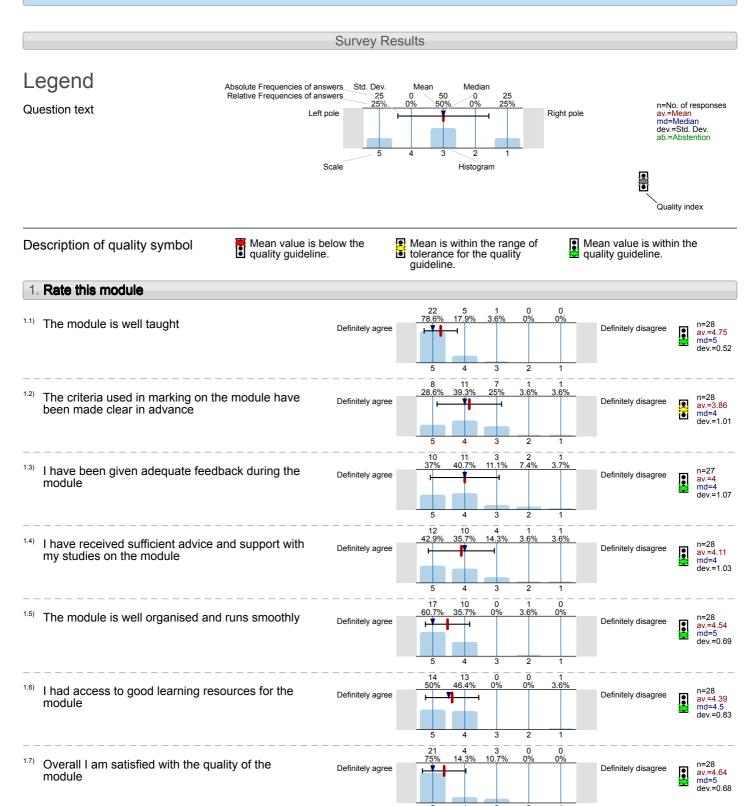
Evolution and Ecology (Sem A) (SBC174A) No. of responses = 9 (23.68%)





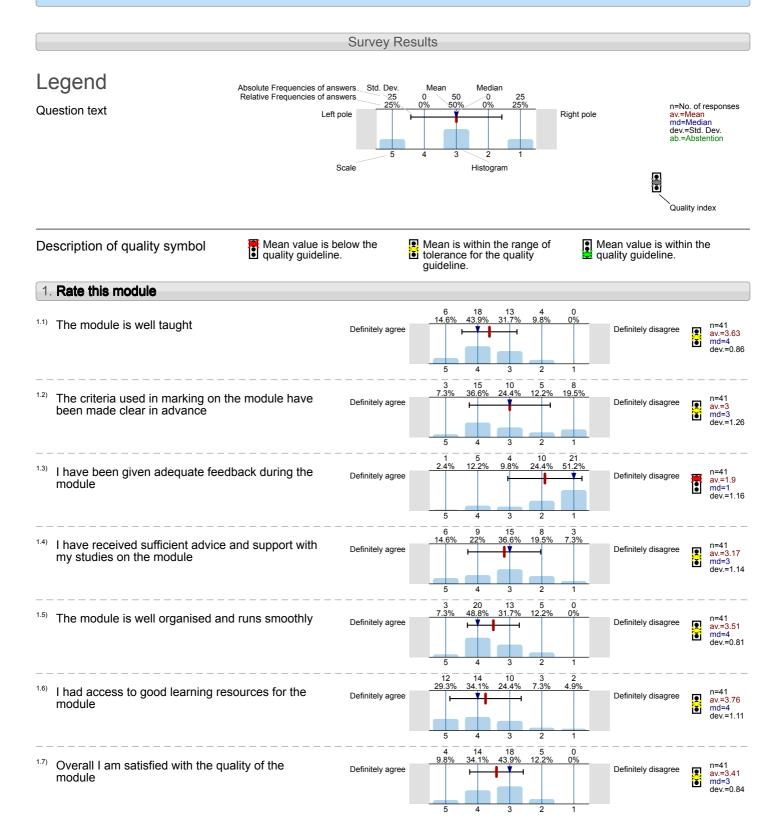
Exploring Psychology (SBC104) No. of responses = 28 (32.18%)





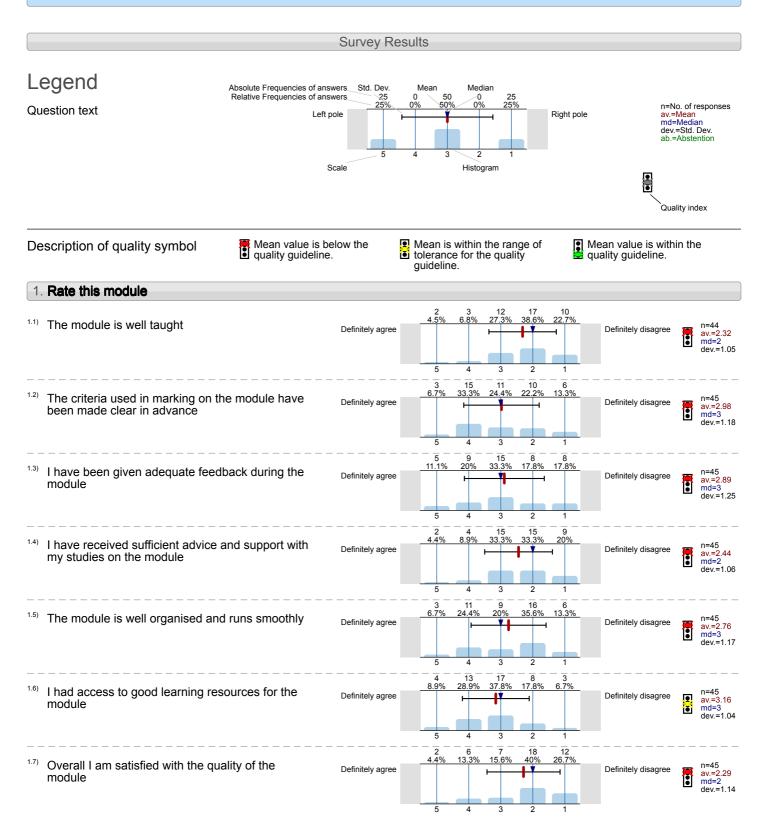
Foundations of practical chemistry (Sem 1) (CHE101) No. of responses = 41 (43.16%)





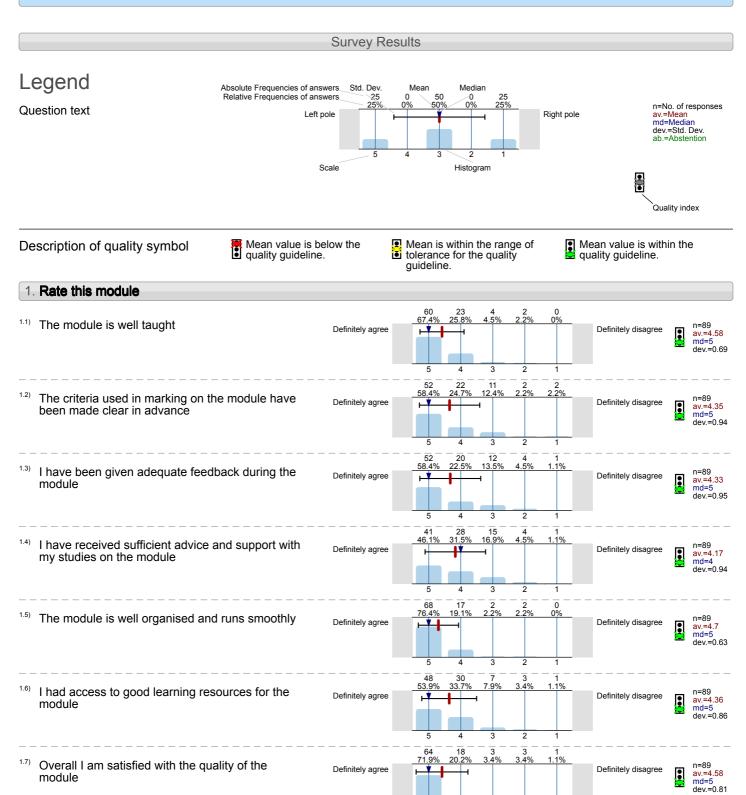
Fundamentals of Spectroscopy (CHE104) No. of responses = 45 (46.39%)





Human Anatomy (SBC102) No. of responses = 89 (43.84%)





The Human Cell (SBC100) No. of responses = 68 (33.66%)



#### Survey Results Legend Absolute Frequencies of answers Median Relative Frequencies of answers n=No. of responses av.=Mean md=Median dev.=Std. Dev. ab.=Abstention 0% Question text Right pole Left pole Scale Histogram Quality index Mean value is below the quality guideline. Mean is within the range of Mean value is within the Description of quality symbol tolerance for the quality quality guideline. guideline. 1. Rate this module 1.1) The module is well taught Definitely agree Definitely disagree av.=3.93 md=4 dev.=0.85 <u>-</u>7 13 16 n=68 av.=3.54 md=4 dev.=1.11 The criteria used in marking on the module have Definitely agree Definitely disagree been made clear in advance ě I have been given adequate feedback during the n=68 av.=3.25 md=3 dev.=1.12 Definitely agree Definitely disagree module 9 13.4% 34 29.9% I have received sufficient advice and support with n=67 av.=3.42 md=4 dev.=1.1 Definitely agree Definitely disagree my studies on the module 34 50.7% 11.9% 29.9% n=67 av.=4.01 md=4 dev.=0.9 The module is well organised and runs smoothly Definitely agree Definitely disagree 28 14 30.9% 20.6% I had access to good learning resources for the n=68 Definitely agree Definitely disagree • av.=3.91 md=4 dev.=1.02 module ĕ 16 20.9% n=67 av.=3.7 md=4 dev.=1.1 Overall I am satisfied with the quality of the Definitely agree Definitely disagree ▣ module ě

The Microbial World and Humans (SBC211) No. of responses = 67 (33.17%)



#### Survey Results Legend Absolute Frequencies of answers Median Relative Frequencies of answers n=No. of responses av.=Mean md=Median dev.=Std. Dev. ab.=Abstention 0% Question text Right pole Left pole Scale Histogram Quality index Mean value is below the quality guideline. Mean is within the range of Mean value is within the Description of quality symbol tolerance for the quality quality guideline. guideline. 1. Rate this module 1.1) The module is well taught n=67 Definitely agree Definitely disagree av.=4.1 md=4 dev.=0.76 22 18 19 n=67 av.=3.7 md=4 dev.=1.15 The criteria used in marking on the module have Definitely agree Definitely disagree been made clear in advance ĕ 18 26.9% I have been given adequate feedback during the n=67 av.=3.46 md=4 dev.=1.12 Definitely agree Definitely disagree module 37 31.3% n=67 av.=3.6 md=4 dev.=1.03 I have received sufficient advice and support with Definitely agree Definitely disagree my studies on the module ě 41.8% n=67 av.=4.34 md=4 dev.=0.64 The module is well organised and runs smoothly Definitely agree Definitely disagree 22 35 10.4% I had access to good learning resources for the n=67 Definitely agree Definitely disagree av.=4.12 md=4 dev.=0.83 module \_\_ 19 36 10 53.7% 14.9% n=67 av.=4.06 md=4 dev.=0.8 Overall I am satisfied with the quality of the Definitely agree Definitely disagree module