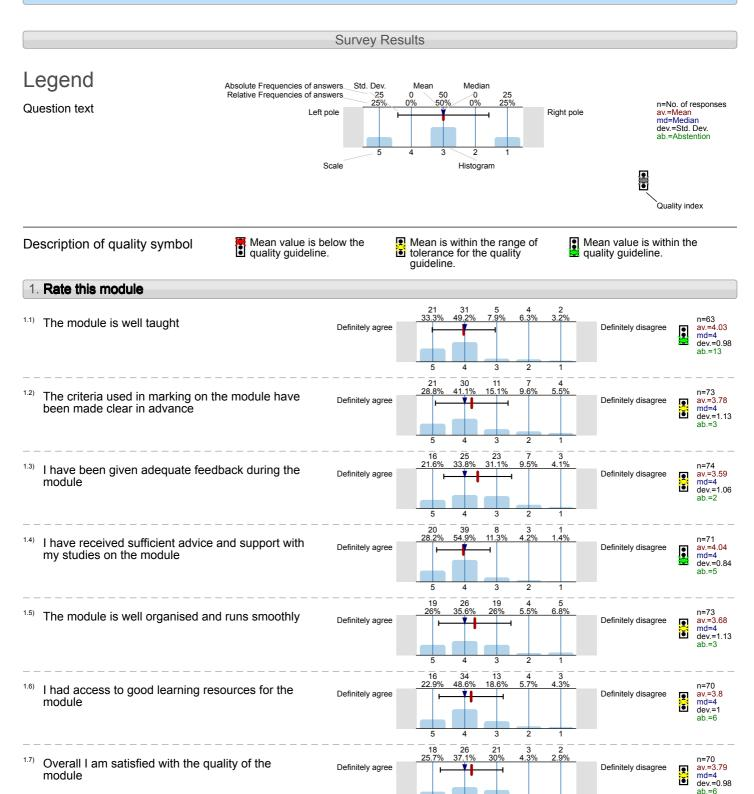
Econometrics 1 (ECN224) No. of responses = 76 (45.78%)





Economics of Social Issues (ECN231) No. of responses = 42 (42%)



#### Survey Results Legend Absolute Frequencies of answers Median Relative Frequencies of answers n=No. of responses av.=Mean md=Median dev.=Std. Dev. ab.=Abstention 0% Question text Right pole Left pole Scale Histogram Quality index Mean value is below the quality guideline. Mean is within the range of Mean value is within the Description of quality symbol tolerance for the quality quality guideline. guideline. 1. Rate this module n=40 av.=4.23 md=4 dev.=0.66 ab.=2 1.1) The module is well taught Definitely agree Definitely disagree 15 9 n=40 av.=3.8 md=4 dev.=0.99 The criteria used in marking on the module have Definitely agree Definitely disagree been made clear in advance ĕ ab.=2 24 57.1 16.7% I have been given adequate feedback during the n=42 av.=3.95 md=4 dev.=0.76 Definitely agree Definitely disagree module n=41 av.=4.15 md=4 dev.=0.76 I have received sufficient advice and support with Definitely agree Definitely disagree my studies on the module 20 47.6% 16.7% 28.6% n=42 av.=3.95 md=4 dev.=0.94 The module is well organised and runs smoothly Definitely agree Definitely disagree Õ 10 n=40 av.=4.15 md=4 dev.=0.62 ab.=2 I had access to good learning resources for the Definitely disagree Definitely agree module 13 n=37 av.=4.11 md=4 dev.=0.84 35.1% 45.9% 13.5% Overall I am satisfied with the quality of the Definitely agree Definitely disagree module ab.=5

Financial Markets and Institutions (ECN222) No. of responses = 82 (44.09%)



#### Survey Results Legend Absolute Frequencies of answers Median Relative Frequencies of answers n=No. of responses av.=Mean md=Median dev.=Std. Dev. ab.=Abstention 0% Question text Right pole Left pole Scale Histogram Quality index Mean value is below the quality guideline. Mean is within the range of Mean value is within the Description of quality symbol tolerance for the quality quality guideline. guideline. 1. Rate this module n=71 av.=3.76 md=4 dev.=0.89 ab.=11 1.1) The module is well taught Definitely agree Definitely disagree 32 26 10 n=80 av.=3.43 md=4 dev.=0.98 The criteria used in marking on the module have Definitely agree Definitely disagree been made clear in advance ĕ ab.=2 25 30.9% n=81 I have been given adequate feedback during the Definitely agree av.=3.6 md=4 dev.=1.02 ab.=1 Definitely disagree module ĕ 43 n=79 av.=3.85 md=4 dev.=0.95 54.4% 15.2% I have received sufficient advice and support with Definitely agree Definitely disagree my studies on the module n=80 av.=3.8 md=4 dev.=0.88 ab.=2 The module is well organised and runs smoothly Definitely agree Definitely disagree Õ 44 n=78 av.=3.78 md=4 dev.=0.91 ab.=4 56.4% 19.2% I had access to good learning resources for the Definitely disagree Definitely agree module ĕ 10 30 39.5% n=76 av.=3.45 md=3 dev.=0.99 35.5% 6.6% Overall I am satisfied with the quality of the Definitely agree Definitely disagree • module ě ab.=6

Games and Strategies (ECN214) No. of responses = 122 (54.95%)



ab.=8

#### Survey Results Legend Absolute Frequencies of answers Median Relative Frequencies of answers n=No. of responses av.=Mean md=Median dev.=Std. Dev. ab.=Abstention 0% Question text Right pole Left pole Scale Histogram Quality index Mean value is below the quality guideline. Mean is within the range of Mean value is within the Description of quality symbol tolerance for the quality quality guideline. guideline. 1. Rate this module n=107 av.=4.41 md=5 dev.=0.74 ab.=15 1.1) The module is well taught Definitely agree Definitely disagree 38 40 24 12 n=116 av.=3.86 md=4 dev.=1.05 The criteria used in marking on the module have Definitely agree Definitely disagree been made clear in advance ĕ ab.=6 n=116 I have been given adequate feedback during the Definitely agree av.=3.97 md=4 dev.=0.93 ab.=6 Definitely disagree module ĕ 55 n=113 av.=4.36 md=4 dev.=0.7 0.9% 0.9% I have received sufficient advice and support with Definitely agree Definitely disagree my studies on the module 45 39.8% n=113 av.=4.2 md=4 dev.=0.89 43.4% The module is well organised and runs smoothly Definitely agree Definitely disagree ab.=9 45 60 0 n=112 av.=4.3 md=4 dev.=0.72 ab.=10 40.2% I had access to good learning resources for the Definitely disagree Definitely agree module n=114 av.=3.68 md=4 dev.=0.88 18.4% 37.7% Overall I am satisfied with the quality of the Definitely agree Definitely disagree • module ě

History of Economic Thought (ECN232) No. of responses = 24 (88.89%)



#### Survey Results Legend Absolute Frequencies of answers Median Relative Frequencies of answers n=No. of responses av.=Mean md=Median dev.=Std. Dev. ab.=Abstention 0% Question text Right pole Left pole Scale Histogram Quality index Mean value is below the quality guideline. Mean is within the range of Mean value is within the Description of quality symbol tolerance for the quality quality guideline. guideline. 1. Rate this module n=20 av.=4.5 md=5 dev.=0.61 ab.=4 1.1) The module is well taught Definitely agree Definitely disagree 12 0 n=24 av.=4.17 md=4.5 dev.=1.05 The criteria used in marking on the module have Definitely agree Definitely disagree been made clear in advance 0 60.9% n=23 av.=4.57 md=5 dev.=0.59 ab.=1 I have been given adequate feedback during the Definitely agree Definitely disagree module 0 n=21 av.=4.43 md=5 dev.=0.68 38.1% I have received sufficient advice and support with Definitely agree Definitely disagree my studies on the module 62.5% 33.3% n=24 av.=4.54 md=5 dev.=0.72 The module is well organised and runs smoothly Definitely agree Definitely disagree 13 0 0 I had access to good learning resources for the n=24 Definitely disagree Definitely agree av.=4.46 md=5 dev.=0.66 module 27.3% n=22 av.=4.36 md=5 dev.=0.79 Overall I am satisfied with the quality of the Definitely agree Definitely disagree module ab.=2

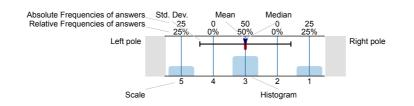
# **Economics and Finance** Macroeconomics II (ECN206) No. of responses = 114 (55.61%)



## Survey Results

# Legend

Question text



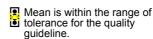
n=No. of responses av.=Mean md=Median dev.=Std. Dev. ab.=Abstention



Description of quality symbol



Mean value is below the quality guideline.



Mean value is within the quality guideline.

## 1. Rate this module

