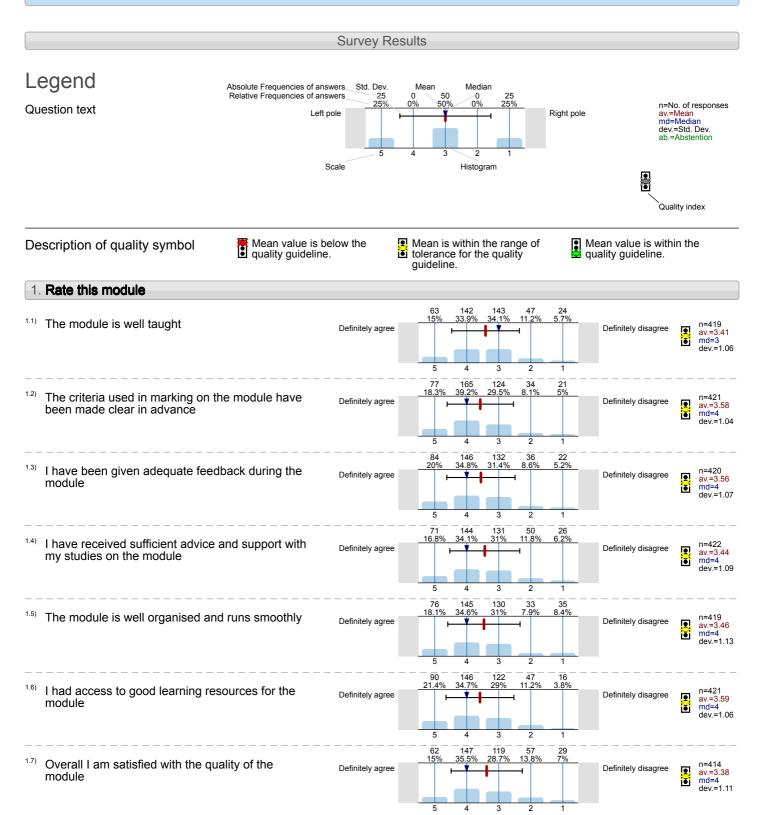
Business Finance (ECOM051) No. of responses = 183 (98.39%)



Survey Results Legend Absolute Frequencies of answers Median Relative Frequencies of answers n=No. of responses av.=Mean md=Median dev.=Std. Dev. ab.=Abstention 0% Question text Right pole Left pole Scale Histogram Quality index Mean value is below the quality guideline. Mean is within the range of Mean value is within the Description of quality symbol tolerance for the quality quality guideline. guideline. 1. Rate this module 1.1) The module is well taught n=182 Definitely agree Definitely disagree av.=3.93 md=4 dev.=0.82 47 92 35 50.5% 19 2% n=182 av.=3.96 md=4 dev.=0.84 The criteria used in marking on the module have Definitely agree Definitely disagree been made clear in advance ĕ 52 28.9% 71 39.4% I have been given adequate feedback during the n=180 av.=3.77 md=4 dev.=0.96 Definitely agree Definitely disagree module ĕ 86 I have received sufficient advice and support with n=181 av.=3.9 md=4 dev.=0.9 Definitely agree Definitely disagree my studies on the module 80 29.4% n=180 av.=3.96 md=4 dev.=0.91 The module is well organised and runs smoothly Definitely agree Definitely disagree Õ 87 41 47.8% I had access to good learning resources for the n=182 Definitely disagree Definitely agree • av.=3.91 md=4 dev.=0.85 module ĕ 46 83 46.1% n=180 av.=3.9 md=4 dev.=0.89 Overall I am satisfied with the quality of the Definitely agree Definitely disagree 9 module ě

Commercial and Investment Banking (ECOM049) No. of responses = 422 (86.12%)





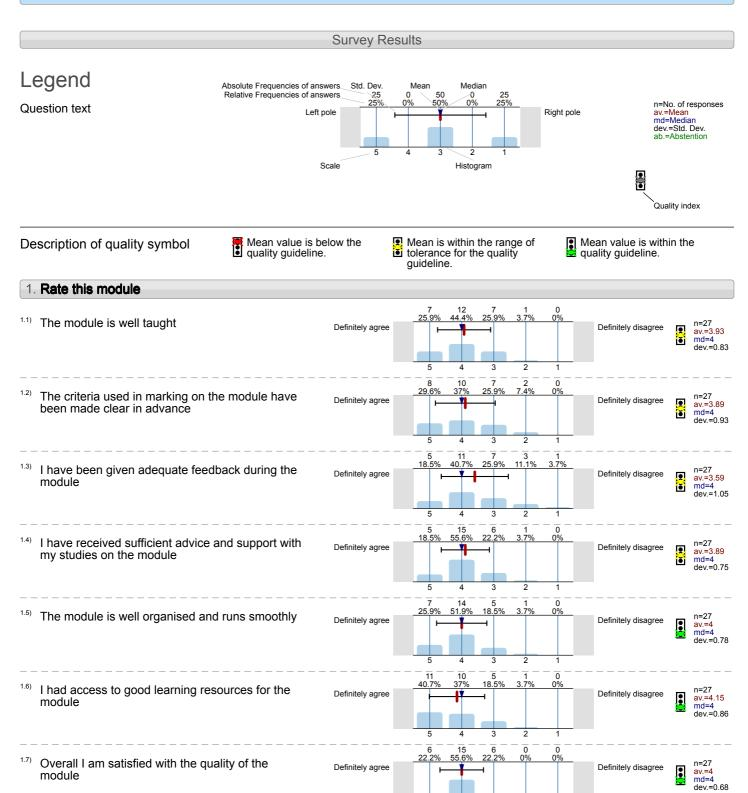
Corporate Finance (ECOM015) No. of responses = 31 (60.78%)



Survey Results Legend Absolute Frequencies of answers Median Relative Frequencies of answers n=No. of responses av.=Mean md=Median dev.=Std. Dev. ab.=Abstention 0% Question text Right pole Left pole Scale Histogram Quality index Mean value is below the quality guideline. Mean is within the range of Mean value is within the Description of quality symbol tolerance for the quality quality guideline. guideline. 1. Rate this module 1.1) The module is well taught Definitely agree Definitely disagree av.=4.13 md=4 dev.=0.92 9 0 14 19 4% n=31 av.=4.03 md=4 dev.=1.02 The criteria used in marking on the module have Definitely agree Definitely disagree been made clear in advance 19.4% I have been given adequate feedback during the n=31 av.=4.06 md=4 dev.=1.03 Definitely agree Definitely disagree module 3 9.7% 38 12.9% n=31 av.=4.06 md=4 I have received sufficient advice and support with Definitely agree Definitely disagree my studies on the module dev =0.96 35.5% 48.4% n=31 av.=4.19 md=4 dev.=1.05 The module is well organised and runs smoothly Definitely agree Definitely disagree 12 12 38.7% 0 I had access to good learning resources for the n=31 Definitely agree Definitely disagree av.=4.16 md=4 dev.=0.78 module 13 41.9% 16.1% 35.5% n=31 av.=4.06 md=4 dev.=0.89 Overall I am satisfied with the quality of the Definitely agree Definitely disagree module

Economics and Finance Econometrics A (ECOM003) No. of responses = 27 (90%)





Econometrics for Finance (ECOM072) No. of responses = 41 (75.93%)



Survey Results Legend Absolute Frequencies of answers Median Relative Frequencies of answers n=No. of responses av.=Mean md=Median dev.=Std. Dev. ab.=Abstention Question text Right pole Left pole Scale Histogram Quality index Mean value is below the quality guideline. Mean is within the range of Mean value is within the Description of quality symbol tolerance for the quality quality guideline. guideline. 1. Rate this module 1.1) The module is well taught Definitely agree Definitely disagree av.=3.18 md=3 dev.=1.22 18 10 0 n=40 av.=3.68 md=4 dev.=0.92 The criteria used in marking on the module have Definitely agree Definitely disagree been made clear in advance ě I have been given adequate feedback during the n=41 av.=3.27 md=3 dev.=0.95 Definitely agree Definitely disagree module 26.8% 34.1% 17.1% I have received sufficient advice and support with n=41 av.=3.34 md=3 dev.=1.11 Definitely agree Definitely disagree my studies on the module 13 31.7% 26.8% 17.1% The module is well organised and runs smoothly n=41 av.=3.29 md=3 dev.=1.17 Definitely agree Definitely disagree Õ 16 10 I had access to good learning resources for the n=40 av.=3.7 md=4 dev.=1.02 Definitely agree Definitely disagree module ĕ 20 n=40 av.=3.33 md=4 dev.=1.12 Overall I am satisfied with the quality of the Definitely agree Definitely disagree • module ě

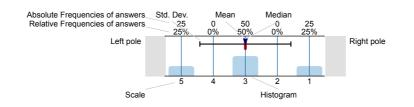
Eviews (ECOM094) No. of responses = 490 (75.85%)



Survey Results

Legend

Question text



n=No. of responses av.=Mean md=Median dev.=Std. Dev. ab.=Abstention

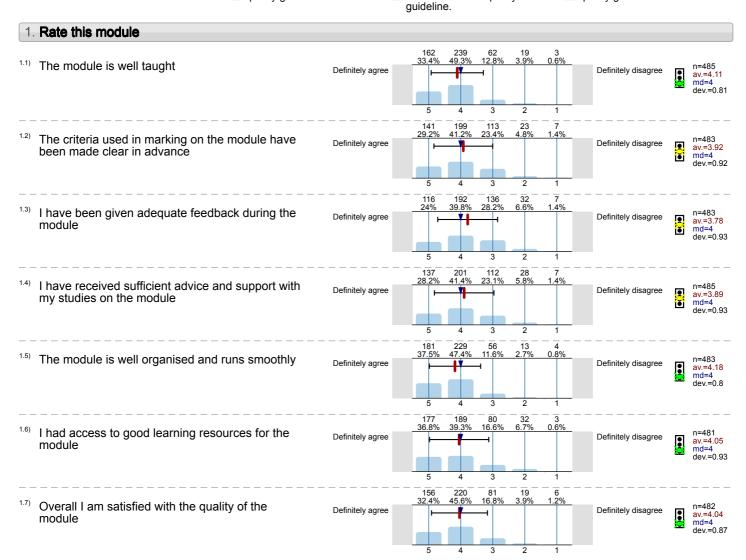


Description of quality symbol

Mean value is below the quality guideline.

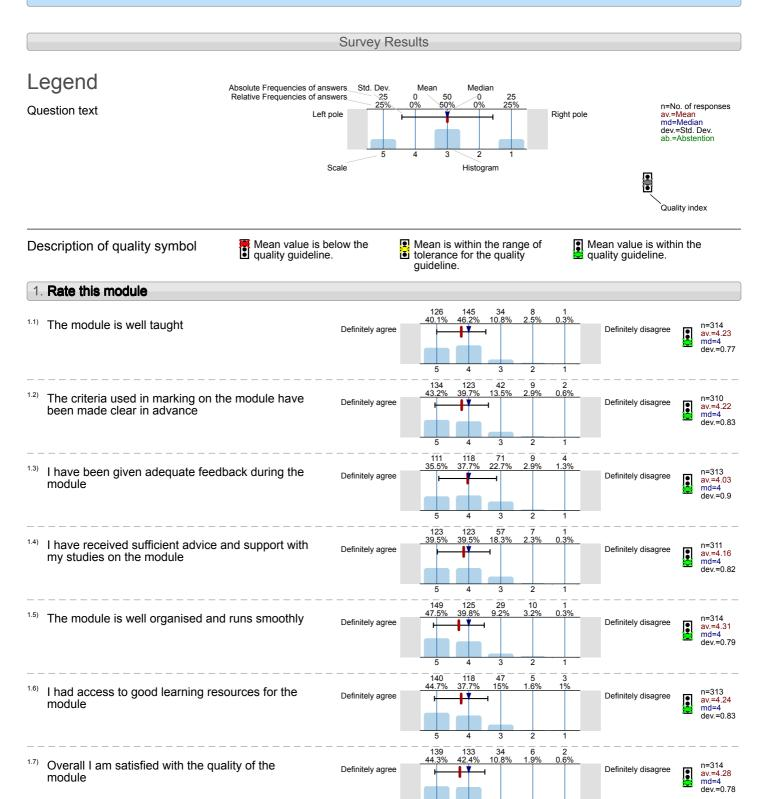
Mean is within the range of tolerance for the quality

Mean value is within the quality guideline.



Financial Statements (ECOM052) No. of responses = 318 (84.13%)





Investment Management (ECOM050) No. of responses = 448 (84.05%)

Overall I am satisfied with the quality of the

module



n=424 av.=3.79 md=4 dev.=0.94

9

ě

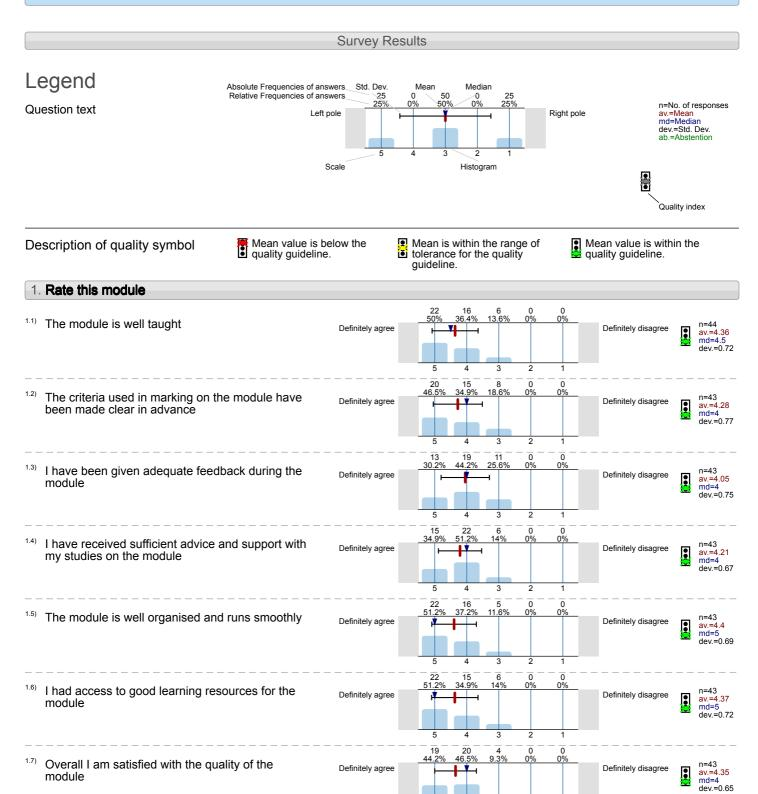
Definitely disagree

Survey Results Legend Absolute Frequencies of answers Median Relative Frequencies of answers n=No. of responses av.=Mean md=Median dev.=Std. Dev. ab.=Abstention 0% Question text Right pole Left pole Scale Histogram Quality index Mean value is below the quality guideline. Mean is within the range of Mean value is within the Description of quality symbol tolerance for the quality quality guideline. guideline. 1. Rate this module 1.1) The module is well taught n=432 av.=3.79 md=4 dev.=0.92 Definitely agree Definitely disagree 185 120 90 26 10 n=431 av.=3.88 md=4 dev.=0.96 The criteria used in marking on the module have Definitely agree Definitely disagree been made clear in advance ĕ I have been given adequate feedback during the n=430 av.=3.6 md=4 dev.=1.01 Definitely agree Definitely disagree module ĕ 101 165 I have received sufficient advice and support with n=423 av.=3.74 md=4 dev.=1 Definitely agree Definitely disagree my studies on the module 120 205 17.8% The module is well organised and runs smoothly n=433 av.=3.94 md=4 dev.=0.91 Definitely agree Definitely disagree Õ 144 182 76 20 n=430 av.=4.01 md=4 dev.=0.93 I had access to good learning resources for the Definitely disagree Definitely agree module 98 183 25 108 10

Definitely agree

Investments (ECOM065) No. of responses = 44 (69.84%)





Macroeconomics A (ECOM001) No. of responses = 12 (70.59%)



Survey Results Legend Absolute Frequencies of answers Median Relative Frequencies of answers n=No. of responses av.=Mean md=Median dev.=Std. Dev. ab.=Abstention 0% Question text Right pole Left pole Scale Histogram Quality index Mean value is below the quality guideline. Mean is within the range of Mean value is within the Description of quality symbol tolerance for the quality quality guideline. guideline. 1. Rate this module 1.1) The module is well taught n=12 av.=3.42 md=3.5 dev.=0.67 Definitely agree Definitely disagree 0 0 n=12 av.=4.33 md=5 dev.=0.89 The criteria used in marking on the module have Definitely agree Definitely disagree been made clear in advance I have been given adequate feedback during the n=12 av.=3.08 md=3 dev.=0.79 Definitely agree Definitely disagree module 16.7% I have received sufficient advice and support with n=12 av.=3.67 md=4 dev.=0.65 Definitely agree Definitely disagree my studies on the module 33.3% 58.3% The module is well organised and runs smoothly n=12 av.=3.75 md=4 dev.=0.62 Definitely agree Definitely disagree Õ 6 0 I had access to good learning resources for the n=12 Definitely disagree Definitely agree av.=4 md=4 dev.=0.74 module 10 83.3% 0 16.7% n=12 av.=3.83 md=4 dev.=0.39 Overall I am satisfied with the quality of the Definitely agree Definitely disagree • module

ě

Microeconomics A (ECOM002) No. of responses = 14 (100%)



Absolute Frequencies of answers Relative Frequencies of answers Left pole Absolute Frequencies of answers 25 0 50 0 25 0 8 Right pole n=No. of responses av=Mean md=Median dev.=Std. Dev. ab.=Abstention

Quality index

Description of quality symbol

Legend

Question text

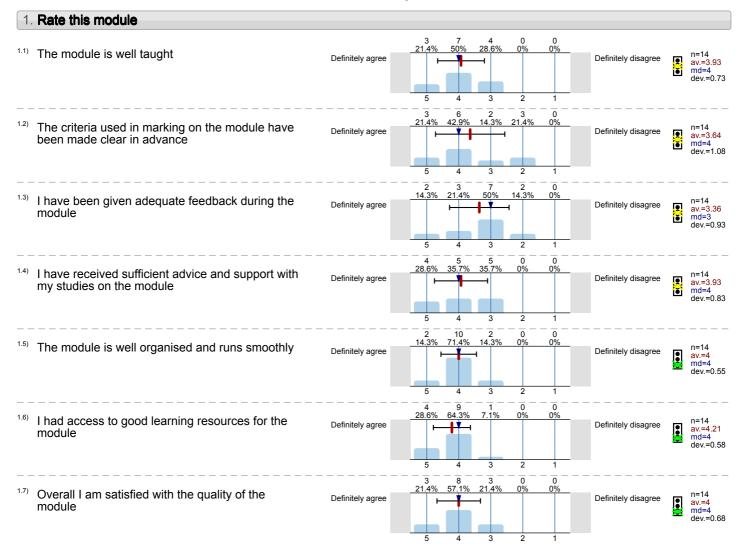
Mean value is below the quality guideline.

Scale

Mean is within the range of tolerance for the quality guideline.

Histogram

Mean value is within the quality guideline.



Quantitative Methods in Finance (ECOM053) No. of responses = 389 (87.61%)



Survey Results Legend Absolute Frequencies of answers Median Relative Frequencies of answers n=No. of responses av.=Mean md=Median dev.=Std. Dev. ab.=Abstention 0% Question text Right pole Left pole Scale Histogram Quality index Mean value is below the quality guideline. Mean is within the range of Mean value is within the Description of quality symbol tolerance for the quality quality guideline. guideline. 1. Rate this module 1.1) The module is well taught n=369 Definitely agree Definitely disagree av.=4.46 md=5 dev.=0.69 189 24 144 39.5% 0.3% n=365 av.=4.41 md=5 dev.=0.72 The criteria used in marking on the module have Definitely agree Definitely disagree been made clear in advance I have been given adequate feedback during the n=368 av.=4.16 md=4 dev.=0.84 Definitely agree Definitely disagree module 141 0.3% n=363 av.=4.33 md=4 I have received sufficient advice and support with Definitely agree Definitely disagree my studies on the module dev = 0.7733.5% n=370 av.=4.44 md=5 dev.=0.79 The module is well organised and runs smoothly Definitely agree Definitely disagree 199 120 30 0.6% I had access to good learning resources for the n=358 Definitely disagree Definitely agree av.=4.42 md=5 dev.=0.77 module 198 56.1% 131 18 37.1% 0.8% n=353 av.=4.47 md=5 dev.=0.71 Overall I am satisfied with the quality of the Definitely agree Definitely disagree module

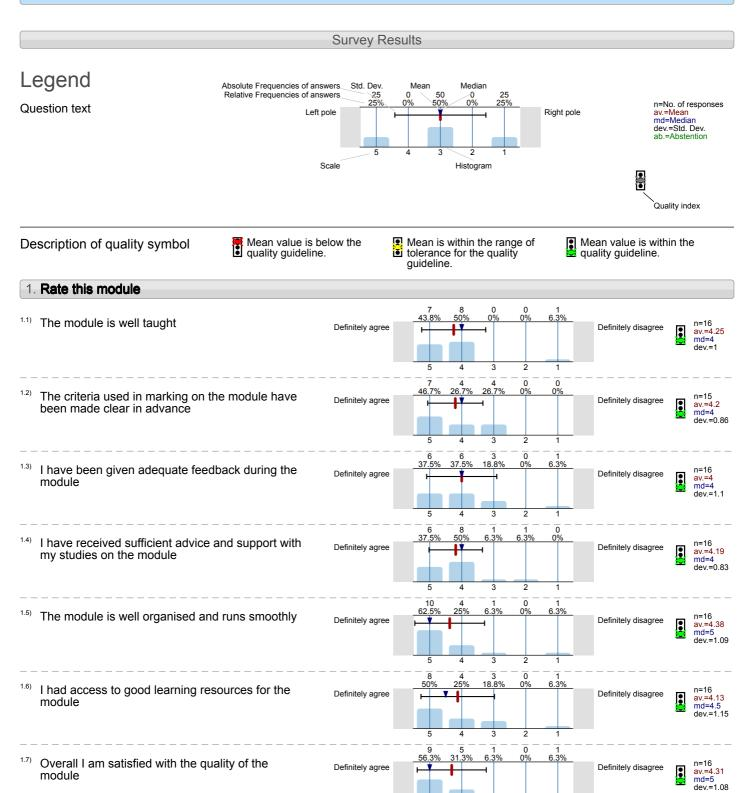
Quantitative Techniques (ECOM037) No. of responses = 62 (88.57%)



Survey Results Legend Absolute Frequencies of answers Median Relative Frequencies of answers n=No. of responses av.=Mean md=Median dev.=Std. Dev. ab.=Abstention 0% Question text Right pole Left pole Scale Histogram Quality index Mean value is below the quality guideline. Mean is within the range of Mean value is within the Description of quality symbol tolerance for the quality quality guideline. guideline. 1. Rate this module 1.1) The module is well taught Definitely agree Definitely disagree av.=4.47 md=5 dev.=0.74 26 28 n=61 av.=4.33 md=4 dev.=0.72 The criteria used in marking on the module have Definitely agree Definitely disagree been made clear in advance 15 24.6% I have been given adequate feedback during the n=61 av.=3.97 md=4 dev.=0.93 Definitely agree Definitely disagree module n=62 av.=4.26 md=4 I have received sufficient advice and support with Definitely agree Definitely disagree my studies on the module dev = 0.7941.9% The module is well organised and runs smoothly n=62 av.=4.45 md=5 dev.=0.62 Definitely agree Definitely disagree I had access to good learning resources for the n=61 Definitely disagree Definitely agree av.=4.34 md=4 dev.=0.79 module 29 47.5% n=61 av.=4.33 md=4 dev.=0.65 Overall I am satisfied with the quality of the Definitely agree Definitely disagree module

Time Series Analysis (ECOM014) No. of responses = 16 (76.19%)





Topics in Econometrics (ECOM085) No. of responses = 7 (63.64%)



Survey Results Legend Absolute Frequencies of answers Median Relative Frequencies of answers n=No. of responses av.=Mean md=Median dev.=Std. Dev. ab.=Abstention Question text Right pole Left pole Scale Histogram Quality index Mean value is below the quality guideline. Mean is within the range of Mean value is within the Description of quality symbol tolerance for the quality quality guideline. guideline. 1. Rate this module 1.1) The module is well taught n=7 av.=3.14 md=4 dev.=1.21 Definitely agree Definitely disagree 3 0 42 9% n=7 av.=3.29 md=3 dev.=1.25 The criteria used in marking on the module have Definitely agree Definitely disagree been made clear in advance 85.7% I have been given adequate feedback during the n=7 av.=3.71 md=4 dev.=0.76 Definitely agree Definitely disagree module 42 9% 14 I have received sufficient advice and support with n=7 av.=3.29 md=3 dev.=0.76 Definitely agree Definitely disagree my studies on the module 42.9% The module is well organised and runs smoothly n=7 av.=3 md=3 dev.=0.82 Definitely agree Definitely disagree Õ n 0 71.4% I had access to good learning resources for the n=7 av.=3.43 md=4 dev.=0.98 Definitely agree Definitely disagree • module ĕ 5 71.4% n=7 av.=3.29 md=3 dev.=0.49 Overall I am satisfied with the quality of the Definitely agree Definitely disagree module ě

Topics in Financial Economics (ECOM086) No. of responses = 6 (100%)



Survey Results Legend Absolute Frequencies of answers Median Relative Frequencies of answers n=No. of responses av.=Mean md=Median dev.=Std. Dev. ab.=Abstention Question text Right pole Left pole Scale Histogram Quality index Mean value is below the quality guideline. Mean is within the range of Mean value is within the Description of quality symbol tolerance for the quality quality guideline. guideline. 1. Rate this module 1.1) The module is well taught Definitely agree Definitely disagree av.=3.5 md=3.5 dev.=1.05 2 33.3% 16.7% 16.7% n=6 av.=2.83 md=2.5 dev.=1.47 The criteria used in marking on the module have Definitely agree Definitely disagree been made clear in advance 66.7% I have been given adequate feedback during the n=6 av.=3 md=3 dev.=0.63 Definitely agree Definitely disagree module 0 66.7% 16.7% I have received sufficient advice and support with Definitely agree Definitely disagree av.=3 md=3 dev.=0.63 my studies on the module ě 16.7% 33.3% The module is well organised and runs smoothly n=6 av.=3.17 md=3.5 dev.=0.98 Definitely agree Definitely disagree Õ 0 0 I had access to good learning resources for the Definitely disagree Definitely agree av.=3 md=3 dev.=1.1 module ĕ 16.7% 16.7% 50% 16.7% n=6 av.=3.33 md=3 dev.=1.03 Overall I am satisfied with the quality of the Definitely agree Definitely disagree module ě

Topics in Macroeconomics (ECOM083) No. of responses = 11 (100%)



Survey Results Legend Absolute Frequencies of answers Median Relative Frequencies of answers n=No. of responses av.=Mean md=Median dev.=Std. Dev. ab.=Abstention 0% Question text Right pole Left pole Scale Histogram Quality index Mean value is below the quality guideline. Mean is within the range of Mean value is within the Description of quality symbol tolerance for the quality quality guideline. guideline. 1. Rate this module 1.1) The module is well taught Definitely agree Definitely disagree av.=4.27 md=4 dev.=0.79 0 27.3% n=11 av.=3.73 md=4 dev.=1.19 The criteria used in marking on the module have Definitely agree Definitely disagree been made clear in advance 27.3% I have been given adequate feedback during the n=11 av.=3.91 md=4 dev.=0.7 Definitely agree Definitely disagree module 45 36.4% 9.1% I have received sufficient advice and support with n=11 av.=3.55 md=4 dev.=0.82 Definitely agree Definitely disagree my studies on the module 36.4% 18.2% The module is well organised and runs smoothly n=11 av.=3.73 md=4 dev.=1.1 Definitely agree Definitely disagree Õ 0 36.4% 36.4% 27.3% I had access to good learning resources for the n=11 Definitely disagree Definitely agree av.=4.09 md=4 dev.=0.83 module 45.5% 36.4% n=11 av.=3.91 md=4 dev.=1.14 Overall I am satisfied with the quality of the Definitely agree Definitely disagree • module ě

Topics in Microeconomics (ECOM084) No. of responses = 3 (100%)



Survey Results Legend Absolute Frequencies of answers Median Relative Frequencies of answers n=No. of responses av.=Mean md=Median dev.=Std. Dev. ab.=Abstention 0% Question text Right pole Left pole Scale Histogram Quality index Mean value is below the quality guideline. Mean is within the range of Mean value is within the Description of quality symbol tolerance for the quality quality guideline. guideline. 1. Rate this module 1.1) The module is well taught n=3 av.=4.33 md=4 dev.=0.58 Definitely agree Definitely disagree 0 0 0 66.7% n=3 av.=3.67 md=4 dev.=0.58 The criteria used in marking on the module have Definitely agree Definitely disagree been made clear in advance 0 0% 0 66.7% I have been given adequate feedback during the n=3 av.=4.33 md=4 dev.=0.58 Definitely agree 1 Definitely disagree module 0 0 66. 33.3% n=3 av.=4.67 md=5 I have received sufficient advice and support with Definitely agree Definitely disagree my studies on the module dev = 0.582 66.7% The module is well organised and runs smoothly n=3 av.=4.33 md=4 dev.=0.58 Definitely agree Definitely disagree 0 0 0 0 100% I had access to good learning resources for the Definitely agree Definitely disagree av.=4 md=4 dev.=0 module 0 100% Overall I am satisfied with the quality of the n=3 av.=4 md=4 dev.=0 Definitely agree Definitely disagree module