Behavioural Economics (ECN374) No. of responses = 29 (72.5%)



Survey Results Legend Absolute Frequencies of answers Median Relative Frequencies of answers n=No. of responses av.=Mean md=Median dev.=Std. Dev. ab.=Abstention 0% Question text Right pole Left pole Scale Histogram Quality index Mean value is below the quality guideline. Mean is within the range of Mean value is within the Description of quality symbol tolerance for the quality quality guideline. guideline. 1. Rate this module 1.1) The module is well taught Definitely agree Definitely disagree av.=4.1 md=4 dev.=0.72 10 6 20.7% 10.3% 34.5% n=29 av.=3.07 md=3 dev.=1.25 The criteria used in marking on the module have Definitely agree Definitely disagree been made clear in advance 48.3% 24.1% I have been given adequate feedback during the n=29 av.=3.48 md=4 dev.=0.99 Definitely agree Definitely disagree module 10.3% 24.1% I have received sufficient advice and support with n=29 av.=3.34 md=4 dev.=1.32 Definitely agree Definitely disagree my studies on the module 10.3% 48.3% 37.9% n=29 av.=4.17 md=4 dev.=0.89 The module is well organised and runs smoothly Definitely agree Definitely disagree 12 41.4% 27.6% I had access to good learning resources for the n=29 Definitely agree Definitely disagree av.=3.72 md=4 dev.=0.92 module ĕ 14 13.8% n=29 av.=4.03 md=4 dev.=0.87 Overall I am satisfied with the quality of the Definitely agree Definitely disagree module

Business Cycles (ECN346) No. of responses = 21 (75%)



Survey Results Absolute Frequencies of answers Median Right pole Left pole

Question text

Legend

Relative Frequencies of answers Scale Histogram

n=No. of responses av.=Mean md=Median dev.=Std. Dev. ab.=Abstention




Description of quality symbol

Mean value is below the quality guideline.

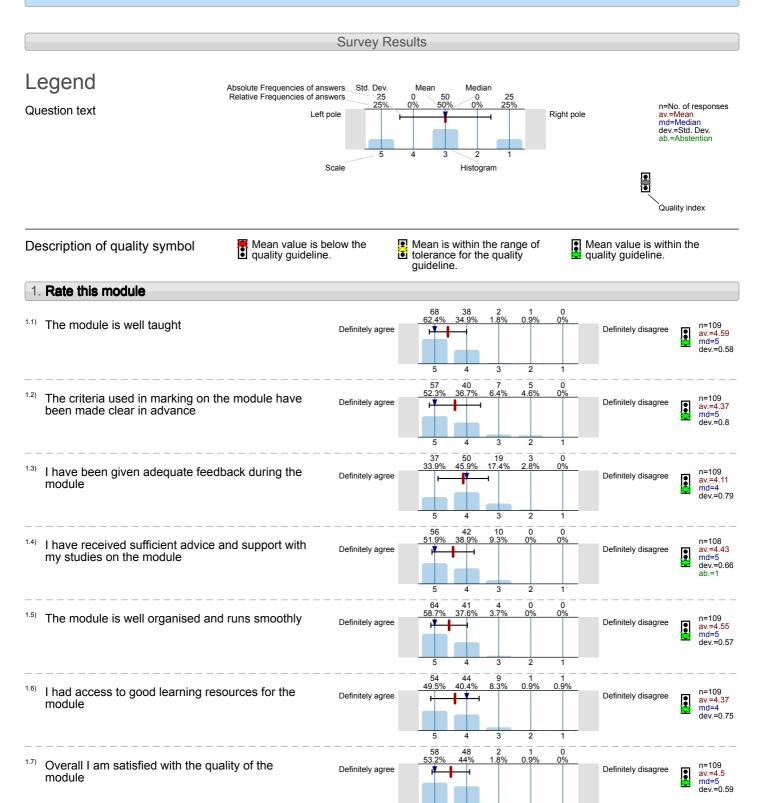
Mean is within the range of tolerance for the quality guideline.

Mean value is within the quality guideline.



Corporate Finance 2 (ECN372) No. of responses = 109 (71.24%)





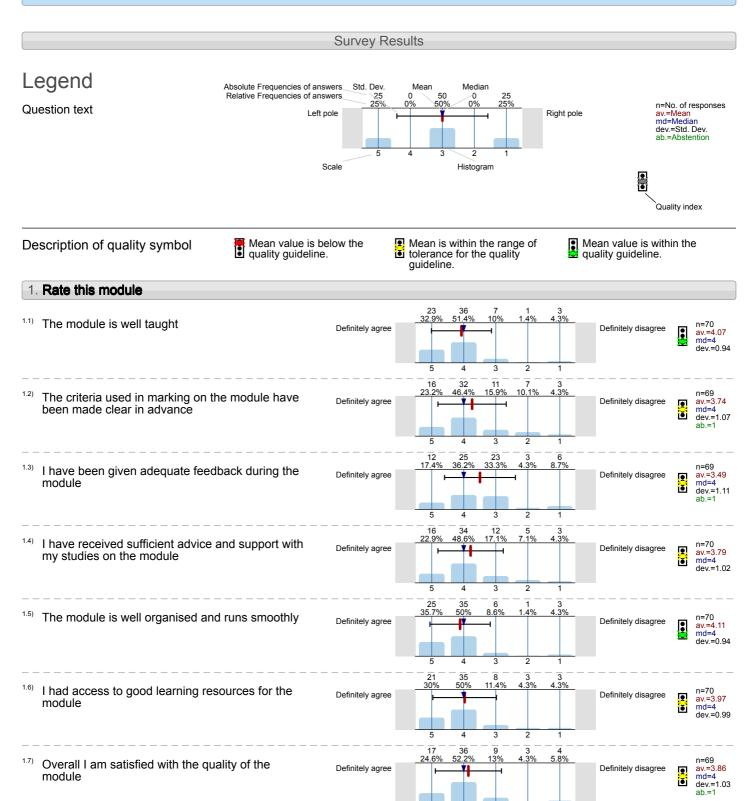
Economics of Technology and Innovation (ECN344) No. of responses = 71 (75.53%)



Survey Results Legend Absolute Frequencies of answers Median Relative Frequencies of answers n=No. of responses av.=Mean md=Median dev.=Std. Dev. ab.=Abstention 0% Question text Right pole Left pole Scale Histogram Quality index Mean value is below the quality guideline. Mean is within the range of Mean value is within the Description of quality symbol tolerance for the quality quality guideline. guideline. 1. Rate this module 1.1) The module is well taught n=71 av.=4.38 md=4 dev.=0.57 Definitely disagree Definitely agree 29 10 28 n=71 av.=4.13 md=4 dev.=0.91 The criteria used in marking on the module have Definitely agree Definitely disagree been made clear in advance 18 25.4% I have been given adequate feedback during the n=71 av.=3.96 md=4 dev.=0.9 Definitely agree Definitely disagree module I have received sufficient advice and support with n=71 av.=4.1 md=4 Definitely agree Definitely disagree my studies on the module dev = 0.8338% n=71 av.=4.45 md=5 dev.=0.65 The module is well organised and runs smoothly Definitely agree Definitely disagree 21 37 11 I had access to good learning resources for the n=71 Definitely disagree Definitely agree av.=4.04 md=4 dev.=0.84 module 49.3% 9.9% n=71 av.=4.23 md=4 dev.=0.74 Overall I am satisfied with the quality of the Definitely agree Definitely disagree module

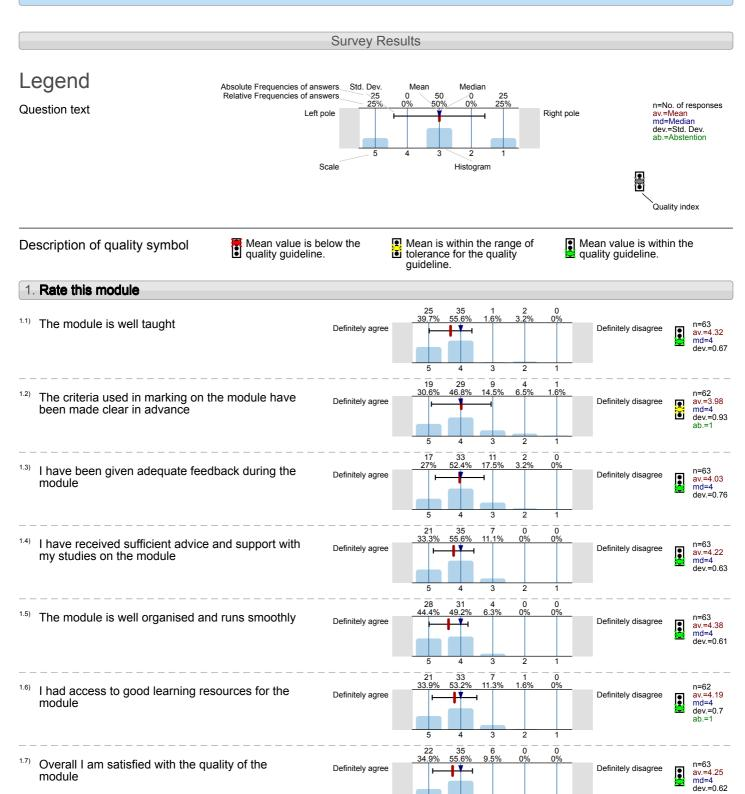
Futures and Options (ECN358) No. of responses = 70 (68.63%)





Industrial Economics (ECN331) No. of responses = 63 (77.78%)

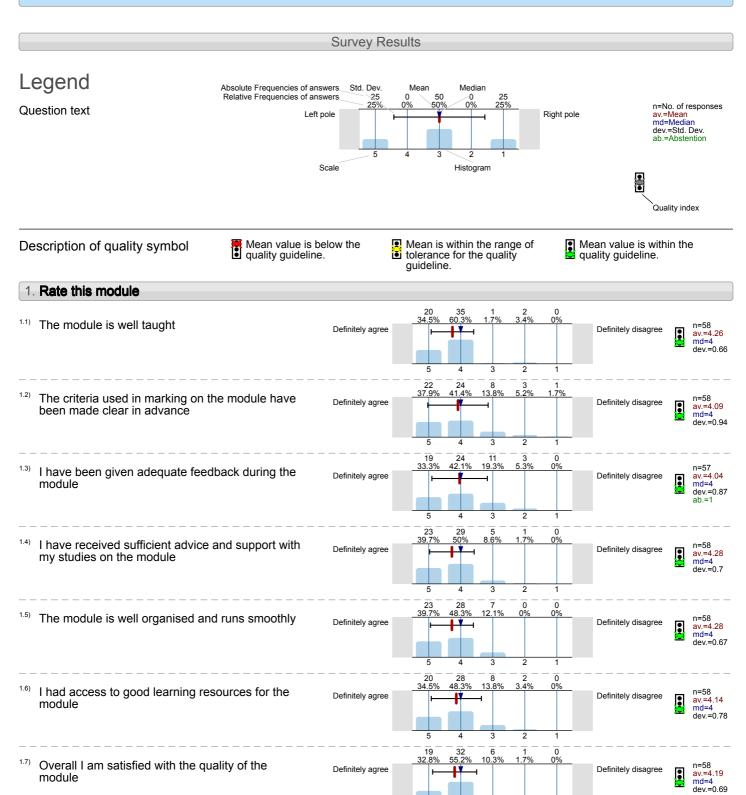




Labour Economics (ECN356) No. of responses = 58 (69.05%)



Page 1



Public Economics (ECN352) No. of responses = 41 (85.42%)



Survey Results Legend Absolute Frequencies of answers Median Relative Frequencies of answers n=No. of responses av.=Mean md=Median dev.=Std. Dev. ab.=Abstention 0% Question text Right pole Left pole Scale Histogram Quality index Mean value is below the quality guideline. Mean is within the range of Mean value is within the Description of quality symbol tolerance for the quality quality guideline. guideline. 1. Rate this module n=40 av.=3.45 md=4 dev.=1.08 ab.=1 1.1) The module is well taught Definitely agree Definitely disagree 17 10 41.5% n=41 av.=3.61 md=4 dev.=1.07 The criteria used in marking on the module have Definitely agree Definitely disagree been made clear in advance ě n=40 av.=3.38 md=3 dev.=0.93 ab.=1 I have been given adequate feedback during the Definitely agree Definitely disagree module ĕ 13 4.2% 28.9% 34 18.4% n=38 I have received sufficient advice and support with av.=3.47 md=3 dev.=1.01 Definitely agree Definitely disagree my studies on the module n=40 av.=3.55 md=4 dev.=1.08 ab.=1 42 22.5% The module is well organised and runs smoothly Definitely agree Definitely disagree Õ 12 10 n=39 av.=3.62 md=4 dev.=1.09 ab.=2 30.8% 23.1% 20.5% I had access to good learning resources for the Definitely disagree Definitely agree module ĕ 26.8% 34.1% 19.5% n=41 av.=3.17 md=3 dev.=1.18 Overall I am satisfied with the quality of the Definitely agree Definitely disagree module

ě