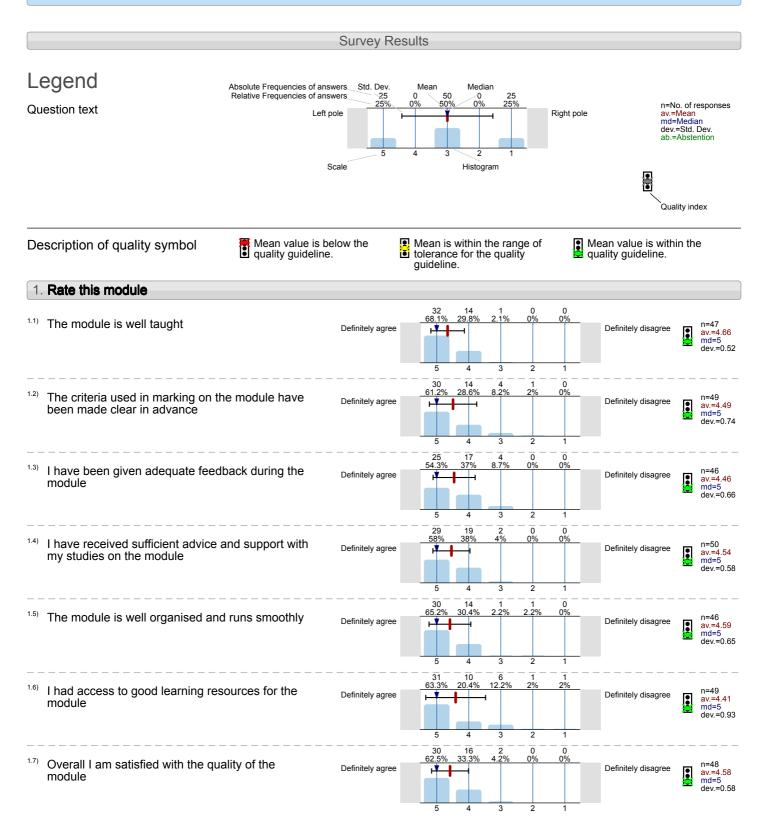
Advanced Asset Pricing and Modelling (ECOM044) No. of responses = 51 (75%)





Alternative Investments (ECOM076) No. of responses = 61 (36.75%)



Survey Results Legend Absolute Frequencies of answers Median Relative Frequencies of answers n=No. of responses av.=Mean md=Median dev.=Std. Dev. ab.=Abstention 0% Question text Right pole Left pole Scale Histogram Quality index Mean value is below the quality guideline. Mean is within the range of Mean value is within the Description of quality symbol tolerance for the quality quality guideline. guideline. 1. Rate this module 1.1) The module is well taught Definitely agree Definitely disagree av.=4.03 md=4 dev.=0.85 19 13 26 n=60 av.=4.02 md=4 dev.=0.87 The criteria used in marking on the module have Definitely agree Definitely disagree been made clear in advance 15 25.9% I have been given adequate feedback during the n=58 av.=3.95 md=4 dev.=0.89 Definitely agree Definitely disagree module 24 40.7% 23.7% I have received sufficient advice and support with n=59 av.=3.97 md=4 dev.=0.87 Definitely agree Definitely disagree my studies on the module 14.3% n=56 av.=3.84 md=4 dev.=1.14 The module is well organised and runs smoothly Definitely agree Definitely disagree Õ 47.4% 15.8% I had access to good learning resources for the n=57 Definitely agree Definitely disagree av.=3.93 md=4 dev.=0.94 module ĕ 16 23 13 23.2% 28.6% n=56 av.=3.89 md=4 dev.=0.95 Overall I am satisfied with the quality of the Definitely agree Definitely disagree • module ě

Applied Future and Options (ECOM064) No. of responses = 16 (42.11%)



Survey Results Legend Absolute Frequencies of answers Median Relative Frequencies of answers n=No. of responses av.=Mean md=Median dev.=Std. Dev. ab.=Abstention 0% Question text Right pole Left pole Scale Histogram Quality index Mean value is below the quality guideline. Mean is within the range of Mean value is within the Description of quality symbol tolerance for the quality quality guideline. guideline. 1. Rate this module 1.1) The module is well taught Definitely agree Definitely disagree av.=4.5 md=5 dev.=0.73 10 18.8% n=16 av.=4.31 md=5 dev.=1.01 The criteria used in marking on the module have Definitely agree Definitely disagree been made clear in advance 0 I have been given adequate feedback during the n=16 av.=4.31 md=5 dev.=0.87 Definitely agree Definitely disagree module 10 0 66.7 I have received sufficient advice and support with n=15 av.=4.47 md=5 Definitely agree Definitely disagree my studies on the module dev = 0.8343.8% The module is well organised and runs smoothly 43.8% n=16 av.=4.25 md=4 dev.=0.86 Definitely agree Definitely disagree 8 3 I had access to good learning resources for the n=15 Definitely disagree Definitely agree av.=4.2 md=5 dev.=1.01 module 11 68.8% 18.8% n=16 av.=4.56 md=5 dev.=0.73 Overall I am satisfied with the quality of the Definitely agree 1 Definitely disagree module

Applied Risk Management (ECOM059) No. of responses = 35 (63.64%)



Survey Results Legend Absolute Frequencies of answers Median Relative Frequencies of answers n=No. of responses av.=Mean md=Median dev.=Std. Dev. ab.=Abstention 0% Question text Right pole Left pole Scale Histogram Quality index Mean value is below the quality guideline. Mean is within the range of Mean value is within the Description of quality symbol tolerance for the quality quality guideline. guideline. 1. Rate this module 1.1) The module is well taught Definitely agree Definitely disagree av.=4.26 md=4 dev.=0.56 15 12 0 0 20.6% n=34 av.=4.15 md=4 dev.=0.74 The criteria used in marking on the module have Definitely agree Definitely disagree been made clear in advance 15 42.9% 11 31.4% 0 0% I have been given adequate feedback during the n=35 av.=3.94 md=4 dev.=0.76 Definitely agree Definitely disagree module 0 51 n=35 av.=4.03 md=4 I have received sufficient advice and support with Definitely agree Definitely disagree my studies on the module dev = 0.7148.6% n=35 av.=4.11 md=4 dev.=0.72 The module is well organised and runs smoothly Definitely agree Definitely disagree 16 7<u>%</u> 10 0 45 25.7% I had access to good learning resources for the n=35 Definitely disagree Definitely agree av.=4.03 md=4 dev.=0.75 module 18 17 31.4% 51.4% n=35 av.=4.14 md=4 dev.=0.69 Overall I am satisfied with the quality of the Definitely agree Definitely disagree module

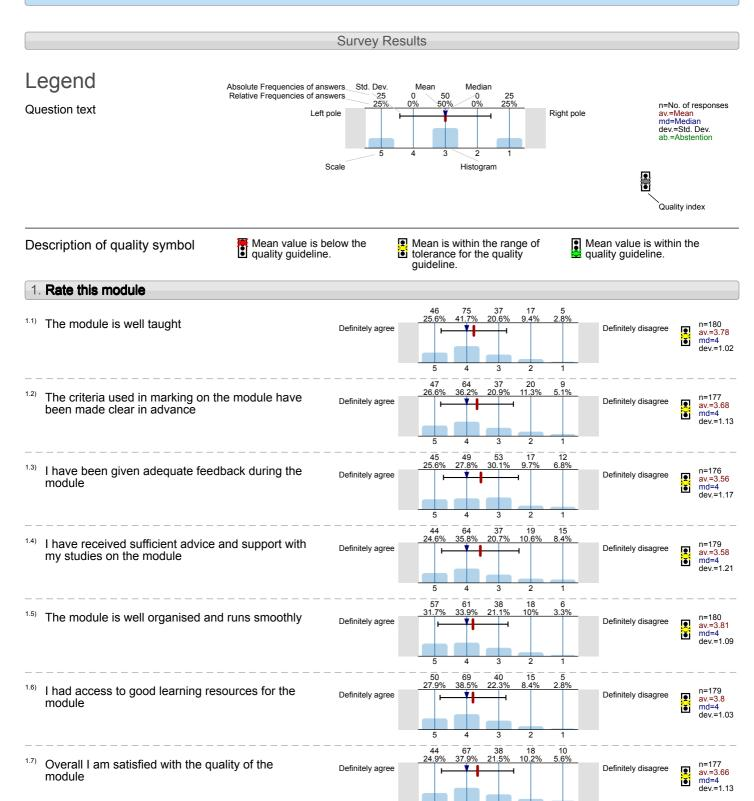
Applied Wealth Management (ECOM079) No. of responses = 11 (61.11%)



Survey Results Legend Absolute Frequencies of answers Median Relative Frequencies of answers n=No. of responses av.=Mean md=Median dev.=Std. Dev. ab.=Abstention 0% Question text Right pole Left pole Scale Histogram Quality index Mean value is below the quality guideline. Mean is within the range of Mean value is within the Description of quality symbol tolerance for the quality quality guideline. guideline. 1. Rate this module 1.1) The module is well taught Definitely agree Definitely disagree av.=4.2 md=4 dev.=0.79 0 0 n=10 av.=4.1 md=4 dev.=0.74 The criteria used in marking on the module have Definitely agree Definitely disagree been made clear in advance 63.6% I have been given adequate feedback during the n=11 av.=4.18 md=4 dev.=0.6 Definitely agree Definitely disagree module 9.1% 18.2% I have received sufficient advice and support with n=11 av.=3.82 md=4 dev.=1.08 Definitely agree Definitely disagree my studies on the module 10% The module is well organised and runs smoothly 0% n=10 av.=4.2 md=4 dev.=0.92 Definitely agree Definitely disagree 0 45.5% I had access to good learning resources for the n=11 Definitely disagree Definitely agree av.=4.36 md=4 dev.=0.67 module 45.5% 9.1% n=11 av.=4.09 md=4 dev.=0.94 Overall I am satisfied with the quality of the Definitely agree Definitely disagree module

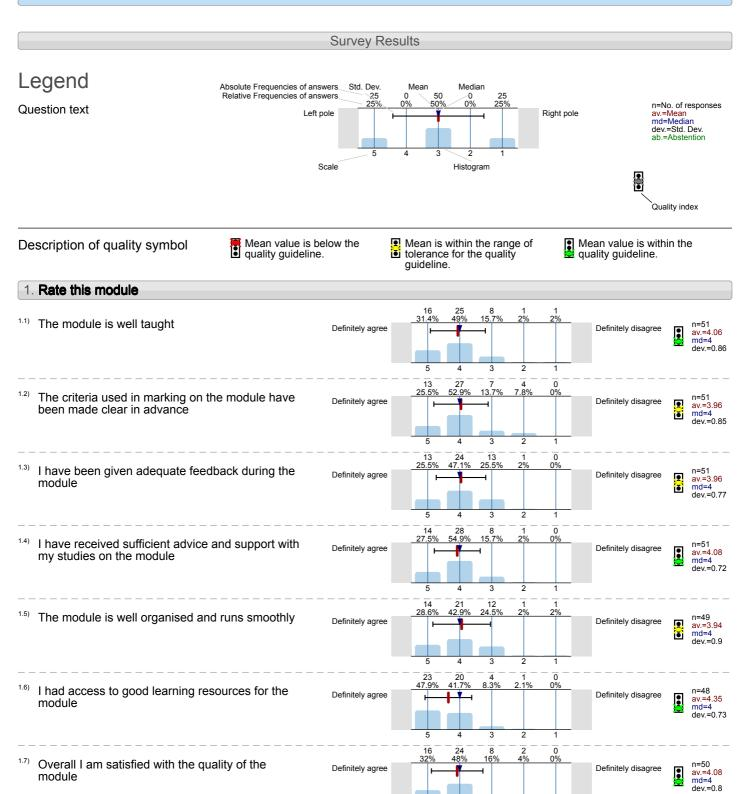
Asset Management (ECOM057) No. of responses = 188 (49.6%)





Banking Regulation (ECOM069) No. of responses = 51 (48.11%)





Behavioural Finance (ECCL010/ECOM038) No. of responses = 71 (51.08%)



Survey Results Legend Absolute Frequencies of answers Median Relative Frequencies of answers n=No. of responses av.=Mean md=Median dev.=Std. Dev. ab.=Abstention 0% Question text Right pole Left pole Scale Histogram Quality index Mean value is below the quality guideline. Mean is within the range of Mean value is within the Description of quality symbol tolerance for the quality quality guideline. guideline. 1. Rate this module 1.1) The module is well taught Definitely agree Definitely disagree av.=3.84 md=4 dev.=0.99 18 22 22 n=66 av.=3.88 md=4 dev.=0.95 The criteria used in marking on the module have Definitely agree Definitely disagree been made clear in advance ě 23 34.3% I have been given adequate feedback during the n=67 av.=3.79 md=4 dev.=0.99 Definitely agree Definitely disagree module I have received sufficient advice and support with n=68 av.=3.74 md=4 dev.=1.02 Definitely agree Definitely disagree my studies on the module 27.9% The module is well organised and runs smoothly 32.4% n=68 av.=3.88 md=4 dev.=0.99 Definitely agree Definitely disagree Õ 20 30.3% I had access to good learning resources for the n=66 Definitely agree Definitely disagree av.=3.74 md=4 dev.=1.01 module ĕ 18 19 29.2% n=65 av.=3.85 md=4 dev.=0.94 Overall I am satisfied with the quality of the Definitely agree Definitely disagree module ě

Bond Market Strategies (ECOM074) No. of responses = 111 (44.22%)



Survey Results Legend Absolute Frequencies of answers Median Relative Frequencies of answers n=No. of responses av.=Mean md=Median dev.=Std. Dev. ab.=Abstention 0% Question text Right pole Left pole Scale Histogram Quality index Mean value is below the quality guideline. Mean is within the range of Mean value is within the Description of quality symbol tolerance for the quality quality guideline. guideline. 1. Rate this module 1.1) The module is well taught Definitely agree Definitely disagree av.=4.33 md=5 dev.=0.87 56 33 10 0.9% n=106 av.=4.29 md=5 dev.=0.93 The criteria used in marking on the module have Definitely agree Definitely disagree been made clear in advance 39 7.1% I have been given adequate feedback during the n=105 av.=4.15 md=4 dev.=0.93 Definitely agree Definitely disagree module 38 n=105 av.=4.21 md=4 I have received sufficient advice and support with Definitely agree Definitely disagree my studies on the module dev = 0.929.5% n=105 av.=4.41 md=5 dev.=0.88 The module is well organised and runs smoothly Definitely agree Definitely disagree 32 I had access to good learning resources for the n=103 Definitely disagree Definitely agree av.=4.37 md=5 dev.=0.9 module 38 51.9% 36.5% n=104 av.=4.36 md=5 dev.=0.81 Overall I am satisfied with the quality of the Definitely agree Definitely disagree module

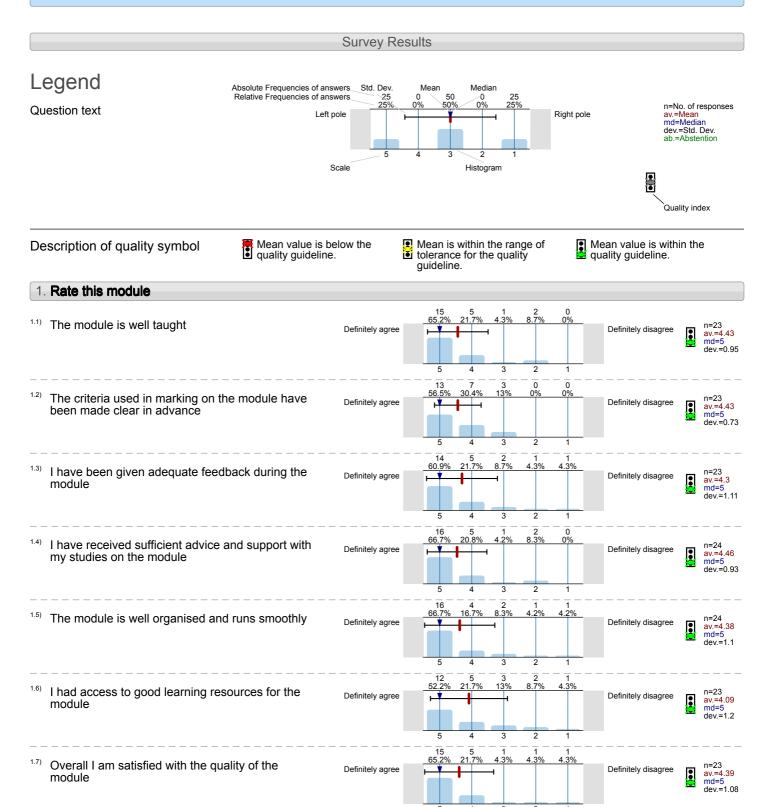
Cases in Business Finance (ECOM070) No. of responses = 73 (68.22%)



Survey Results Legend Absolute Frequencies of answers Median Relative Frequencies of answers n=No. of responses av.=Mean md=Median dev.=Std. Dev. ab.=Abstention Question text Right pole Left pole Scale Histogram Quality index Mean value is below the quality guideline. Mean is within the range of Mean value is within the Description of quality symbol tolerance for the quality quality guideline. guideline. 1. Rate this module 1.1) The module is well taught Definitely agree Definitely disagree av.=3.47 md=3.5 dev.=0.96 28 16 15 n=66 av.=3.77 md=4 dev.=1 The criteria used in marking on the module have Definitely agree Definitely disagree been made clear in advance I have been given adequate feedback during the n=71 av.=3.42 md=3 dev.=0.97 Definitely agree Definitely disagree module 8 11.8% 32.4% I have received sufficient advice and support with Definitely agree Definitely disagree av.=3.47 md=3.5 dev.=1.13 my studies on the module 25.7% 10% The module is well organised and runs smoothly Definitely agree Definitely disagree av.=3.57 md=4 dev.=1.1 Õ I had access to good learning resources for the n=69 Definitely disagree Definitely agree av.=3.7 md=4 dev.=1.08 module ĕ 10 31.9% n=69 av.=3.57 md=4 dev.=0.95 Overall I am satisfied with the quality of the Definitely agree Definitely disagree 9 module ě

Credit Ratings (ECOM091) No. of responses = 24 (82.76%)





Econometrics B (ECCL007/ECOM032) No. of responses = 19 (79.17%)



Survey Results Legend Absolute Frequencies of answers Median Relative Frequencies of answers n=No. of responses av.=Mean md=Median dev.=Std. Dev. ab.=Abstention 0% Question text Right pole Left pole Scale Histogram Quality index Mean value is below the quality guideline. Mean is within the range of Mean value is within the Description of quality symbol tolerance for the quality quality guideline. guideline. 1. Rate this module 1.1) The module is well taught Definitely disagree Definitely agree av.=4.41 md=4 dev.=0.51 3 16.7% 0 66.7% n=18 av.=4.44 md=5 dev.=0.92 The criteria used in marking on the module have Definitely agree Definitely disagree been made clear in advance 0 61 I have been given adequate feedback during the n=18 av.=4.28 md=4 dev.=0.57 Definitely agree 17 Definitely disagree module 9 4<u>7.4%</u> 0 I have received sufficient advice and support with n=19 av.=4.32 md=4 Definitely agree Definitely disagree my studies on the module dev = 0.6710.5% 78.9% n=19 av.=4.68 md=5 dev.=0.67 The module is well organised and runs smoothly Definitely agree Definitely disagree 10 31.6% 10.5% I had access to good learning resources for the n=19 Definitely disagree Definitely agree av.=4.32 md=5 dev.=0.89 module 10 44.4%

module

Overall I am satisfied with the quality of the

Definitely agree

55.6%

n=18 av.=4.56 md=5 dev.=0.51

Definitely disagree

Empirical Finance (ECOM042) No. of responses = 18 (90%)



Survey Results Legend Absolute Frequencies of answers Median Relative Frequencies of answers n=No. of responses av.=Mean md=Median dev.=Std. Dev. ab.=Abstention 0% Question text Right pole Left pole Scale Histogram Quality index Mean value is below the quality guideline. Mean is within the range of Mean value is within the Description of quality symbol tolerance for the quality quality guideline. guideline. 1. Rate this module 1.1) The module is well taught Definitely agree Definitely disagree av.=4.56 md=5 dev.=0.78 6 n=17 av.=4.35 md=5 dev.=0.86 The criteria used in marking on the module have Definitely agree Definitely disagree been made clear in advance 16.7% I have been given adequate feedback during the n=18 av.=4.11 md=4.5 dev.=1.08 Definitely agree Definitely disagree module 17.6% n=17 av.=4.41 md=5 I have received sufficient advice and support with Definitely agree Definitely disagree my studies on the module dev = 0.9466.7% 16.7% The module is well organised and runs smoothly n=18 av.=4.5 md=5 dev.=0.79 Definitely agree Definitely disagree تر 27.8% I had access to good learning resources for the n=18 Definitely disagree Definitely agree av.=4.44 md=5 dev.=0.86 module 17.6% 70.6% n=17 av.=4.53 md=5 dev.=0.87 Overall I am satisfied with the quality of the Definitely agree Definitely disagree module

Empirical Macroeconomics (ECOM056) No. of responses = 12 (85.71%)



Survey Results Legend Absolute Frequencies of answers Median Relative Frequencies of answers n=No. of responses av.=Mean md=Median dev.=Std. Dev. ab.=Abstention 0% Question text Right pole Left pole Scale Histogram Quality index Mean value is below the quality guideline. Mean is within the range of Mean value is within the Description of quality symbol tolerance for the quality quality guideline. guideline. 1. Rate this module 1.1) The module is well taught Definitely agree Definitely disagree av.=4.58 md=5 dev.=0.67 6 0 0 n=12 av.=4.17 md=4 dev.=0.72 The criteria used in marking on the module have Definitely agree Definitely disagree been made clear in advance 0 0% I have been given adequate feedback during the n=12 av.=4.17 md=4 dev.=0.83 Definitely agree Definitely disagree module 0 33.3% 16.7% n=12 av.=4.33 md=4.5 I have received sufficient advice and support with Definitely agree Definitely disagree my studies on the module dev = 0.7833.3% 66.7% n=12 av.=4.67 md=5 dev.=0.49 The module is well organised and runs smoothly Definitely agree Definitely disagree 1 8 0 18.2% I had access to good learning resources for the n=11 Definitely disagree Definitely agree av.=4.64 md=5 dev.=0.67 module 58.3% 41.7% n=12 av.=4.58 md=5 dev.=0.51 Overall I am satisfied with the quality of the Definitely agree Definitely disagree module

Empirical Microeconomics (ECOM089) No. of responses = 9 (75%)



Survey Results Legend Absolute Frequencies of answers Median Relative Frequencies of answers n=No. of responses av.=Mean md=Median dev.=Std. Dev. ab.=Abstention Question text Right pole Left pole Scale Histogram Quality index Mean value is below the quality guideline. Mean is within the range of Mean value is within the Description of quality symbol tolerance for the quality quality guideline. guideline. 1. Rate this module 1.1) The module is well taught Definitely agree Definitely disagree av.=4.11 md=4 dev.=0.6 33.3% n=9 av.=3.11 md=3 dev.=1.45 The criteria used in marking on the module have Definitely agree Definitely disagree been made clear in advance ě 4 44.4% I have been given adequate feedback during the n=9 av.=3.67 md=4 dev.=0.71 Definitely agree Definitely disagree module 0 33.3% 55.6% I have received sufficient advice and support with n=9 av.=3.56 md=3 dev.=0.73 Definitely agree Definitely disagree my studies on the module 6 66.7% 11.1% The module is well organised and runs smoothly n=9 av.=3.89 md=4 dev.=0.6 Definitely agree Definitely disagree Õ 0 I had access to good learning resources for the n=8 Definitely disagree Definitely agree av.=4 md=4 dev.=0.53 module 33.3% 66.7% n=9 av.=3.67 md=4 dev.=0.5 Overall I am satisfied with the quality of the Definitely agree Definitely disagree module ě

Eviews and Data Analysis for Research (ECOM094) No. of responses = 234 (35.51%)



Survey Results Legend Absolute Frequencies of answers Median Relative Frequencies of answers n=No. of responses av.=Mean md=Median dev.=Std. Dev. ab.=Abstention 0% Question text Right pole Left pole Scale Histogram Quality index Mean value is below the quality guideline. Mean is within the range of Mean value is within the Description of quality symbol tolerance for the quality quality guideline. guideline. 1. Rate this module 1.1) The module is well taught n=213 av.=3.94 md=4 dev.=0.83 Definitely agree Definitely disagree 53 98 47 13 n=215 av.=3.85 md=4 dev.=0.93 The criteria used in marking on the module have Definitely agree Definitely disagree been made clear in advance ě 59 26.9% 93 I have been given adequate feedback during the n=219 av.=3.77 md=4 dev.=0.94 Definitely agree Definitely disagree module 12 103 46.8 0.9% n=220 av.=3.78 md=4 I have received sufficient advice and support with Definitely agree Definitely disagree my studies on the module dev = 0.85108 49.1% n=220 av.=3.93 md=4 dev.=0.81 The module is well organised and runs smoothly Definitely agree Definitely disagree Õ 97 44.9% 24.5% I had access to good learning resources for the n=216 av.=3.91 md=4 dev.=0.84 Definitely disagree Definitely agree • module ĕ 51 113 40 n=216 av.=3.93 md=4 dev.=0.84 Overall I am satisfied with the quality of the Definitely agree Definitely disagree 9 module ě

Financial Derivatives (ECCL014/ECOM026) No. of responses = 160 (44.69%)



Survey Results Legend Absolute Frequencies of answers Median Relative Frequencies of answers n=No. of responses av.=Mean md=Median dev.=Std. Dev. ab.=Abstention 0% Question text Right pole Left pole Scale Histogram Quality index Mean value is below the quality guideline. Mean is within the range of Mean value is within the Description of quality symbol tolerance for the quality quality guideline. guideline. 1. Rate this module 1.1) The module is well taught Definitely agree Definitely disagree av.=4.41 md=5 dev.=0.71 54 19 n=149 av.=4.27 md=4 dev.=0.86 The criteria used in marking on the module have Definitely agree Definitely disagree been made clear in advance 28 19% I have been given adequate feedback during the n=147 av.=4.07 md=4 dev.=0.88 Definitely agree Definitely disagree module 59 55 n=153 av.=4.08 md=4 I have received sufficient advice and support with Definitely agree Definitely disagree my studies on the module dev =0.89 10 n=151 av.=4.36 md=4 dev.=0.73 The module is well organised and runs smoothly Definitely agree Definitely disagree 60 I had access to good learning resources for the n=149 Definitely disagree Definitely agree av.=4.33 md=4 dev.=0.76 module 62 43.1% n=144 av.=4.38 md=4 dev.=0.72 Overall I am satisfied with the quality of the Definitely agree Definitely disagree module

module

module

Overall I am satisfied with the quality of the

Financial Econometrics (ECOM025) No. of responses = 19 (82.61%)



ĕ

9

ě

Definitely disagree

n=19 av.=3.05 md=3 dev.=0.62

Page 1

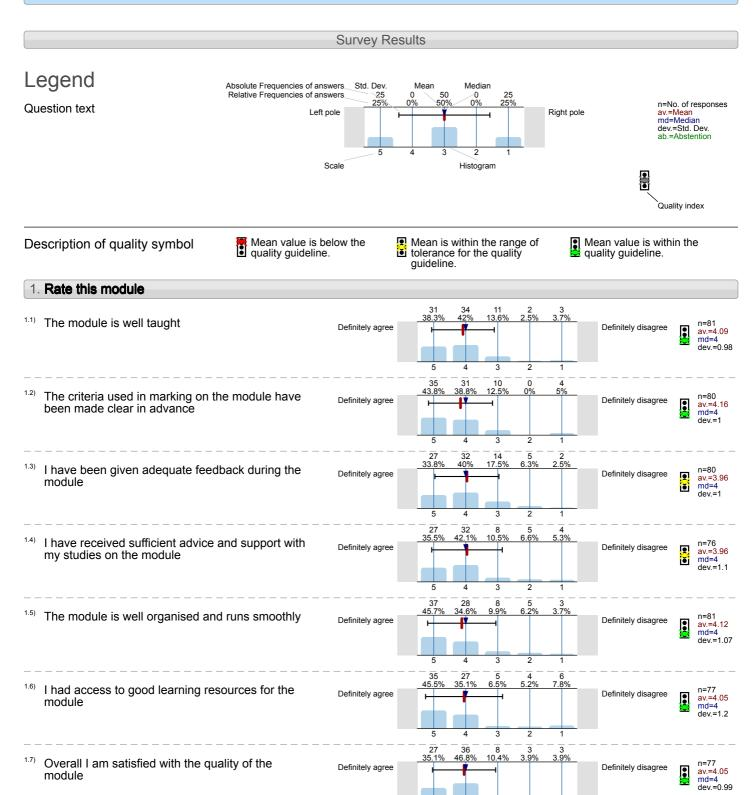
Survey Results Legend Absolute Frequencies of answers Median Relative Frequencies of answers n=No. of responses av.=Mean md=Median dev.=Std. Dev. ab.=Abstention 0% Question text Right pole Left pole Scale Histogram Quality index Mean value is below the quality guideline. Mean is within the range of Mean value is within the Description of quality symbol tolerance for the quality quality guideline. guideline. 1. Rate this module 1.1) The module is well taught Definitely agree Definitely disagree av.=3.28 md=3 dev.=0.75 8 6 44.4% n=18 av.=3.44 md=3 dev.=0.86 The criteria used in marking on the module have Definitely agree Definitely disagree been made clear in advance ě 6 33.3% I have been given adequate feedback during the n=18 av.=3.39 md=3.5 dev.=0.85 Definitely agree Definitely disagree module 0 35.3% I have received sufficient advice and support with n=17 av.=3.41 md=4 dev.=0.71 Definitely agree Definitely disagree my studies on the module 55.6% The module is well organised and runs smoothly n=18 av.=3 md=3 dev.=0.69 Definitely agree Definitely disagree Õ 0 44.4% I had access to good learning resources for the n=18 Definitely agree Definitely disagree • av.=3.33 md=3 dev.=0.69

Definitely agree

__ 12 63.2%

International Finance (ECCL008/ECOM035) No. of responses = 84 (57.93%)





Macroeconomics B (ECCL004/ECOM009) No. of responses = 9 (64.29%)



Survey Results Legend Absolute Frequencies of answers Median Relative Frequencies of answers n=No. of responses av.=Mean md=Median dev.=Std. Dev. ab.=Abstention Question text Right pole Left pole Scale Histogram Quality index Mean value is below the quality guideline. Mean is within the range of Mean value is within the Description of quality symbol tolerance for the quality quality guideline. guideline. 1. Rate this module 1.1) The module is well taught Definitely agree Definitely disagree av.=4 md=4 dev.=0.71 0 0 44 4% 44 4% n=9 av.=3.67 md=4 dev.=0.71 The criteria used in marking on the module have Definitely agree Definitely disagree been made clear in advance 0 55.6% I have been given adequate feedback during the n=9 av.=3.56 md=3 dev.=0.73 Definitely agree Definitely disagree module 44.4% 33.3% I have received sufficient advice and support with n=9 av.=3.56 md=4 dev.=0.88 Definitely agree Definitely disagree my studies on the module 6 66.7% The module is well organised and runs smoothly n=9 av.=4.11 md=4 dev.=0.6 Definitely agree Definitely disagree 22.2% I had access to good learning resources for the n=9 av.=3.67 md=4 dev.=0.87 Definitely agree Definitely disagree module ĕ 33.3% 11.1% 55.6% n=9 av.=3.78 md=4 dev.=0.67 Overall I am satisfied with the quality of the Definitely agree Definitely disagree module ě

Mergers and Acquisitions (ECOM095) No. of responses = 44 (55%)



Survey Results Legend Absolute Frequencies of answers Median Relative Frequencies of answers n=No. of responses av.=Mean md=Median dev.=Std. Dev. ab.=Abstention 0% Question text Right pole Left pole Scale Histogram Quality index Mean value is below the quality guideline. Mean is within the range of Mean value is within the Description of quality symbol tolerance for the quality quality guideline. guideline. 1. Rate this module 1.1) The module is well taught n=41 av.=4.37 md=5 dev.=0.86 Definitely agree Definitely disagree 15 16 0 n=43 av.=4.02 md=4 dev.=0.94 The criteria used in marking on the module have Definitely agree Definitely disagree been made clear in advance 9 22.5% I have been given adequate feedback during the n=40 av.=3.98 md=4 dev.=0.95 Definitely agree Definitely disagree module 16 I have received sufficient advice and support with n=43 av.=4.14 md=4 Definitely agree Definitely disagree my studies on the module dev = 0.9127.9% The module is well organised and runs smoothly n=43 av.=4.26 md=5 dev.=0.9 Definitely agree Definitely disagree 16 13 12 30.2% 27.9% I had access to good learning resources for the Definitely disagree Definitely agree av.=4 md=4 dev.=0.93 module 20 37.5% n=40 av.=4.35 md=4.5 dev.=0.77 Overall I am satisfied with the quality of the Definitely agree Definitely disagree module

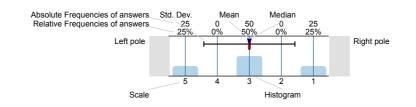
Microeconomics B (ECCL005/ECOM010) No. of responses = 6 (37.5%)



Survey Results

Legend

Question text



n=No. of responses av.=Mean md=Median dev.=Std. Dev. ab.=Abstention



Description of quality symbol

Mean value is below the quality guideline.

Mean is within the range of tolerance for the quality guideline.

Mean value is within the quality guideline.


1. Rate this module 1.1) The module is well taught

Definitely agree Definitely disagree 0 0 0

av.=4.33 md=4 dev.=0.52

The criteria used in marking on the module have been made clear in advance

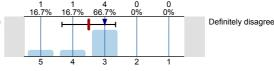
Definitely agree



n=6 av.=3.5 md=3.5 dev.=0.55

I have been given adequate feedback during the module

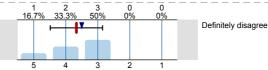
Definitely agree



n=6 av.=3.5 md=3 dev.=0.84

I have received sufficient advice and support with my studies on the module


Definitely agree



n=6 av.=3.67 md=3.5 dev.=0.82

The module is well organised and runs smoothly

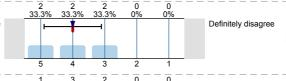
Definitely agree



n=6 av.=4 md=4 dev.=0.89

I had access to good learning resources for the module

Definitely agree



n=6 av.=4 md=4 dev.=0.89

Overall I am satisfied with the quality of the module

16.7% Definitely agree Definitely disagree

n=6 av.=3.83 md=4 dev.=0.75 ě

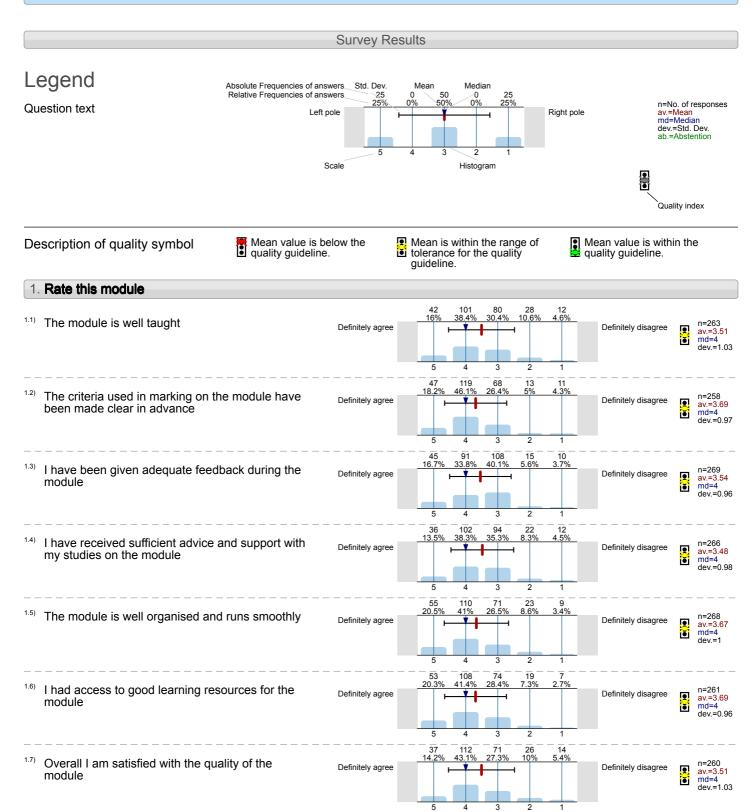
Principles of Accounting (ECCL019/ECOM058) No. of responses = 106 (59.22%)



Survey Results Legend Absolute Frequencies of answers Median Relative Frequencies of answers n=No. of responses av.=Mean md=Median dev.=Std. Dev. ab.=Abstention 0% Question text Right pole Left pole Scale Histogram Quality index Mean value is below the quality guideline. Mean is within the range of Mean value is within the Description of quality symbol tolerance for the quality quality guideline. guideline. 1. Rate this module 1.1) The module is well taught Definitely agree Definitely disagree av.=4.6 md=5 dev.=0.7 57 30 13 0 n=102 av.=4.39 md=5 dev.=0.79 The criteria used in marking on the module have Definitely agree Definitely disagree been made clear in advance I have been given adequate feedback during the n=104 av.=4.41 md=5 dev.=0.83 Definitely agree Definitely disagree module 30.1% n=103 av.=4.46 md=5 I have received sufficient advice and support with Definitely agree Definitely disagree my studies on the module dev = 0.7810 63.1% 23.3% n=103 av.=4.45 md=5 dev.=0.86 The module is well organised and runs smoothly Definitely agree Definitely disagree 60 I had access to good learning resources for the n=103 Definitely disagree Definitely agree av.=4.38 md=5 dev.=0.9 module 64 n=100 av.=4.51 md=5 dev.=0.77 Overall I am satisfied with the quality of the Definitely agree Definitely disagree Ţ module

Risk Management for Banking (ECCL018/ECOM055) No. of responses = 285 (63.76%)





Topics in Applied Finance (ECOM071) No. of responses = 8 (42.11%)



Survey Results Legend Absolute Frequencies of answers Median Relative Frequencies of answers n=No. of responses av.=Mean md=Median dev.=Std. Dev. ab.=Abstention Question text Right pole Left pole Scale Histogram Quality index Mean value is below the quality guideline. Mean is within the range of Mean value is within the Description of quality symbol tolerance for the quality quality guideline. guideline. 1. Rate this module 1.1) The module is well taught Definitely agree Definitely disagree av.=4.13 md=4 dev.=0.64 n=8 av.=4 md=4 dev.=1.07 The criteria used in marking on the module have Definitely agree Definitely disagree been made clear in advance I have been given adequate feedback during the n=8 av.=3.5 md=3 dev.=1.07 Definitely agree Definitely disagree module 0 n=8 av.=4.13 md=4 I have received sufficient advice and support with Definitely agree Definitely disagree my studies on the module dev = 0.83n=8 av.=4.25 md=4.5 dev.=0.89 The module is well organised and runs smoothly Definitely agree Definitely disagree 0 37.5% I had access to good learning resources for the n=8 Definitely disagree Definitely agree av.=4.38 md=4.5 dev.=0.74 module n=8 av.=4.25 md=4.5 dev.=0.89 Overall I am satisfied with the quality of the Definitely agree Definitely disagree module

Topics in Financial Econometrics (ECOM073) No. of responses = 8 (53.33%)



Survey Results Legend Absolute Frequencies of answers Median Relative Frequencies of answers n=No. of responses av.=Mean md=Median dev.=Std. Dev. ab.=Abstention 0% Question text Right pole Left pole Scale Histogram Quality index Mean value is below the quality guideline. Mean is within the range of Mean value is within the Description of quality symbol tolerance for the quality quality guideline. guideline. 1. Rate this module 1.1) The module is well taught n=8 Definitely agree Definitely disagree av.=4.88 md=5 dev.=0.35 5 0 0 0 62.5% n=8 av.=4.38 md=4 dev.=0.52 The criteria used in marking on the module have Definitely agree Definitely disagree been made clear in advance 0 I have been given adequate feedback during the n=8 av.=4.25 md=4.5 dev.=0.89 Definitely agree Definitely disagree module 0 I have received sufficient advice and support with n=8 av.=4.5 md=5 dev.=0.76 Definitely agree Definitely disagree my studies on the module n=8 av.=4.75 md=5 dev.=0.46 The module is well organised and runs smoothly Definitely agree Definitely disagree 0 0 37.5% I had access to good learning resources for the n=8 Definitely disagree Definitely agree av.=4.38 md=4.5 dev.=0.74 module n=8 av.=4.75 md=5 dev.=0.46 Overall I am satisfied with the quality of the Definitely agree Definitely disagree module

Valuation and Private Equity (ECOM077) No. of responses = 68 (45.95%)



Survey Results Legend Absolute Frequencies of answers Median Relative Frequencies of answers n=No. of responses av.=Mean md=Median dev.=Std. Dev. ab.=Abstention 0% Question text Right pole Left pole Scale Histogram Quality index Mean value is below the quality guideline. Mean is within the range of Mean value is within the Description of quality symbol tolerance for the quality quality guideline. guideline. 1. Rate this module 1.1) The module is well taught Definitely agree Definitely disagree av.=4.48 md=5 dev.=0.85 33 22 8 0 n=64 av.=4.34 md=5 dev.=0.82 The criteria used in marking on the module have Definitely agree Definitely disagree been made clear in advance 50.8% I have been given adequate feedback during the n=63 av.=4.24 md=5 dev.=0.96 Definitely agree Definitely disagree module 59.1% n=66 av.=4.41 md=5 I have received sufficient advice and support with Definitely agree Definitely disagree my studies on the module dev = 0.9160.9% 28.1% n=64 av.=4.42 md=5 dev.=0.91 The module is well organised and runs smoothly Definitely agree Definitely disagree 36 18 I had access to good learning resources for the n=62 Definitely disagree Definitely agree av.=4.37 md=5 dev.=0.94 module 36 27.9% n=61 av.=4.39 md=5 dev.=0.92 Overall I am satisfied with the quality of the Definitely agree Definitely disagree module