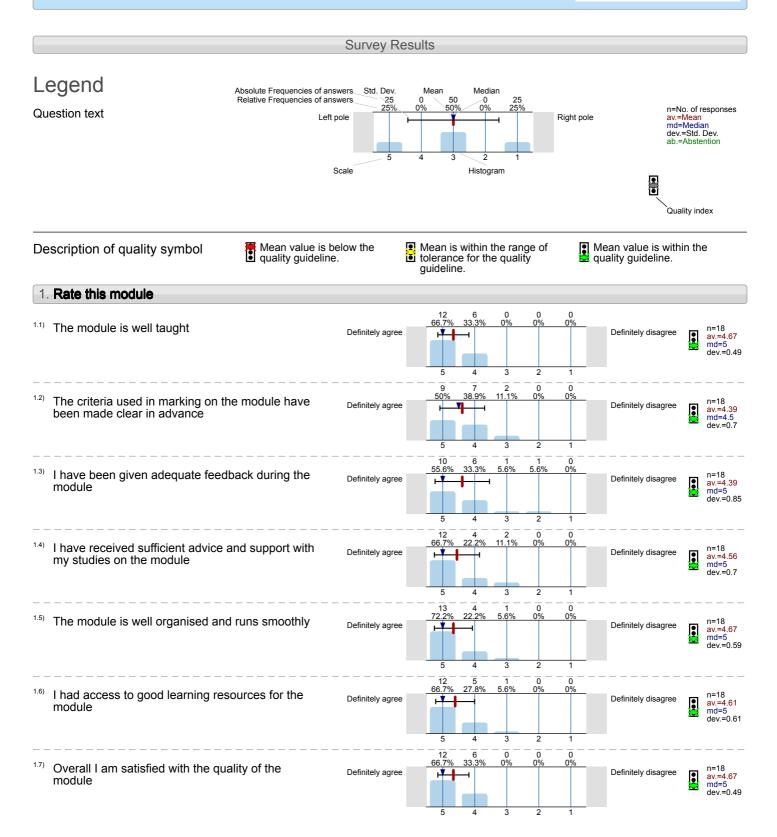


		Survey Re	esults						
Legend Question text	Absolute Frequencies of an Relative Frequencies of an Left	swers Std. Dev. swers 25 25% pole 5 Scale	Mean 0 50 0% 509 4 3		25 25% H	Right pole		=No. of /=Mear d=Medi av.=Std o.=Abste uality in	an Dev. ention
Description of quality symbol	Mean value is t quality guideling	pelow the e.	Mean is toleranc guidelin	e for the	ne range of quality	f 🚺 M	lean value is wi uality guideline.	thin th	e
1. Rate this module									
^{1.1)} The module is well taught		Definitely agree	16 64%	6 24%	3 0 12% 0% 3 2	0 0%	Definitely disagre	e 💽	n=25 av.=4.52 md=5 dev.=0.71
²⁾ The criteria used in marking on t been made clear in advance	he module have	Definitely agree	13 54.2%	7 29.2%	4 0 16.7% 0% 3 2	0 1	Definitely disagre	e 💽	n=24 av.=4.38 md=5 dev.=0.73
^{.3)} I have been given adequate feed module	dback during the	— — — — — — — — — — Definitely agree	43.5%	7 30.4%	3 3 13% 13% 13% 3 2		Definitely disagre	e 💽	n=23 av.=4.04 md=4 dev.=1.0
⁴⁾ I have received sufficient advice my studies on the module	and support with	Definitely agree	12 48%		6 2 24% 8% 		Definitely disagre	e 💽	n=25 av.=4.08 md=4 dev.=1.04
^{.5)} The module is well organised an	d runs smoothly	Definitely agree	11 44%	- 7 28%	5 2 20% 8% T		Definitely disagre	e 💽	n=25 av.=4.08 md=4 dev.=1
^{.6)} I had access to good learning res module	sources for the	Definitely agree	13 52%		2 1 8% 4% 3 2		Definitely disagre	e 💽	n=25 av.=4.36 md=5 dev.=0.8
^{.7)} Overall I am satisfied with the qu module	ality of the	Definitely agree		7	4 2 16% 8%	1 4%	Definitely disagre	e 🚺	n=25 av.=4 md=4 dev.=1.15





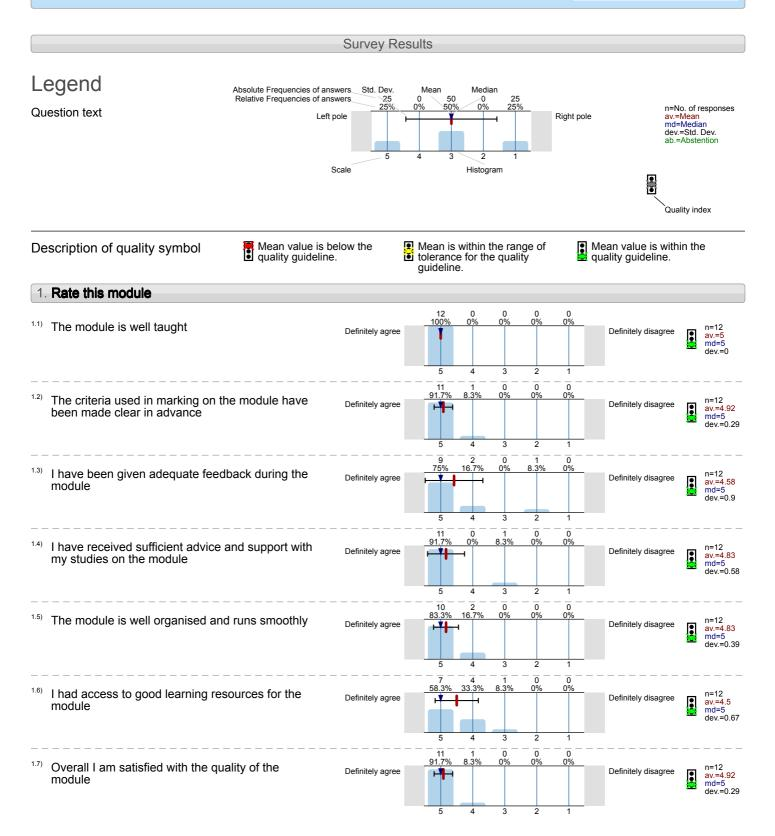
Feminism(s) (ESH393) () No. of responses = 41 (%)



		Survey Re	sults						
Legend Question text			Mean 0 50 50% 4 3	Median 0 2 0% 25 2 Histogram	%	Right pole		=No. of v.=Mear id=Medi ev.=Std. b.=Absto guality in	an Dev. ention
Description of quality symbol	Mean value is b quality guideline	elow the e.	 Mean is v tolerance guideline 	for the qua		P N	lean value is w uality guideline	ithin th	e
1. Rate this module									
^{1.1)} The module is well taught		Definitely agree	36 87.8%	5 0 12.2% 0%	00%	00%	Definitely disagre	e J	n=41 av.=4.88 md=5 dev.=0.33
²⁾ The criteria used in marking on been made clear in advance	the module have	Definitely agree	24 58.5%	4 3	24.9%		Definitely disagre	e 💽	n=41 av.=4.39 md=5 dev.=0.86
^{.3)} I have been given adequate fee module	dback during the	Definitely agree	24 58.5%		24.9%	0 0% 1	Definitely disagre	e I	n=41 av.=4.41 md=5 dev.=0.8
⁴⁾ I have received sufficient advice my studies on the module	and support with	Definitely agree	26 65%		2.5%	0 0% 1	Definitely disagre	e 💽	n=40 av.=4.6 md=5 dev.=0.6
^{.5)} The module is well organised ar	nd runs smoothly	Definitely agree	31 75.6%	9 1 22% 2.4% 	2	 	Definitely disagre	e 💽	n=41 av.=4.73 md=5 dev.=0.5
^{.6)} I had access to good learning re module	esources for the	Definitely agree		6 1 14.6% 2.4% 1 4 3	2		Definitely disagre	e	n=41 av.=4.8 md=5 dev.=0.4
^{1.7)} Overall I am satisfied with the qu module	uality of the	Definitely agree	34 82.9%	7 0 17.1% 0%	0%	0%	Definitely disagre	e	n=41 av.=4.83 md=5 dev.=0.3

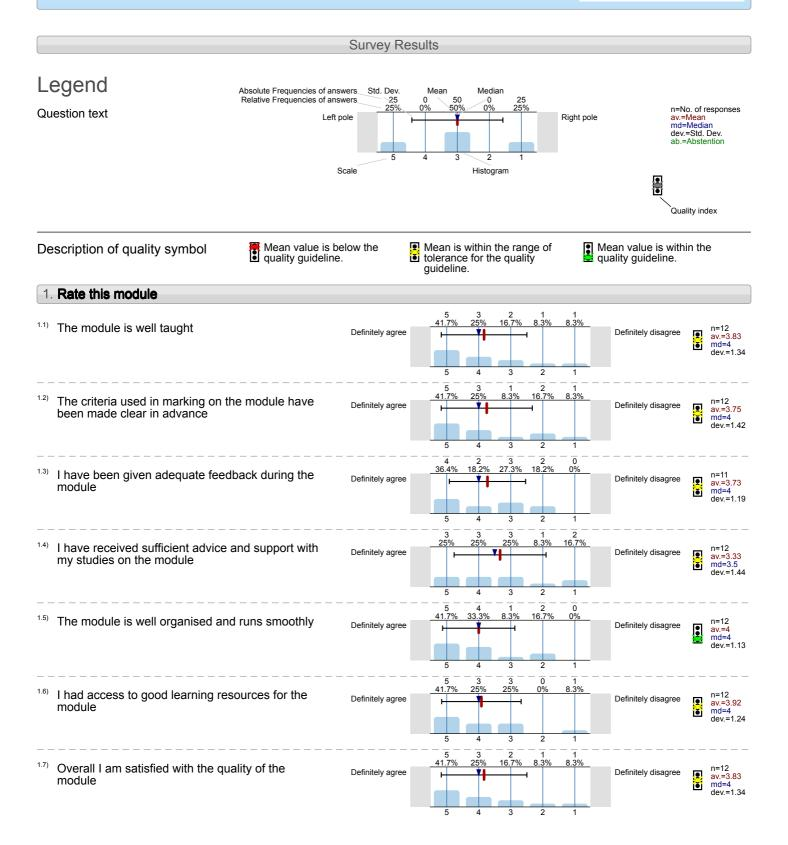
Gender and Imagination in Victorian Poetry (ESH385) No. of responses = 12 (80%)





In an ideal world: Utopias from Plato to the present (ESH6017) No. of responses = 12 (80%)



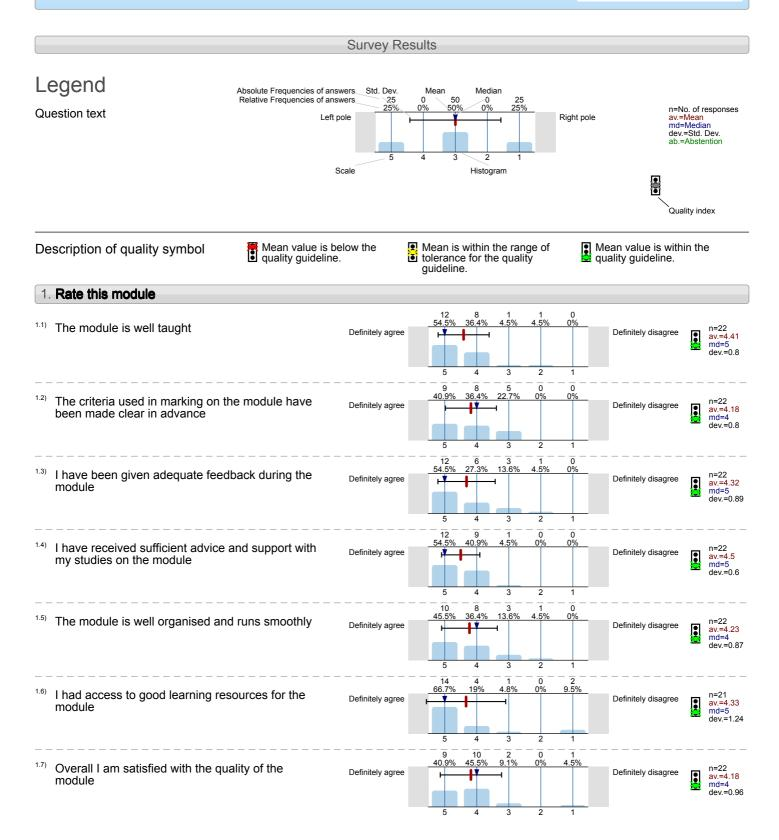


English and Drama Medieval Troy (ESH318) No. of responses = 7 (87.5%)



		Survey Re	esults							
Legend Question text	Absolute Frequencies of ar Relative Frequencies of ar Lef		Mean 0 50 0% 50 4 3	Media 0 0 0 0 2 Histog	25 25% 		Right pole		=No. of v.=Mea d=Med ev.=Std b.=Abst	an Dev. ention
Description of quality symbol	Mean value is l quality guidelin	below the e.	Mean is toleranc guidelin	e for th	he ran e quali	ge of ly		lean value is w quality guideline	ithin th	ie
1. Rate this module										
^{.1)} The module is well taught		Definitely agree	7 100% 5	0 0% 4	0 0%	00%	0 0%	Definitely disagree		n=7 av.=5 md=5 dev.=0
²⁾ The criteria used in marking on the been made clear in advance	he module have	Definitely agree	71.4%	28.6%	 0% 	2	 1	Definitely disagre	e	n=7 av.=4.71 md=5 dev.=0.4
³⁾ I have been given adequate feed module	back during the	Definitely agree		 1 14.3%	 	2	0 	Definitely disagree	e 💽	n=7 av.=4.80 md=5 dev.=0.3
⁴⁾ I have received sufficient advice my studies on the module	and support with	Definitely agree	85.7%	 1 14.3%	 0% 	2	- <u>0</u> 0%	Definitely disagre	e 💽	n=7 av.=4.86 md=5 dev.=0.3
⁵⁾ The module is well organised and	d runs smoothly	Definitely agree	7 100%		 0% 0% 0% 0% 0% 0% 	2 - 0 - 0 - 0 - 0 - 0 - 0 - 0 - 0 - 0 -		Definitely disagre	e 💽	n=7 av.=5 md=5 dev.=0
⁶⁾ I had access to good learning res module	sources for the	Definitely agree	7 100%	 0% 	3	2 - 0 - 0 - 0 - 0 - 0 - 0 - 0 - 0 - 0 -		Definitely disagre	e	n=7 av.=5 md=5 dev.=0
Overall I am satisfied with the qu module	ality of the	Definitely agree	7 100%			0		Definitely disagre	e 💽	n=7 av.=5 md=5 dev.=0





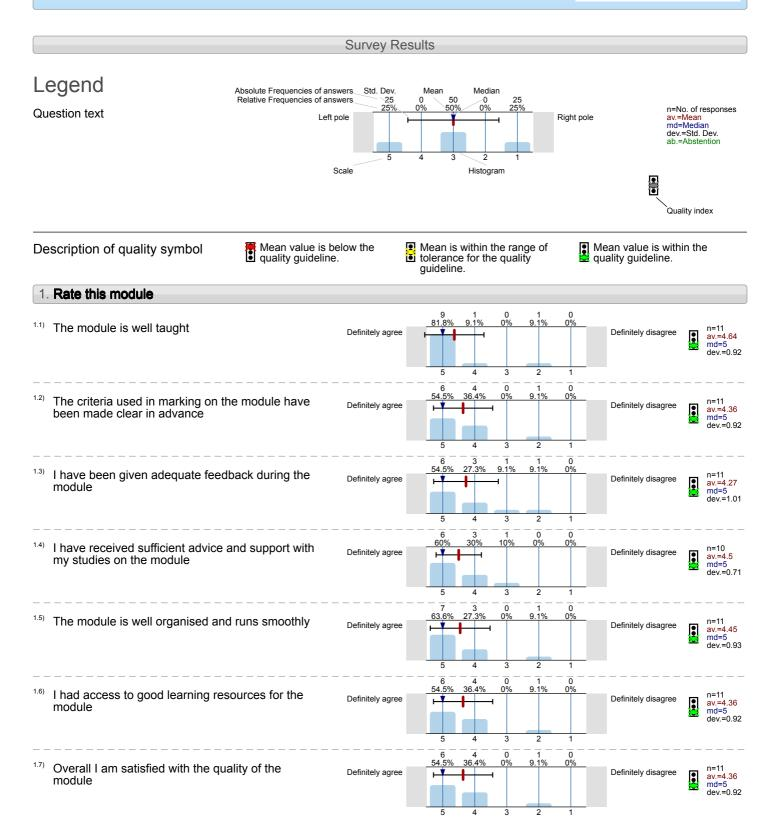
Milton: Revolutions in Writing (ESH390) No. of responses = 9 (81.82%)



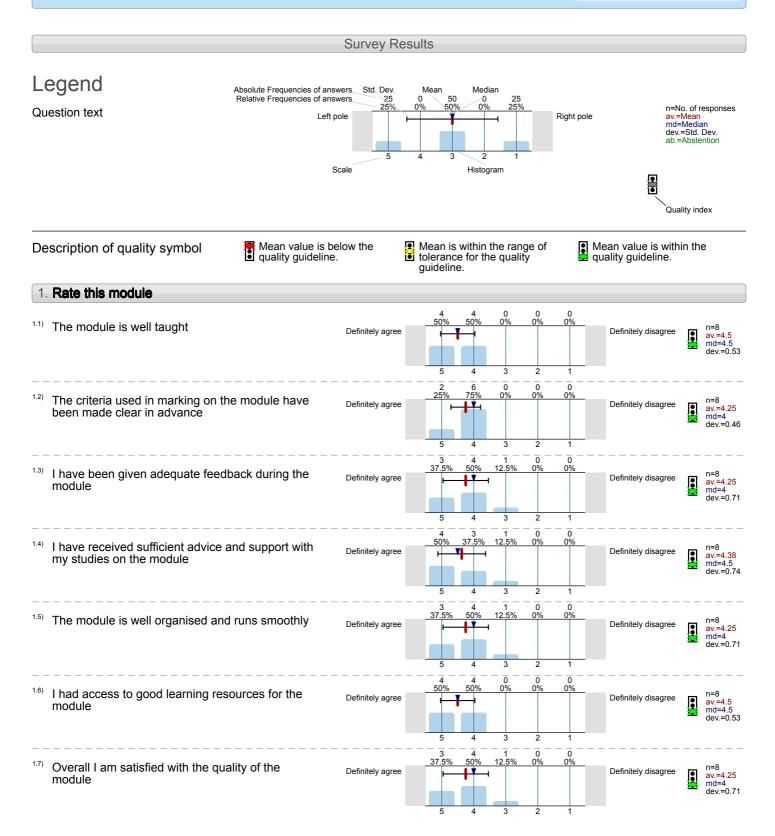
		Survey Re	esults					
Legend Question text	Absolute Frequencies of a Relative Frequencies of a Lef		0 50 0% 50% 4 3	Median 0 25 0% 25% 25% 2 1 istogram	Right pole	av = md= dev ab =	lo. of r Mean =Media =Std. =Abste	Dev. ntion
Description of quality symbol	Mean value is quality guidelir	below the ne.	 Mean is wit tolerance for guideline. 	hin the range or the quality	e of 🚺 🚺	Mean value is with quality guideline.	in th	e
1. Rate this module								
^{.1)} The module is well taught		Definitely agree	88.9% 11.	1 0 1% 0%	0 0 0% 0% 2 1	Definitely disagree		n=9 av.=4.89 md=5 dev.=0.3
²⁾ The criteria used in marking on t been made clear in advance	he module have	Definitely agree		4 0% 4% 0%	<u>0</u>	Definitely disagree		n=9 av.=4.56 md=5 dev.=0.8
³⁾ I have been given adequate feed module	dback during the	Definitely agree		2	<u>0</u> 0% 0% 0% 0% 0% 0% 0% 0% 0% 0% 0% 0% 0%	Definitely disagree		n=9 av.=4.56 md=5 dev.=0.7
⁴⁾ I have received sufficient advice my studies on the module	and support with	Definitely agree		3	0 0 0 0 0 0 0 0 0 0 0 0 0 0 0 0 0 0 0	Definitely disagree		n=9 av.=4.67 md=5 dev.=0.5
⁵⁾ The module is well organised an	d runs smoothly	Definitely agree	88.9% 11.	1 0% 1% 0%	<u>0</u> 0% 0% 0% 0% 0% 0% 0% 0% 0% 0% 0% 0% 0%	Definitely disagree		n=9 av.=4.89 md=5 dev.=0.3
⁶⁾ I had access to good learning re- module	sources for the	Definitely agree		2 1	<u>0</u> 0% 0% 22 1	Definitely disagree		n=9 av.=4.56 md=5 dev.=0.7
⁷⁾ Overall I am satisfied with the qu module	uality of the	Definitely agree	77.8% 22.	2 0 0%		Definitely disagree		n=9 av.=4.78 md=5 dev.=0.4

English and Drama Modern Realisms (ESH6006/01) No. of responses = 11 (122.22%)

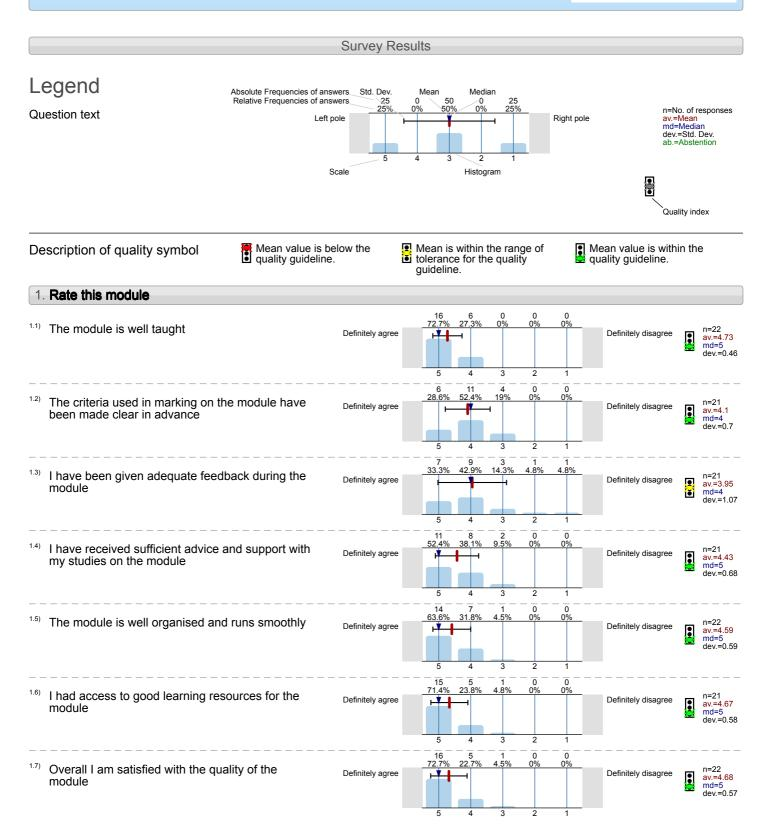








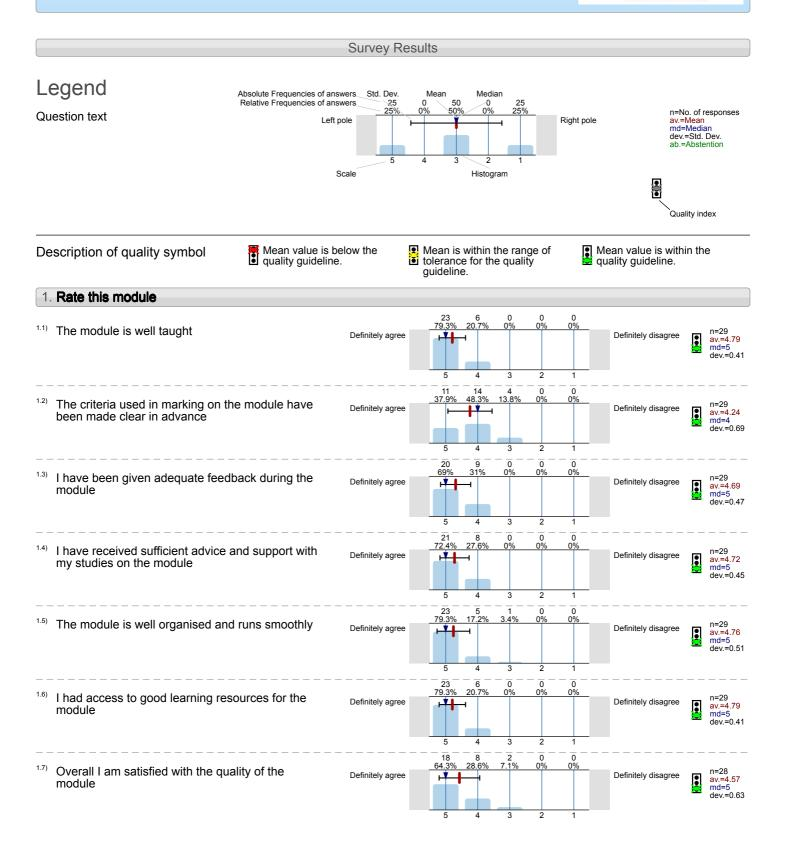






		Survey Re	esults					
Legend Question text	Absolute Frequencies of an Relative Frequencies of an Left		Mean 0 50 50% 4 3	Median 0 25 0% 25% 2 1 Histogram	Right pole	av: mdd dev ab.	No. of r =Mean =Media x=Std. =Abste	an Dev. Intion
Description of quality symbol	Mean value is t quality guidelin	pelow the e.	Mean is tolerance guideline	within the range of the gradient of the gradie	of 💽 N	lean value is with uality guideline.	nin th	e
1. Rate this module								
^{1.1)} The module is well taught		Definitely agree		11 3 1 42.3% 11.5% 3.8	% 0%	Definitely disagree		n=26 av.=4.23 md=4 dev.=0.82
 ^{1.2)} The criteria used in marking on been made clear in advance 	the module have	Definitely agree	29.2% 5	6 4 5 25% 16.7% 20.8 4 3 2	3% 8.3%	Definitely disagree	•	n=24 av.=3.46 md=4 dev.=1.35
^{1.3)} I have been given adequate fee module	dback during the	Definitely agree	30.8% 5	6 5 6 23.1% 19.2% 23.1 4 3 2	1% 3.8%	Definitely disagree	•	n=26 av.=3.54 md=4 dev.=1.27
^{1.4)} I have received sufficient advice my studies on the module	e and support with		42.3%	6 7 2 23.1% 26.9% 7.7 4 3 2	% 0%	Definitely disagree	•	n=26 av.=4 md=4 dev.=1.02
^{1.5)} The module is well organised an	nd runs smoothly		23.1%		5% 3.8%	Definitely disagree	•	n=26 av.=3.65 md=4 dev.=1.09
^{1.6)} I had access to good learning re module	esources for the	Definitely agree	<u>10</u>	11 4 1 42.3% 15.4% 3.8 4 3 2	0 %0%	Definitely disagree	•	n=26 av.=4.15 md=4 dev.=0.83
^{1.7)} Overall I am satisfied with the q module	uality of the	Definitely agree	7 26.9%	9 6 4 34.6% 23.1% 15.4 4 3 2	4% 0%	Definitely disagree	0	n=26 av.=3.73 md=4 dev.=1.04

Queen Mary



English and Drama Researching Modern Warfare (ESH6019) No. of responses = 12 (100%)

Queen Mary

Legend Absolute Frequencies of answers Median Std. Dev Mean Relative Frequencies of answers 25 50 0 25 n=No. of responses av.=Mean md=Median dev.=Std. Dev. ab.=Abstention 0% 0% Question text Right pole Left pole Scale Histogram Quality index Mean value is below the quality guideline. Mean is within the range of Mean value is within the Description of quality symbol tolerance for the quality Ĩ quality guideline. guideline. 1. Rate this module 0 0 0 0% ^{1.1)} The module is well taught n=12 Definitely agree Definitely disagree av.=4.58 md=5 dev.=0.51 đ • 2 2 5 1 3 0 91% 27 3% 18 45.5% 0% 1.2) 2% n=11 av.=3.55 md=4 dev.=1.13 The criteria used in marking on the module have Definitely agree Definitely disagree been made clear in advance Õ 3 0 6 0 8 50% 0% 0% 1.3) I have been given adequate feedback during the n=12 av.=4.25 md=4 dev.=0.87 Definitely agree Definitely disagree : module 2 5 3 3 1 0 58 3% 8.3% 8. 3% 09 1.4) I have received sufficient advice and support with n=12 av.=4.33 md=5 Definitely agree Definitely disagree H : my studies on the module dev =0.98 5 3 0 41 8.3% 8.3% 1.5) 41.7% .7% 0% n=12 av.=4.08 md=4 dev.=1.16 The module is well organised and runs smoothly Definitely agree Definitely disagree : н 3 5 5 3 3 0 41.7% 8.3% 25% 0% 1.6) I had access to good learning resources for the n=12 av.=3.92 md=4 dev.=1.24 Definitely agree Definitely disagree ۲ module ē 5 3 5 3 41.7% 8.3% 16.7% 8.3% 1.7) n=12 av.=3.75 md=4 dev.=1.42 Overall I am satisfied with the quality of the Definitely agree Definitely disagree ۲ н module Õ

Survey Results

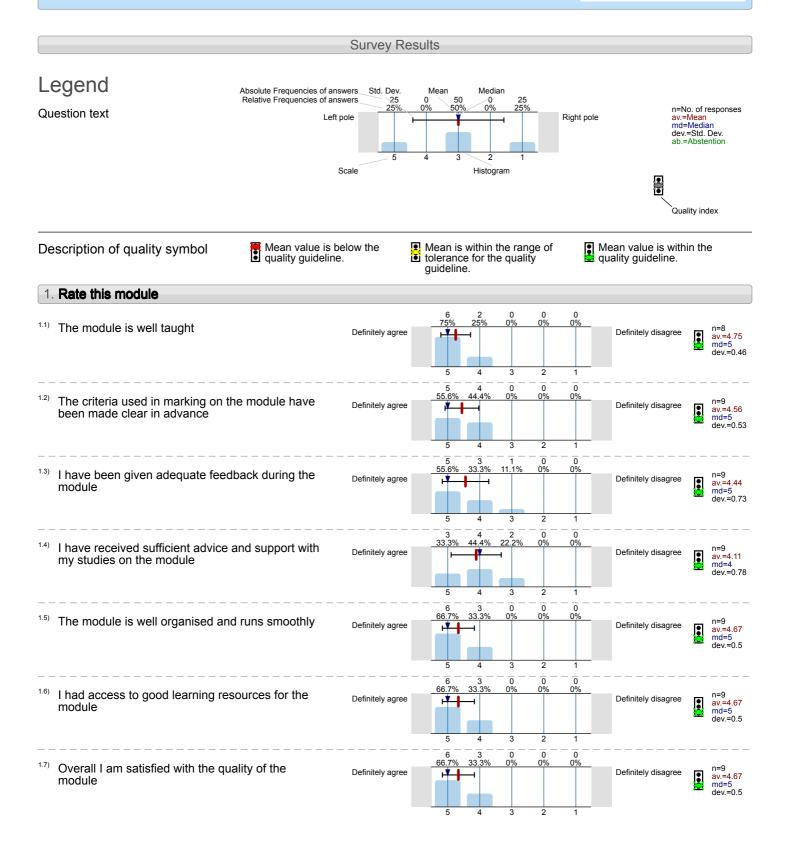
Romantic Travellers in Europe (ESH396) No. of responses = 9 (90%)



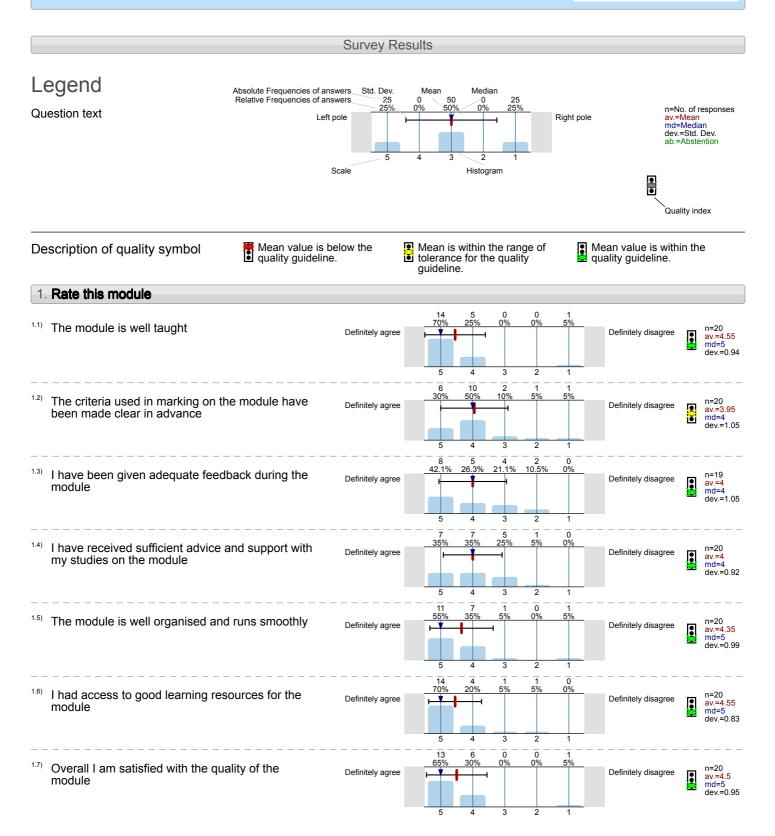
		Survey R	esults						
Legend Question text	Absolute Frequencies of ans Relative Frequencies of ans Left p	wers 25 25%	Mean 0 50 50% 4 3	Median 0% 1 2 Histogram	25 25% 1	Right pole		=No. of v.=Mear id=Medi ev.=Std b.=Absti uality in	an Dev. ention
Description of quality symbol	Mean value is but is put is pu	elow the	Mean is tolerance guideline	e for the q	range of uality		Aean value is wi quality guideline	thin th	e
1. Rate this module									
^{1.1)} The module is well taught		Definitely agree		<u>33.3% 0</u>	0 0 % 0% 3 2	0 0%	Definitely disagre	e 💽	n=9 av.=4.67 md=5 dev.=0.5
^{1.2)} The criteria used in marking on been made clear in advance	the module have	Definitely agree	55.6%	33.3% 11.	1 0 1% 0% 3 2	0%	Definitely disagre	e 💽	n=9 av.=4.44 md=5 dev.=0.73
^{1.3)} I have been given adequate fee module	dback during the	Definitely agree	44.4%	33.3% 11.	1 1 1% 11.1%	0 0%	Definitely disagre	e 💽	n=9 av.=4.11 md=4 dev.=1.05
^{1.4)} I have received sufficient advice my studies on the module	e and support with	Definitely agree	66.7%		1 0 1% 0%	0 0% 1	Definitely disagre	e 💽	n=9 av.=4.56 md=5 dev.=0.73
^{1.5)} The module is well organised an	nd runs smoothly	Definitely agree	6 66.7%			0%	Definitely disagre	e 🚺	n=9 av.=4.67 md=5 dev.=0.5
^{1.6)} I had access to good learning remodule	esources for the	Definitely agree	6 66.7%	22.2% 11.	<u> </u>		Definitely disagre	e 💽	n=9 av.=4.56 md=5 dev.=0.73
^{1.7)} Overall I am satisfied with the q module	uality of the	Definitely agree			0 — 0 — 0 % 0% 3 2	0 0% 1	Definitely disagre	e 💽	n=9 av.=4.56 md=5 dev.=0.53

Seducing Narratives: Inventing the English Novel (ESH6013) No. of responses = 9 (90%)










Solitude in Life and Letters in Enlightenment Britain (ESH6008) No. of responses = 8 (61.54%)





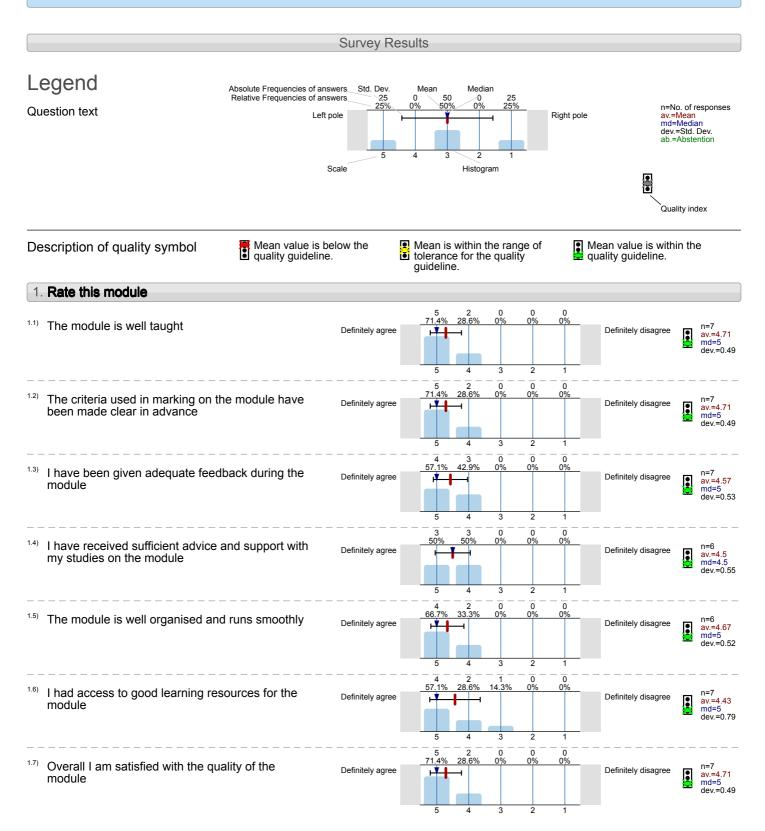
English and Drama The Art of Letters (ESH6021) No. of responses = 8 (100%)




		Survey Re	sults						
Legend Question text	Absolute Frequencies of an Relative Frequencies of ar Lef		Mean 0 50 0% 50% 4 3	Median 0 0% 2 Histogra	25 25%	Right pole		■No. of f ,=Mean d=Medi w.=Std. o.=Abste uality in	an Dev. ention
Description of quality symbol	Mean value is quality guidelin	below the e.	 Mean is tolerance guideline 	e for the	e range of quality	P N	lean value is wi uality guideline.	thin th	e
1. Rate this module									
^{.1)} The module is well taught		Definitely agree	87.5%	1 12.5% 4	0 0 0% 0% 3 2	0%	Definitely disagre	e I	n=8 av.=4.88 md=5 dev.=0.38
²⁾ The criteria used in marking on t been made clear in advance	the module have	Definitely agree	4 50%	1 12.5%	25% 12.5% 3 2	0% 0%	Definitely disagre	ê	n=8 av.=4 md=4.5 dev.=1.2
³⁾ I have been given adequate feed module	dback during the	Definitely agree	6 75%	25% 			Definitely disagre	•	n=8 av.=4.75 md=5 dev.=0.4
⁴⁾ I have received sufficient advice my studies on the module	and support with	Definitely agree	6 75%	2 25% H	0 0% 0% 0% 3 2		Definitely disagre	e	n=8 av.=4.75 md=5 dev.=0.4
⁵⁾ The module is well organised an	nd runs smoothly	Definitely agree	100% 5	 0% 4	0 0% 0% 0% 3 2		Definitely disagre		n=8 av.=5 md=5 dev.=0
⁶⁾ I had access to good learning re module	sources for the	Definitely agree	7 87.5%	1 12.5% 4	0 0 0% 0% 3 2	0 	Definitely disagre	•	n=8 av.=4.88 md=5 dev.=0.3
⁷⁾ Overall I am satisfied with the qu module	uality of the	Definitely agree	87.5%	1 12.5%	0 0 0% 0%	0,	Definitely disagre	•	n=8 av.=4.88 md=5 dev.=0.3

English and Drama The Bible as/and Literature (ESH345) No. of responses = 8 (53.33%)





Thomas Hardy and the Victorian Modern (ESH300) No. of responses = 8 (88.89%) Queen Mary

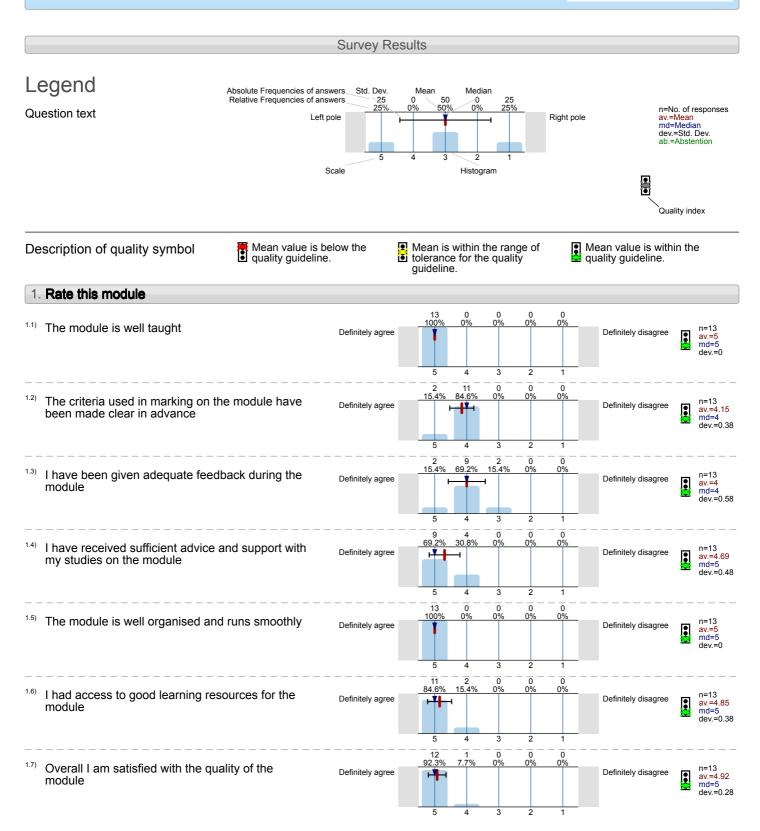






English and Drama Virginia Woolf (ESH330) No. of responses = 13 (86.67%)





Writing Modern London (ESH394) No. of responses = 11 (91.67%)



	Sur	vey Results						
Legend Question text	Absolute Frequencies of answers Relative Frequencies of answers Left pole Scale		Median 0% 0% 0% 2 Histogram	25 25% 1	Right pole	av me de	No. of 1 =Mean J=Medi v.=Std. .=Abste	an Dev.
Description of quality symbol	Mean value is below the quality guideline.	ne 🔋 Mean i I toleran guideli	s within the r ce for the qu ne.	ange of ality	I Mı	_	hin th	
1. Rate this module								
^{1.1)} The module is well taught	Defin	itely agree		2	0 0%	Definitely disagree		n=11 av.=5 md=5 dev.=0
^{1.2)} The criteria used in marking on been made clear in advance	the module have _{Defin}	witely agree		2	0	Definitely disagree		n=10 av.=4.8 md=5 dev.=0.42
^{1.3)} I have been given adequate fee module	edback during the _{Defin}				0%	Definitely disagree		n=11 av.=4.82 md=5 dev.=0.4
^{1.4)} I have received sufficient advice my studies on the module	e and support with _{Defin}	<u>10</u>	1 0 9.1% 0%		- <u>0</u> 0% 1	Definitely disagree		n=11 av.=4.91 md=5 dev.=0.3
^{1.5)} The module is well organised a	nd runs smoothly _{Defin}	iitely agree	$-\frac{1}{10\%}$ $-\frac{1}{00\%}$		0 	Definitely disagree		n=10 av.=4.9 md=5 dev.=0.32
^{1.6)} I had access to good learning remodule	esources for the Defin	itely agree	$ \begin{array}{c} $			Definitely disagree		n=10 av.=4.7 md=5 dev.=0.48
^{1.7)} Overall I am satisfied with the q module	uality of the Defin	nitely agree		2	0%	Definitely disagree		n=11 av.=4.73 md=5 dev.=0.47

English and Drama Writing the Troubles (ESH367) No. of responses = 11 (91.67%)



		Survey Re	esults						
Legend Question text	Absolute Frequencies of ans Relative Frequencies of ans Left p	wers 25 25%	Mean 0 500 50% 4 3	Median 0 25 0% 25% 25%		Right pole		No. of I =Mean J=Medi v.=Std. .=Abste	an Dev. ention
Description of quality symbol	Mean value is be quality guideline.	elow the	Mean is v tolerance guideline.	for the quali	ige of ty	P N	lean value is wit uality guideline.	hin th	e
1. Rate this module									
^{1.1)} The module is well taught		Definitely agree	81.8% 5	2 0 18.2% 0%	00%	00%	Definitely disagree		n=11 av.=4.82 md=5 dev.=0.4
^{.2)} The criteria used in marking on been made clear in advance	the module have	Definitely agree		4 3	2	 0% 1	Definitely disagree		n=11 av.=4.55 md=5 dev.=0.5
^{.3)} I have been given adequate fee module	dback during the	Definitely agree		4 <u>1</u> 36.4% <u>9.1%</u> 4 <u>3</u>	2		Definitely disagree		n=11 av.=4.45 md=5 dev.=0.6
⁴⁾ I have received sufficient advice my studies on the module	e and support with	Definitely agree		3 1 27.3% 9.1%	2		Definitely disagree		n=11 av.=4.55 md=5 dev.=0.6
^{.5)} The module is well organised ar	nd runs smoothly	Definitely agree	9 81.8%	<u>2</u> 0% <u>18.2%0%</u>	2		Definitely disagree		n=11 av.=4.82 md=5 dev.=0.4
^{.6)} I had access to good learning re module	esources for the	Definitely agree	7 63.6%	18.2% 18.2% 4 3	2		Definitely disagree		n=11 av.=4.45 md=5 dev.=0.8
^{.7)} Overall I am satisfied with the qui module	uality of the	Definitely agree		4 0 36.4% 0% ⊣	0%	 0%	Definitely disagree		n=11 av.=4.64 md=5 dev.=0.5