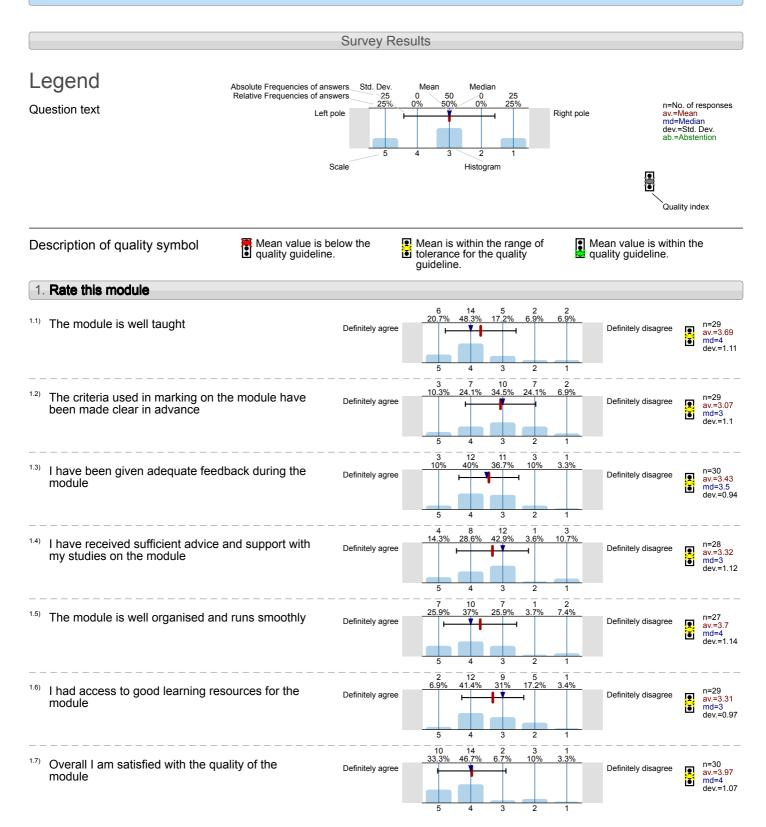
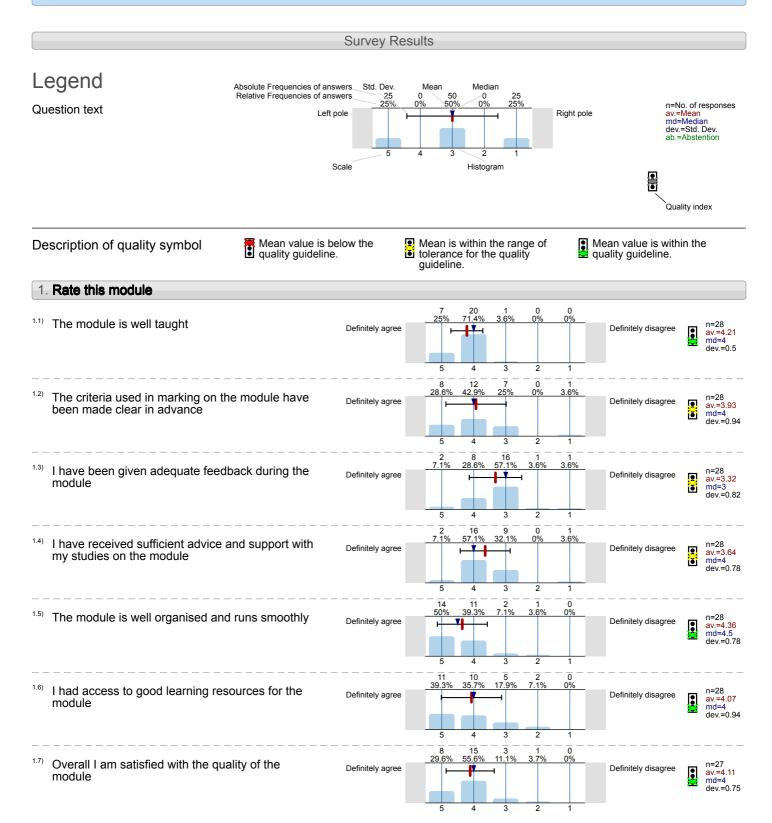
Fieldwork in Physical Geography and Environmental Science (GEG4204) No. of responses = 33 (94.29%)





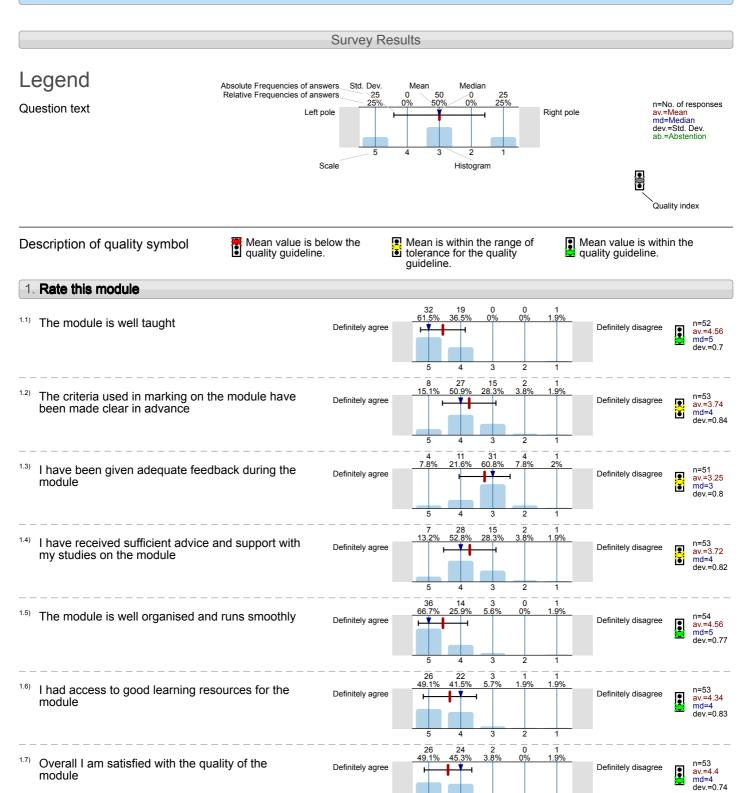
Geographies of Biomedicine and Global Health (GEG4401) No. of responses = 28 (58.33%)





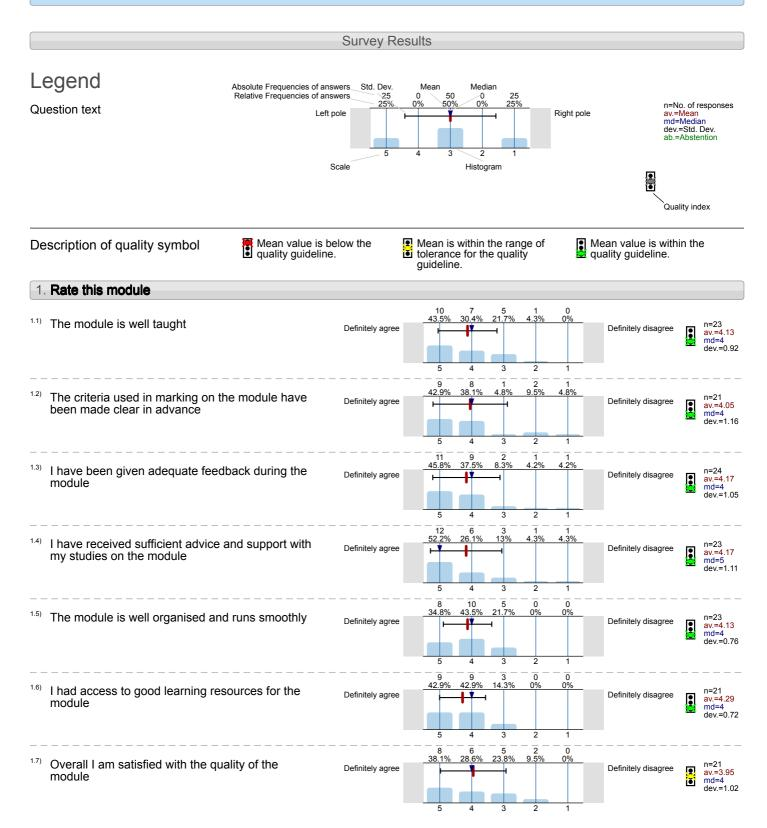
#### School of Geography Global Worlds (GEG4112) No. of responses = 54 (54.55%)





Ideas and Practice in Geography and Environmental Science (GEG4002) No. of responses = 24 (20.51%)





People and the Environment (GEG4005) No. of responses = 44 (40.74%)



#### Survey Results Legend Absolute Frequencies of answers Median Relative Frequencies of answers n=No. of responses av.=Mean md=Median dev.=Std. Dev. ab.=Abstention 0% Question text Right pole Left pole Scale Histogram Quality index Mean value is below the quality guideline. Mean is within the range of Mean value is within the Description of quality symbol tolerance for the quality quality guideline. guideline. 1. Rate this module 1.1) The module is well taught n=44 av.=3.8 md=4 dev.=0.93 Definitely agree Definitely disagree 18 16 41.9% n=43 av.=3.67 md=4 dev.=0.87 The criteria used in marking on the module have Definitely agree Definitely disagree been made clear in advance ě 27 61.4% I have been given adequate feedback during the n=44 av.=3.41 md=3 dev.=0.76 Definitely agree ¥ Definitely disagree module 3 I have received sufficient advice and support with n=44 av.=3.75 md=4 dev.=0.87 Definitely agree Definitely disagree my studies on the module 30.2% 48.8% 16.3% n=43 av.=4.02 md=4 dev.=0.89 The module is well organised and runs smoothly Definitely agree Definitely disagree 14 19 45.2% 16.7% n=42 av.=4.07 md=4 dev.=0.84 I had access to good learning resources for the Definitely agree Definitely disagree module \_\_ 12 18.2% n=44 av.=3.89 md=4 dev.=0.97 Overall I am satisfied with the quality of the Definitely agree Definitely disagree module ě

Reinventing Britain (GEG4106) No. of responses = 64 (74.42%)



#### Survey Results Legend Absolute Frequencies of answers Median Relative Frequencies of answers n=No. of responses av.=Mean md=Median dev.=Std. Dev. ab.=Abstention 0% Question text Right pole Left pole Scale Histogram Quality index Mean value is below the quality guideline. Mean is within the range of Mean value is within the Description of quality symbol tolerance for the quality quality guideline. guideline. 1. Rate this module 1.1) The module is well taught Definitely agree Definitely disagree av.=4.62 md=5 dev.=0.52 1 22 25 10 0 0 n=57 av.=4.26 md=4 dev.=0.74 The criteria used in marking on the module have Definitely agree Definitely disagree been made clear in advance 20 34.5% 0 0% I have been given adequate feedback during the n=58 av.=3.95 md=4 dev.=0.8 Definitely agree Definitely disagree module 25 0 46 n=54 av.=4.35 md=4 I have received sufficient advice and support with Definitely agree Definitely disagree my studies on the module dev = 0.65n=58 av.=4.53 md=5 dev.=0.65 The module is well organised and runs smoothly Definitely agree Definitely disagree 30 I had access to good learning resources for the n=55 Definitely agree Definitely disagree av.=4.44 md=5 dev.=0.74 module 34 21 37.5% 60.7% n=56 av.=4.59 md=5 dev.=0.53 Overall I am satisfied with the quality of the Definitely agree Definitely disagree module

Rseearch Methods for Geographers and Environmental Scientists (GEG4004) No. of responses = 68 (58.12%)



