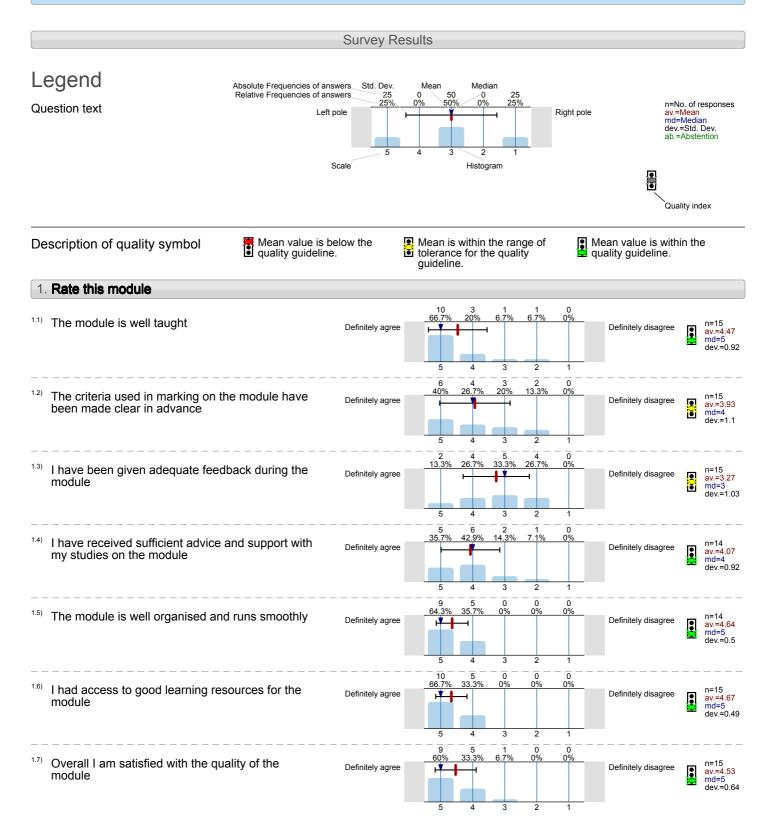
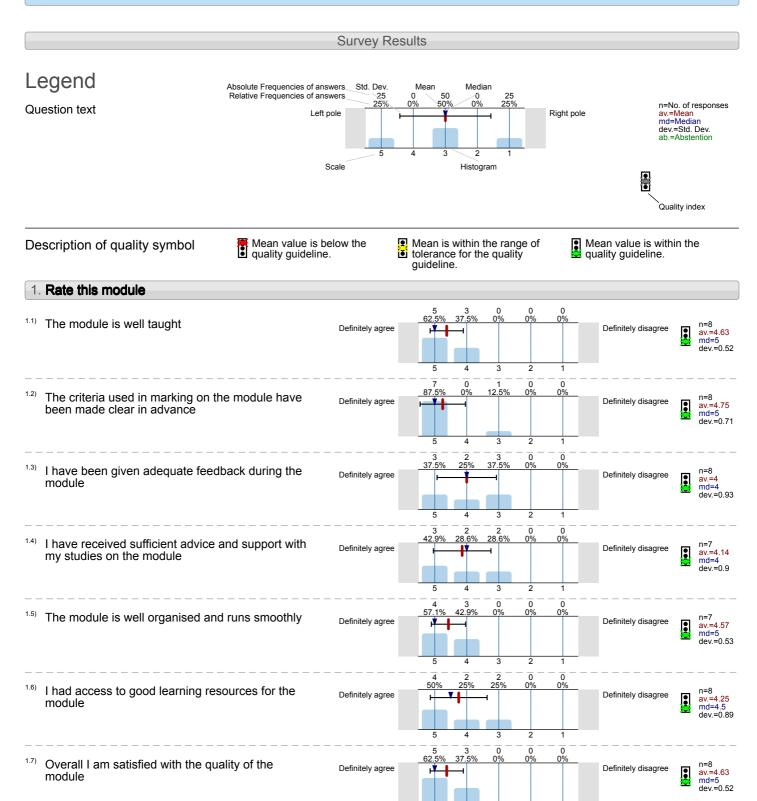
Alpine Environments: Physical Processes in the NZ Southern Alps (GEG6220) No. of responses = 15 (93.75%)





Cold Environments (GEG6202) No. of responses = 8 (72.73%)





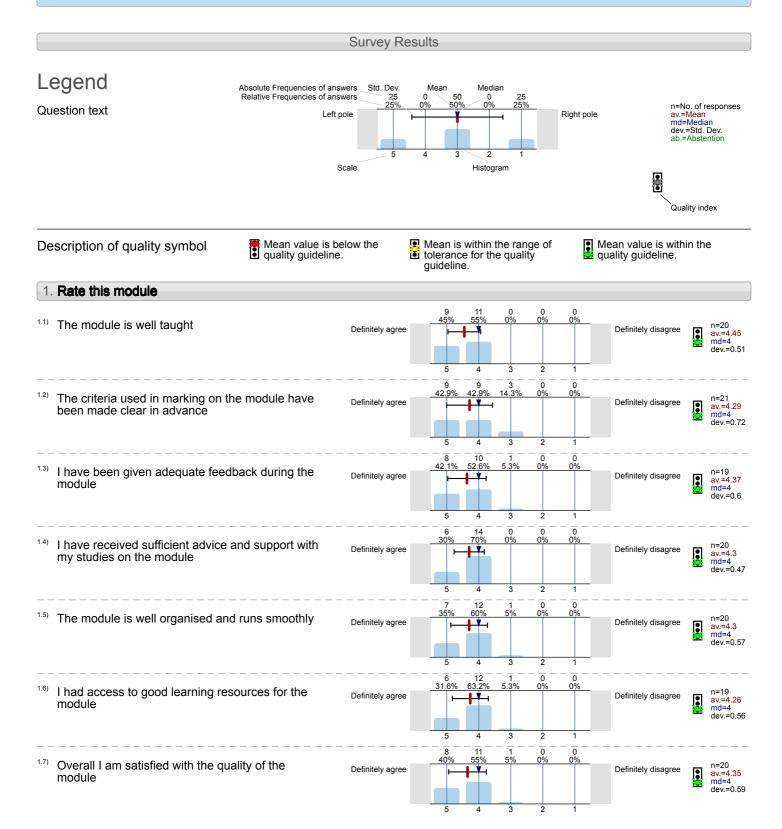
Contemporary India: Politics, society and the economy (GEG6129) No. of responses = 31 (70.45%)



#### Survey Results Legend Absolute Frequencies of answers Median Relative Frequencies of answers n=No. of responses av.=Mean md=Median dev.=Std. Dev. ab.=Abstention 0% Question text Right pole Left pole Scale Histogram Quality index Mean value is below the quality guideline. Mean is within the range of Mean value is within the Description of quality symbol tolerance for the quality quality guideline. guideline. 1. Rate this module 1.1) The module is well taught Definitely agree Definitely disagree av.=4.81 md=5 dev.=0.4 0 25 0 80.6% 16.1% n=31 av.=4.74 md=5 dev.=0.63 The criteria used in marking on the module have Definitely agree Definitely disagree been made clear in advance 80.6% I have been given adequate feedback during the n=31 av.=4.68 md=5 dev.=0.75 Definitely agree Definitely disagree module 5 0 80.6% 16.1% n=31 av.=4.74 md=5 I have received sufficient advice and support with Definitely agree Definitely disagree my studies on the module dev = 0.6326 5 16.1% 83.9% n=31 av.=4.84 md=5 dev.=0.37 The module is well organised and runs smoothly Definitely agree Definitely disagree 26 0 0 0 16.1% I had access to good learning resources for the n=31 Definitely agree Definitely disagree av.=4.84 md=5 dev.=0.37 module 27 87.1% 9.7% n=31 av.=4.84 md=5 dev.=0.45 Overall I am satisfied with the quality of the Definitely agree Definitely disagree module

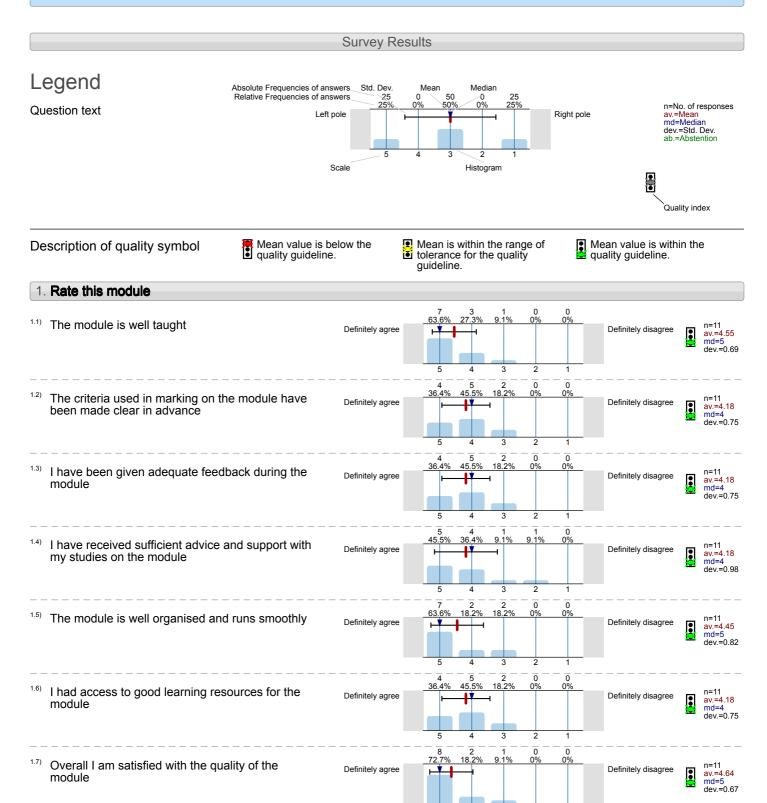
Environmental Management Applications (GEG6219) No. of responses = 22 (115.79%)





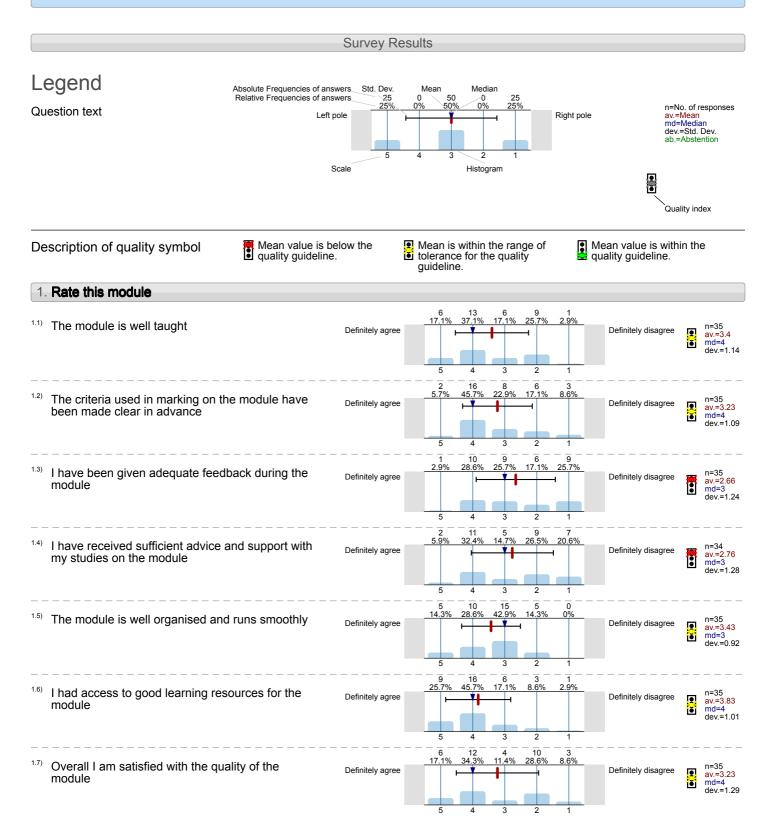
Geographies of Nature (GEG6128) No. of responses = 11 (64.71%)





Geopolitics post-9/11: War, Security, Economy (GEG6130) No. of responses = 35 (54.69%)





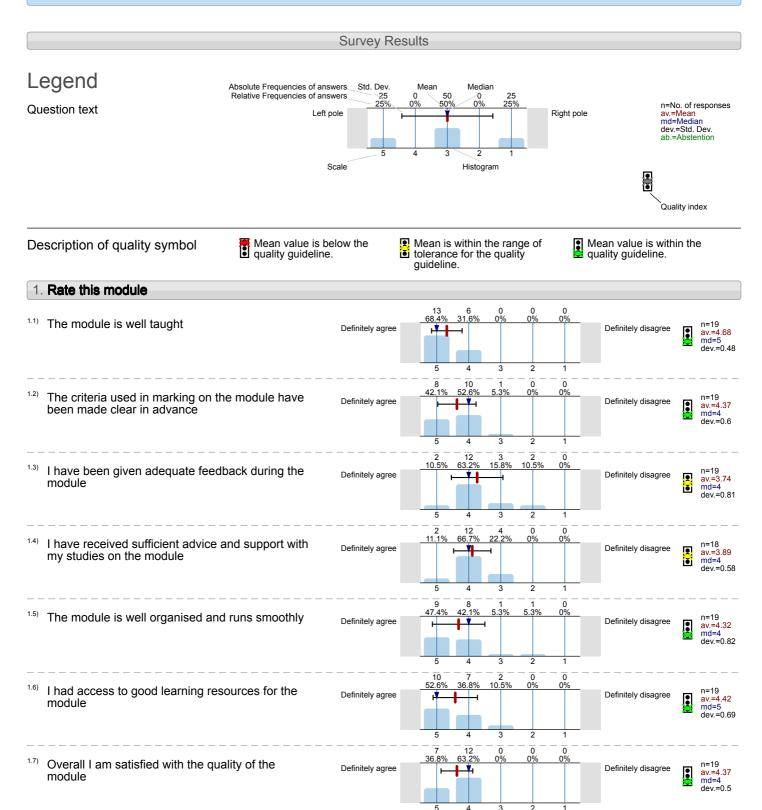
Globalisation and Regional Development (GEG6121) No. of responses = 31 (72.09%)



#### Survey Results Legend Absolute Frequencies of answers Median Relative Frequencies of answers n=No. of responses av.=Mean md=Median dev.=Std. Dev. ab.=Abstention 0% Question text Right pole Left pole Scale Histogram Quality index Mean value is below the quality guideline. Mean is within the range of Mean value is within the Description of quality symbol tolerance for the quality quality guideline. guideline. 1. Rate this module 1.1) The module is well taught Definitely disagree Definitely agree av.=4.77 md=5 dev.=0.43 \_\_ 15 12 0 0 n=30 av.=4.3 md=4 dev.=0.65 The criteria used in marking on the module have Definitely agree Definitely disagree been made clear in advance 0 0% 13 I have been given adequate feedback during the n=30 av.=4.37 md=4 dev.=0.67 Definitely agree Definitely disagree module 0 14 45.2% n=31 av.=4.42 md=4 I have received sufficient advice and support with Definitely agree Definitely disagree my studies on the module dev =0.62 22 71% n=31 av.=4.71 md=5 dev.=0.46 The module is well organised and runs smoothly Definitely agree Definitely disagree 1 12 38.7% I had access to good learning resources for the n=31 Definitely disagree Definitely agree av.=4.39 md=5 dev.=0.76 module \_\_ 18 58.1% 35.5% n=31 av.=4.52 md=5 dev.=0.63 Overall I am satisfied with the quality of the Ī Definitely agree Definitely disagree module

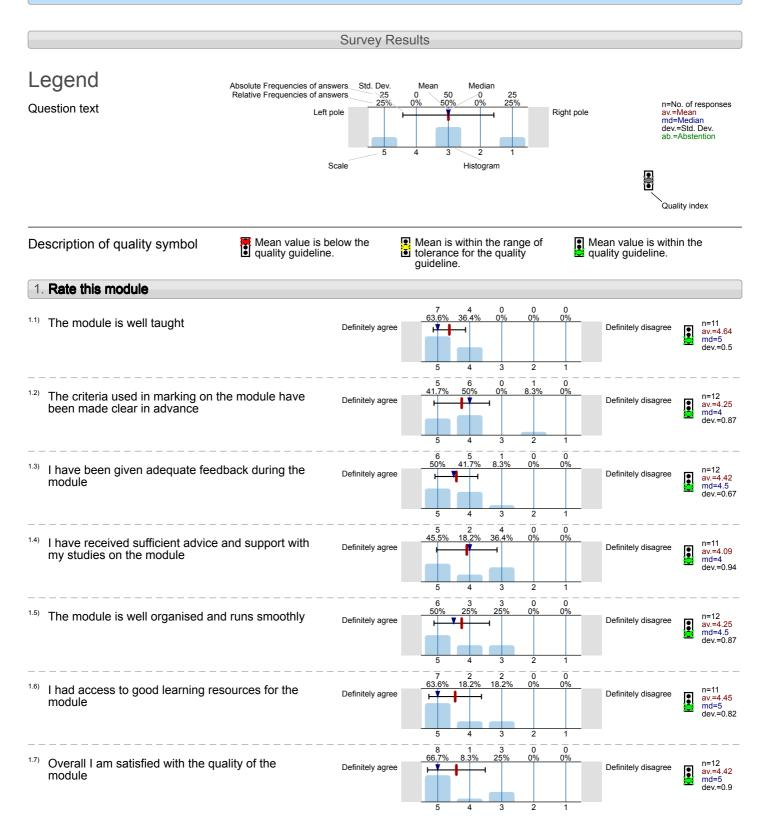
Integrated Catchment Management (GEG6218) No. of responses = 19 (65.52%)





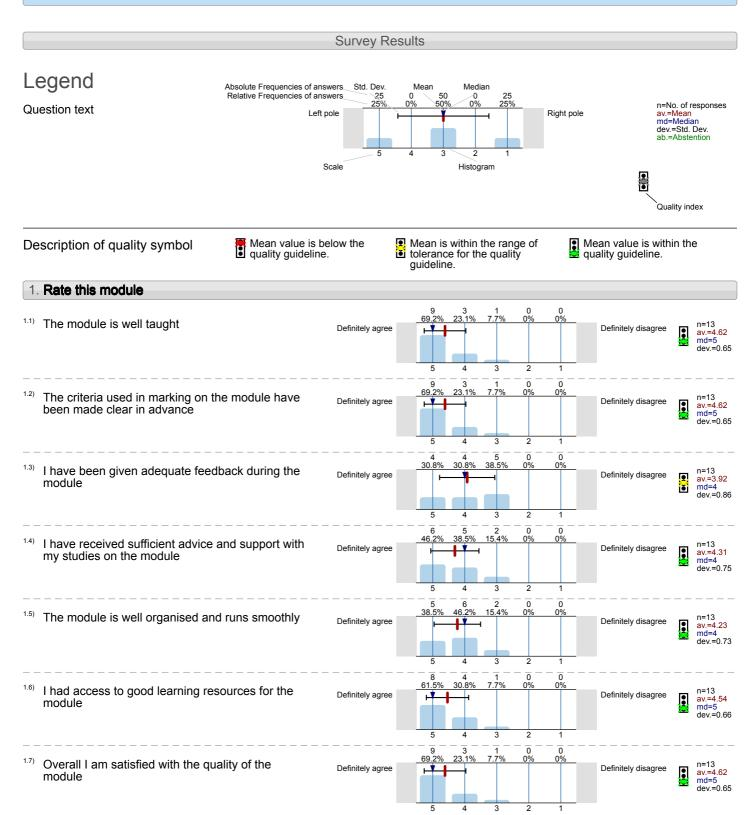
Science and Politics of Climate Change (GEG6214) No. of responses = 12 (31.58%)





The Politics and Geographies of Global Health (GEG6127) No. of responses = 13 (56.52%)





#### School of Geography Urban Futures (GEG6112) No. of responses = 9 (90%)



