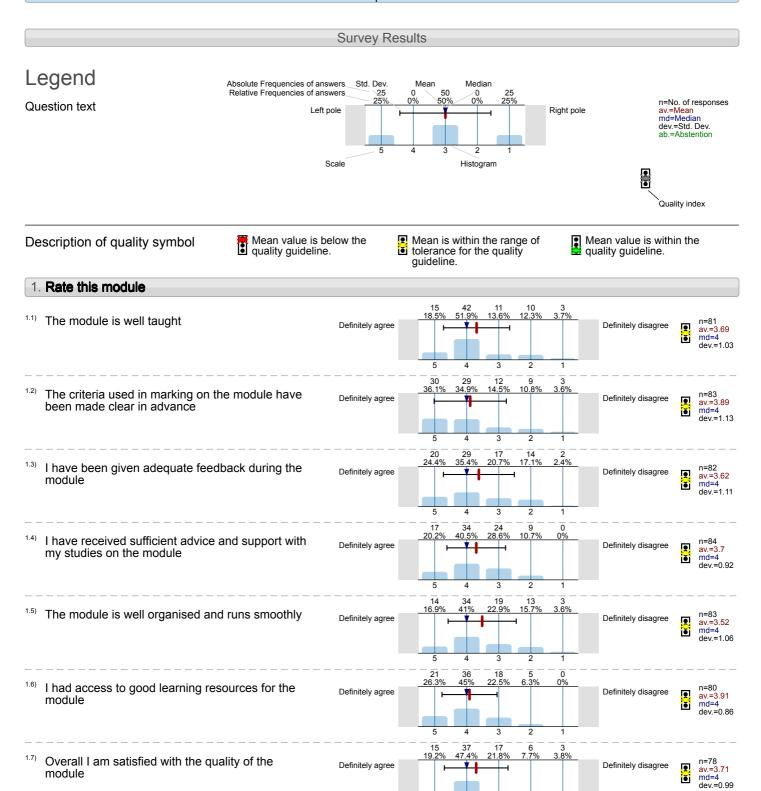
Architecture in London I 1600 - 1837 (HST5200)





Book History from Gutenberg to Google (HST5609) No. of responses = 13 (92.86%)



Survey Results Legend Absolute Frequencies of answers Median Relative Frequencies of answers n=No. of responses av.=Mean md=Median dev.=Std. Dev. ab.=Abstention 0% Question text Right pole Left pole Scale Histogram Quality index Mean value is below the quality guideline. Mean is within the range of Mean value is within the Description of quality symbol tolerance for the quality quality guideline. guideline. 1. Rate this module 1.1) The module is well taught Definitely agree Definitely disagree av.=4.54 md=5 dev.=0.66 0 61.5% n=13 av.=4.31 md=5 dev.=1.03 The criteria used in marking on the module have Definitely agree Definitely disagree been made clear in advance 0 84.6% I have been given adequate feedback during the n=13 av.=4.77 md=5 dev.=0.6 Definitely agree Definitely disagree module 0 84.6% n=13 av.=4.77 md=5 I have received sufficient advice and support with Definitely agree Definitely disagree my studies on the module dev = 0.646.2% n=13 av.=4.38 md=4 dev.=0.65 The module is well organised and runs smoothly Definitely agree Definitely disagree 9 0 69.2% 23.1% I had access to good learning resources for the n=13 av.=4.62 md=5 dev.=0.65 Definitely agree Definitely disagree module 9 69.2% 23.1% n=13 av.=4.62 md=5 dev.=0.65 Overall I am satisfied with the quality of the Definitely agree Definitely disagree module

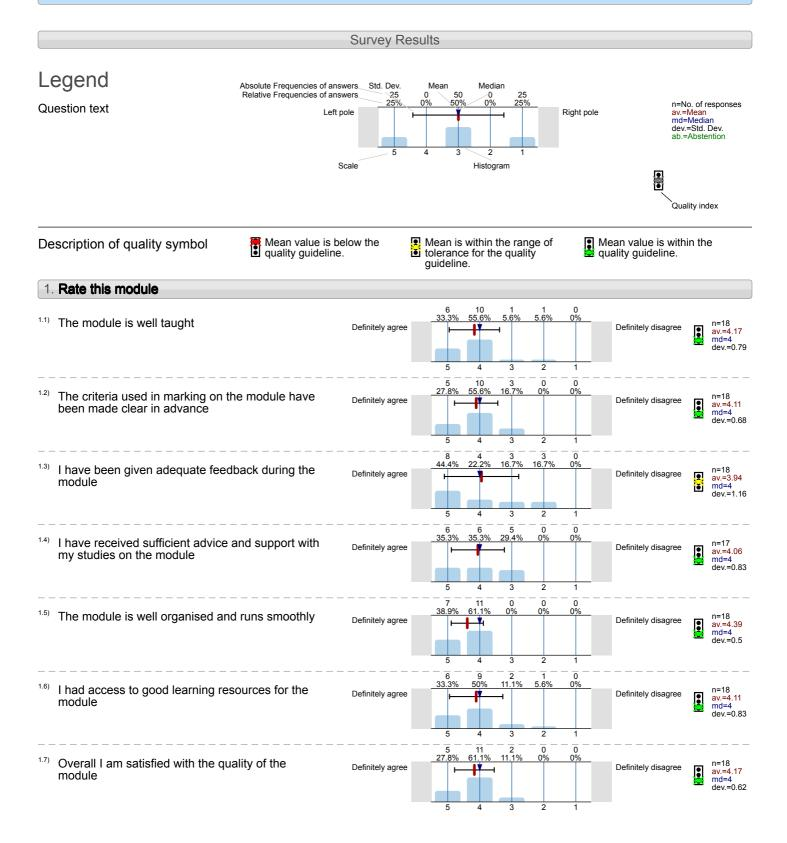
British Horror: Film, Television and Literature (HST5305/01) No. of responses = 37 (84.09%)



Survey Results Legend Absolute Frequencies of answers Median Relative Frequencies of answers n=No. of responses av.=Mean md=Median dev.=Std. Dev. ab.=Abstention 0% Question text Right pole Left pole Scale Histogram Quality index Mean value is below the quality guideline. Mean is within the range of Mean value is within the Description of quality symbol tolerance for the quality quality guideline. guideline. 1. Rate this module 1.1) The module is well taught Definitely agree Definitely disagree av.=5 md=5 dev.=0 6 0 31 0 0 83.8% n=37 av.=4.84 md=5 dev.=0.37 The criteria used in marking on the module have Definitely agree Definitely disagree been made clear in advance 31 86.1% 0 0 I have been given adequate feedback during the n=36 av.=4.86 md=5 dev.=0.35 Definitely agree 1 Definitely disagree module 5 0 0 91.9% n=37 av.=4.92 md=5 I have received sufficient advice and support with Definitely agree Definitely disagree 1 my studies on the module dev = 0.2836 97.3% n=37 av.=4.97 md=5 dev.=0.16 The module is well organised and runs smoothly Definitely agree Definitely disagree 4 34 0 0 0 91.9% I had access to good learning resources for the n=37 Definitely agree Definitely disagree av.=4.92 md=5 dev.=0.28 module 35 97.2% n=36 av.=4.97 md=5 dev.=0.17 Overall I am satisfied with the quality of the Definitely agree Definitely disagree module

Challenging Europe's Political and Social Order: the 1848 Revolution (HST5306/01) No. of responses = 18 (62.07%)





Disraeli, Democracy and Empire (HST5308/01) No. of responses = 15 (62.5%)



Page 1

Survey Results Legend Absolute Frequencies of answers Median Relative Frequencies of answers n=No. of responses av.=Mean md=Median dev.=Std. Dev. ab.=Abstention 0% Question text Right pole Left pole Scale Histogram Quality index Mean value is below the quality guideline. Mean is within the range of Mean value is within the Description of quality symbol tolerance for the quality quality guideline. guideline. 1. Rate this module 1.1) The module is well taught Definitely agree Definitely disagree av.=4.4 md=4 dev.=0.63 5 0 n=15 av.=3.53 md=3 dev.=1.13 The criteria used in marking on the module have Definitely agree Definitely disagree been made clear in advance ě 26.7% I have been given adequate feedback during the n=15 av.=3.8 md=4 dev.=1.08 Definitely agree Definitely disagree module 46 I have received sufficient advice and support with n=15 av.=4.07 md=4 Definitely agree Definitely disagree my studies on the module dev =0.88 26.7% 33.3% n=15 av.=3.87 md=4 dev.=0.99 The module is well organised and runs smoothly Definitely agree Definitely disagree Õ 21.4% 21.4% I had access to good learning resources for the Definitely disagree Definitely agree • av.=3.71 md=4 dev.=1.2 module ĕ 46.7% n=15 av.=4.13 md=4 dev.=0.74 Overall I am satisfied with the quality of the Definitely agree Definitely disagree module

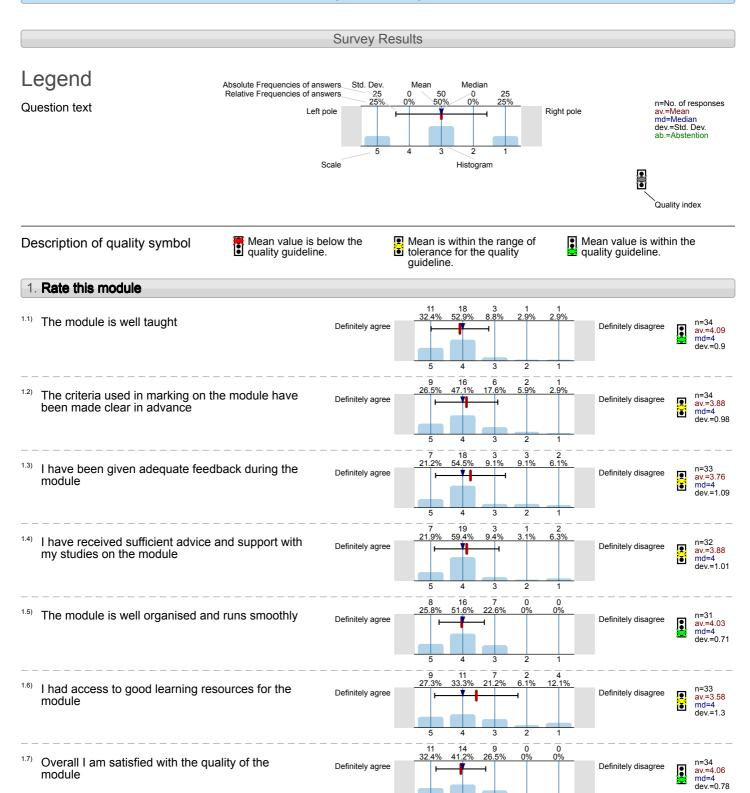
Early Modern Art in the Twentieth Century, 1900-1950 (HST5309) No. of responses = 21 (84%)



Survey Results Legend Absolute Frequencies of answers Median Relative Frequencies of answers n=No. of responses av.=Mean md=Median dev.=Std. Dev. ab.=Abstention 0% Question text Right pole Left pole Scale Histogram Quality index Mean value is below the quality guideline. Mean is within the range of Mean value is within the Description of quality symbol tolerance for the quality quality guideline. guideline. 1. Rate this module 1.1) The module is well taught n=20 Definitely disagree Definitely agree av.=4.6 md=5 dev.=0.6 13 5 0 0 68.4% n=19 av.=4.63 md=5 dev.=0.6 The criteria used in marking on the module have Definitely agree T.V Definitely disagree been made clear in advance 52.4% I have been given adequate feedback during the n=21 av.=4.1 md=5 dev.=1.22 Definitely agree Definitely disagree module 3 13 0 n=20 av.=4.55 md=5 I have received sufficient advice and support with Definitely agree Definitely disagree my studies on the module dev = 0.76n=20 av.=4.55 md=5 dev.=0.6 The module is well organised and runs smoothly Definitely agree Definitely disagree 11 0 I had access to good learning resources for the n=20 Definitely agree Definitely disagree av.=4.35 md=5 dev.=0.99 module 14 n=20 av.=4.55 md=5 dev.=0.83 Overall I am satisfied with the quality of the Definitely agree Definitely disagree module

From the Rise of Fascism to Berlusconi: Italy 1919-1996 (HST5352)





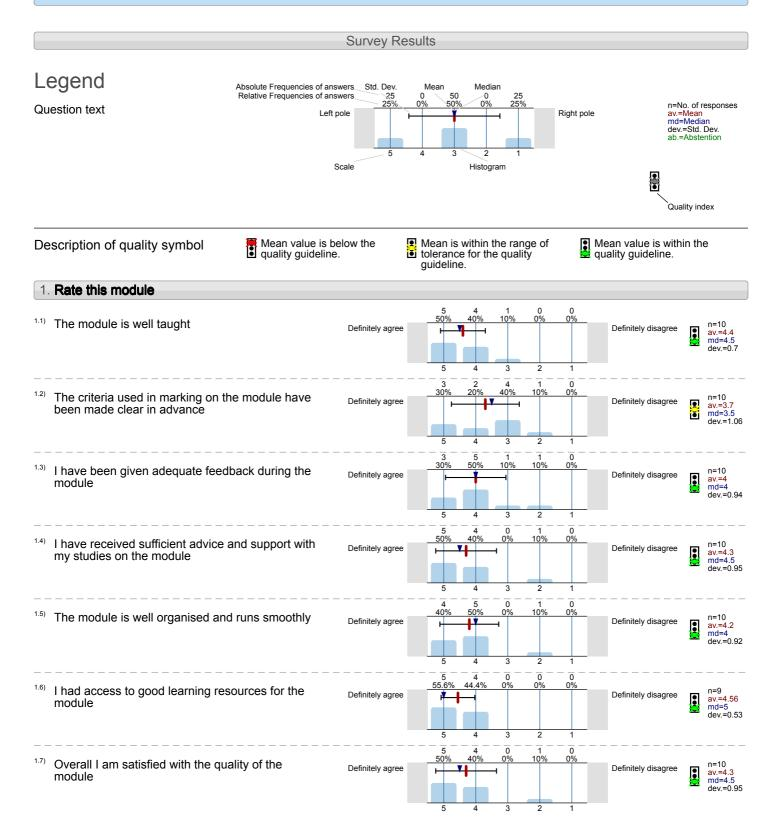
Latin for Medievalists 1 (HST5605/01) No. of responses = 14 (77.78%)



Survey Results Legend Absolute Frequencies of answers Median Relative Frequencies of answers n=No. of responses av.=Mean md=Median dev.=Std. Dev. ab.=Abstention Question text Right pole Left pole Scale Histogram Quality index Mean value is below the quality guideline. Mean is within the range of Mean value is within the Description of quality symbol tolerance for the quality quality guideline. guideline. 1. Rate this module 1.1) The module is well taught n=14 av.=3.64 md=4 dev.=1.01 Definitely agree Definitely disagree 0 6 0 30.8% 0% n=13 av.=3.31 md=4 dev.=1.32 The criteria used in marking on the module have Definitely agree Definitely disagree been made clear in advance ě 2 14.3% I have been given adequate feedback during the n=14 av.=3.64 md=4 dev.=1.08 Definitely agree Definitely disagree module 33.3% 16.7% 33.3% I have received sufficient advice and support with n=12 av.=3.33 md=3.5 dev.=1.15 Definitely agree Definitely disagree my studies on the module 36.4% 27.3% 36.4% The module is well organised and runs smoothly n=11 av.=4 md=4 dev.=0.89 Definitely agree Definitely disagree 15.4% 23.1% I had access to good learning resources for the n=13 av.=3.77 md=4 dev.=1.24 Definitely agree Definitely disagree module ĕ 14.3% n=14 av.=3.57 md=4 dev.=1.22 Overall I am satisfied with the quality of the Definitely agree Definitely disagree ▣ module ě

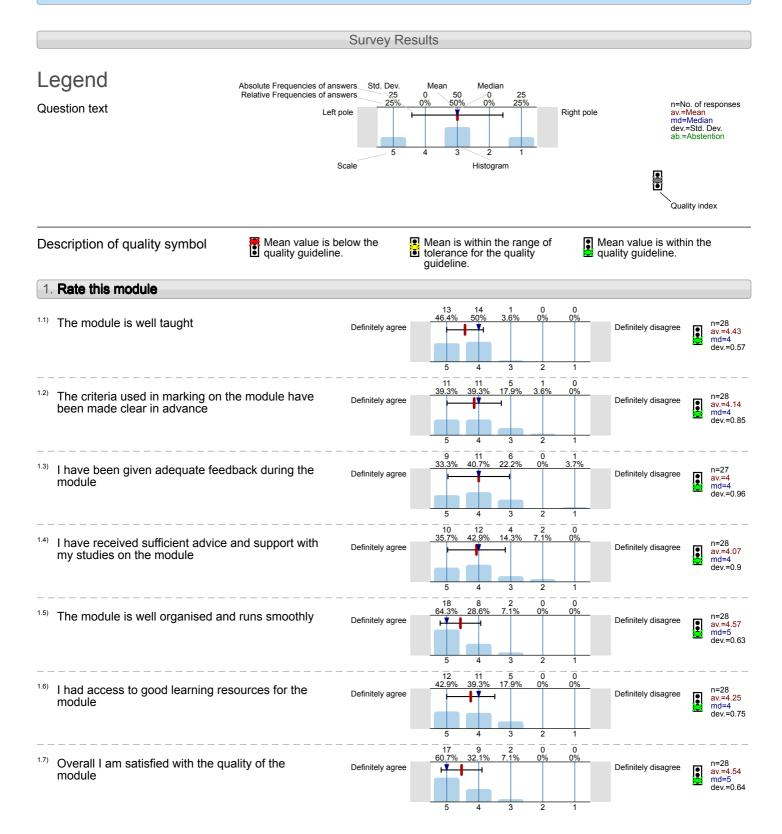
London Before the Fire: Life in a Medieval and Renaissance City (HST5113) No. of responses = 10 (83.33%)





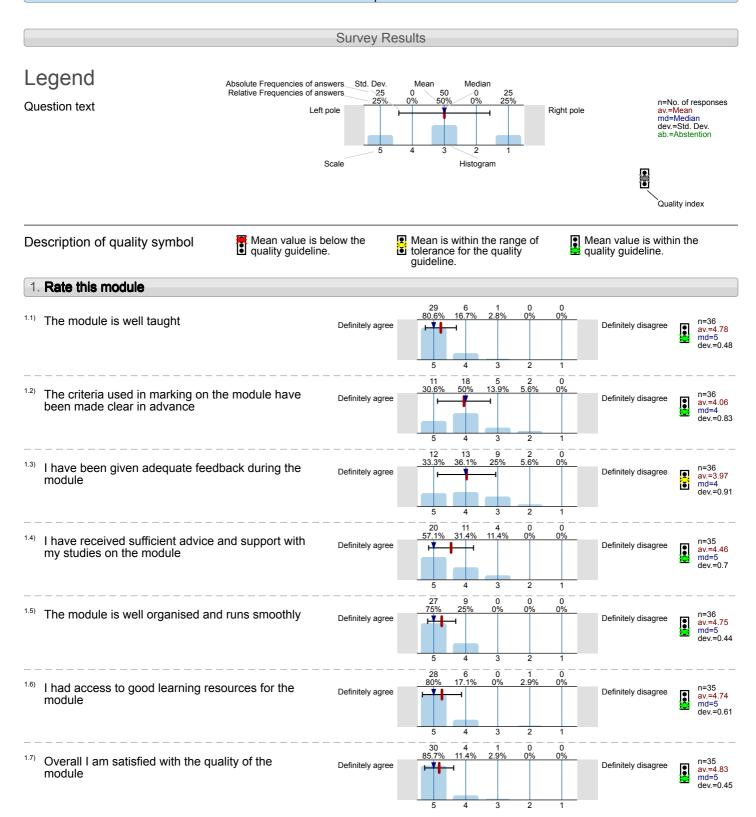
London on Film: Representing the City in British and American Cinema (HST5608/01) No. of responses = 28 (70%)





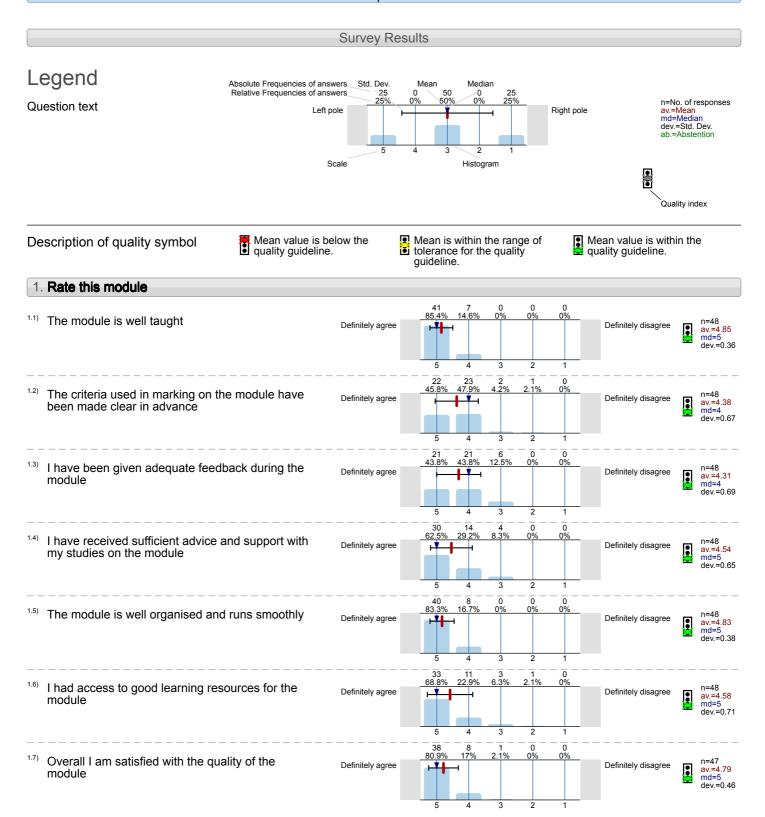
Madness and Medicine in Modern Britain (HST5314)





Race in the United States: Slavery To Civil Rights (HST5317)





Rewriting Europe: 1989 and the End of Communism (HST5318/02) No. of responses = 15 (50%)

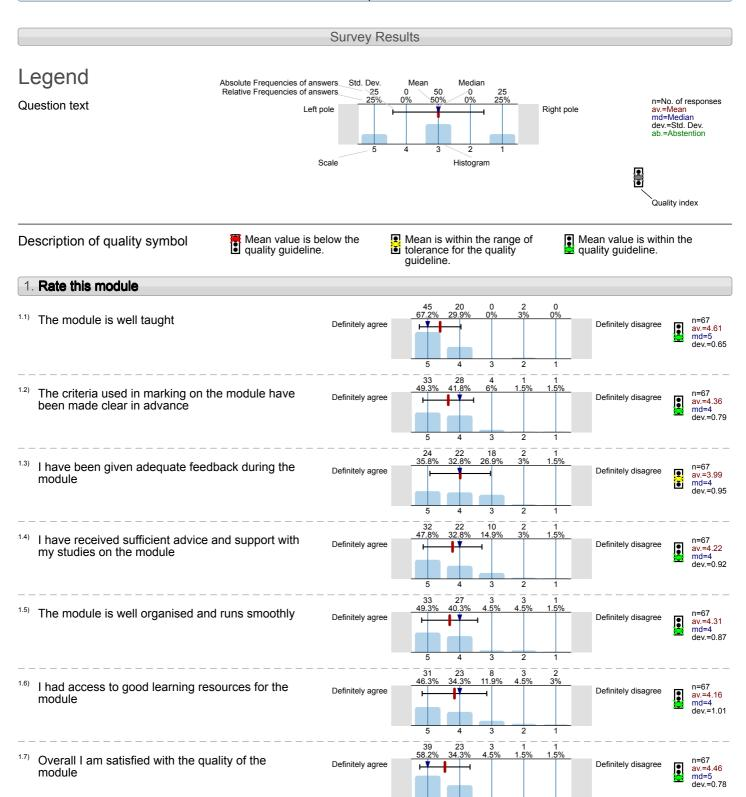


Survey Results Legend Absolute Frequencies of answers Median Relative Frequencies of answers n=No. of responses av.=Mean md=Median dev.=Std. Dev. ab.=Abstention 0% Question text Right pole Left pole Scale Histogram Quality index Mean value is below the quality guideline. Mean is within the range of Mean value is within the Description of quality symbol tolerance for the quality quality guideline. guideline. 1. Rate this module 1.1) The module is well taught n=15 av.=3.47 md=4 dev.=1.06 Definitely agree Definitely disagree 26.7% n=15 av.=3.47 md=4 dev.=1.19 The criteria used in marking on the module have Definitely agree Definitely disagree been made clear in advance ĕ 33.3% I have been given adequate feedback during the n=15 av.=3.67 md=4 dev.=0.82 Definitely agree Definitely disagree module I have received sufficient advice and support with n=15 Definitely agree Definitely disagree av.=4 md=4 my studies on the module dev = 0.935 38.5% 30.8% n=13 av.=3.08 md=3 dev.=0.95 The module is well organised and runs smoothly Definitely agree Definitely disagree Õ 6 6.7% I had access to good learning resources for the n=15 av.=4.07 md=4 dev.=1.03 Definitely disagree Definitely agree module 21.4% 28.6% 42.9% n=14 av.=3.21 md=3 dev.=1.48 Overall I am satisfied with the quality of the Definitely agree Definitely disagree • module ě

Scandal and Corruption in American Politics (HST5348)

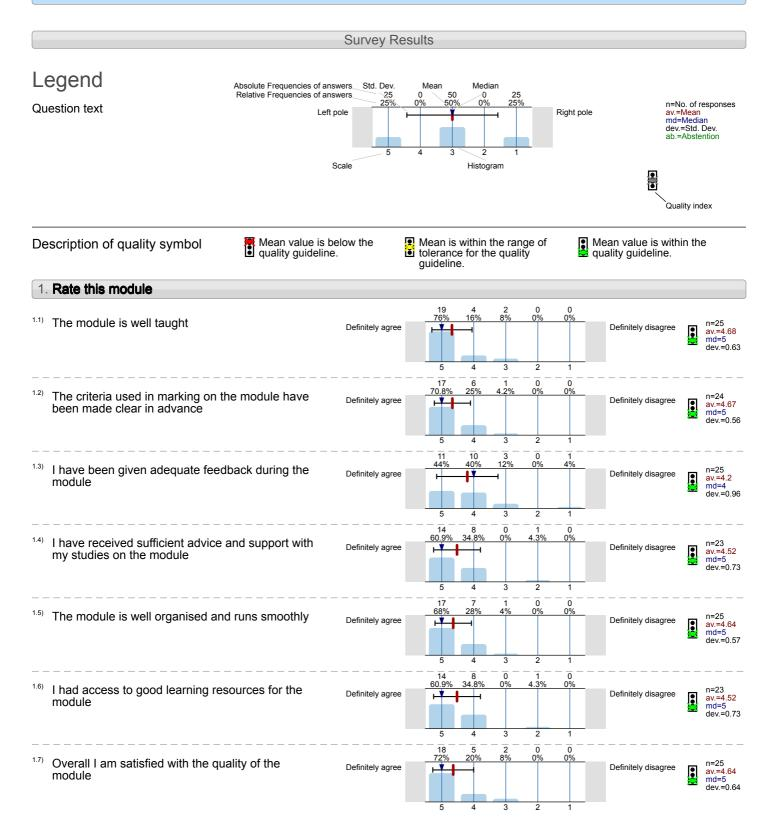
Queen Mary University of London

Page 1



The Age of Impressionism: Art in France and Britain 1860-1900 (HST5300) No. of responses = 25 (80.65%)





Women and Gender in Medieval Islam (HST5100/02) No. of responses = 19 (63.33%)



