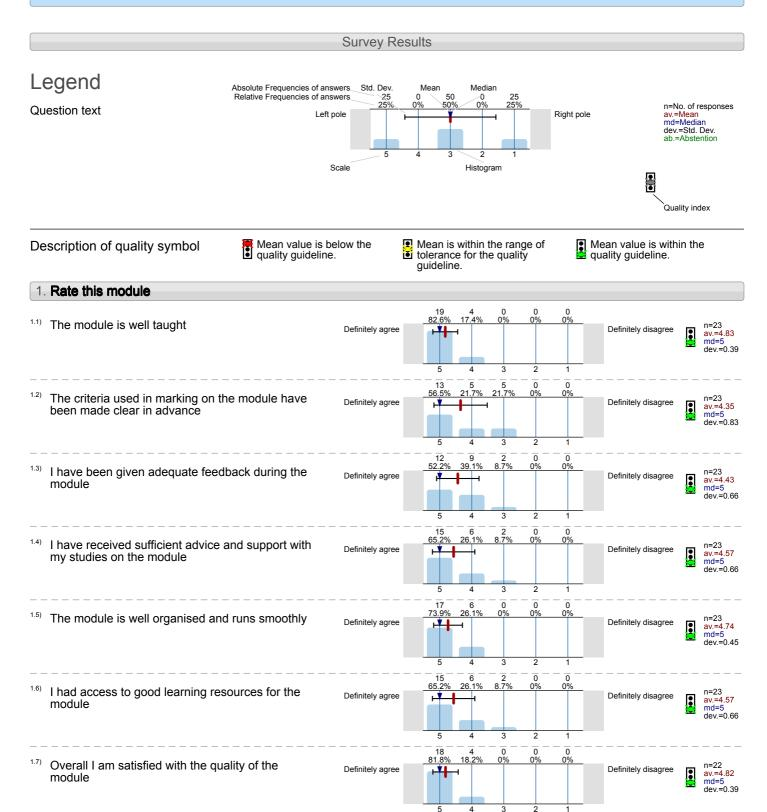
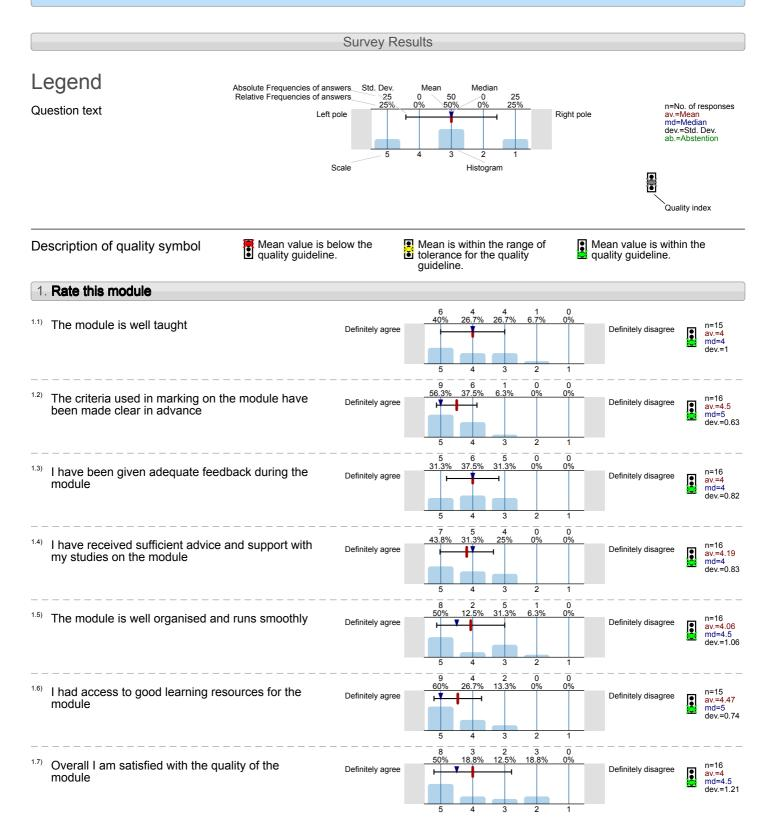
Cosmology (SPA7005) No. of responses = 23 (115%)





Electromagnetic Theory (SPA7007) No. of responses = 16 (133.33%)





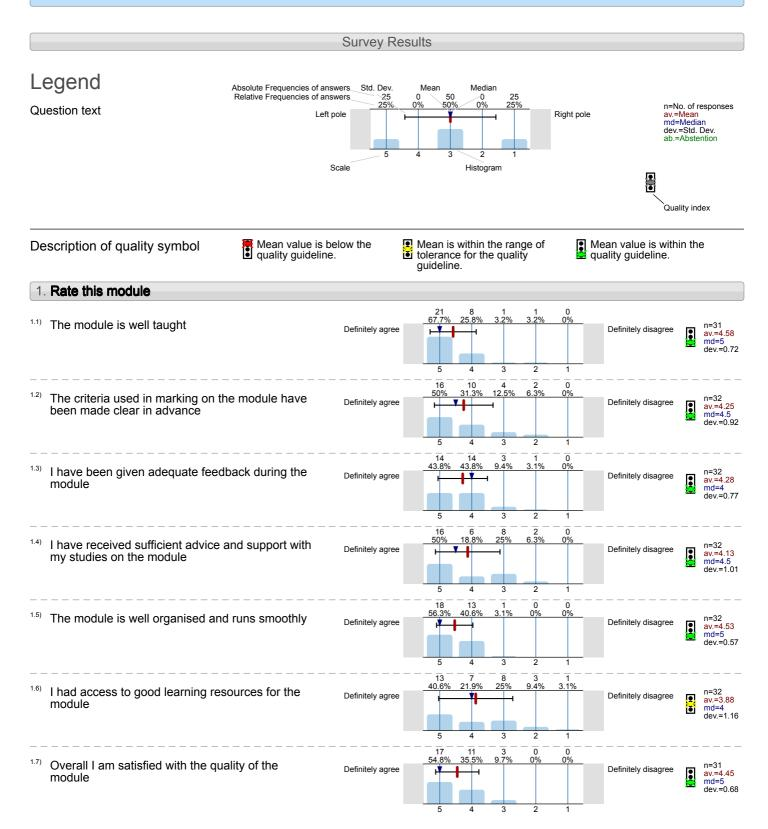
Phase Transitions (SPA7013) No. of responses = 6 (300%)



Survey Results Legend Absolute Frequencies of answers Median Relative Frequencies of answers n=No. of responses av.=Mean md=Median dev.=Std. Dev. ab.=Abstention 0% Question text Right pole Left pole Scale Histogram Quality index Mean value is below the quality guideline. Mean is within the range of Mean value is within the Description of quality symbol tolerance for the quality quality guideline. guideline. 1. Rate this module 1.1) The module is well taught Definitely agree Definitely disagree av.=4.33 md=4.5 dev.=0.82 0 0% n=6 av.=4 md=4 dev.=1.1 The criteria used in marking on the module have Definitely agree Definitely disagree been made clear in advance 16.7% I have been given adequate feedback during the n=6 av.=4.17 md=4 dev.=0.75 Definitely agree Definitely disagree module 0 16.7% n=6 av.=4.17 md=4 I have received sufficient advice and support with Definitely agree Definitely disagree my studies on the module dev = 0.7516.7% n=6 av.=4.17 md=4 dev.=0.75 The module is well organised and runs smoothly Definitely agree Definitely disagree 0 0 0 I had access to good learning resources for the n=6 Definitely disagree Definitely agree av.=4.5 md=4.5 dev.=0.55 module n=6 av.=4.5 md=4.5 dev.=0.55 Overall I am satisfied with the quality of the Definitely agree Definitely disagree module

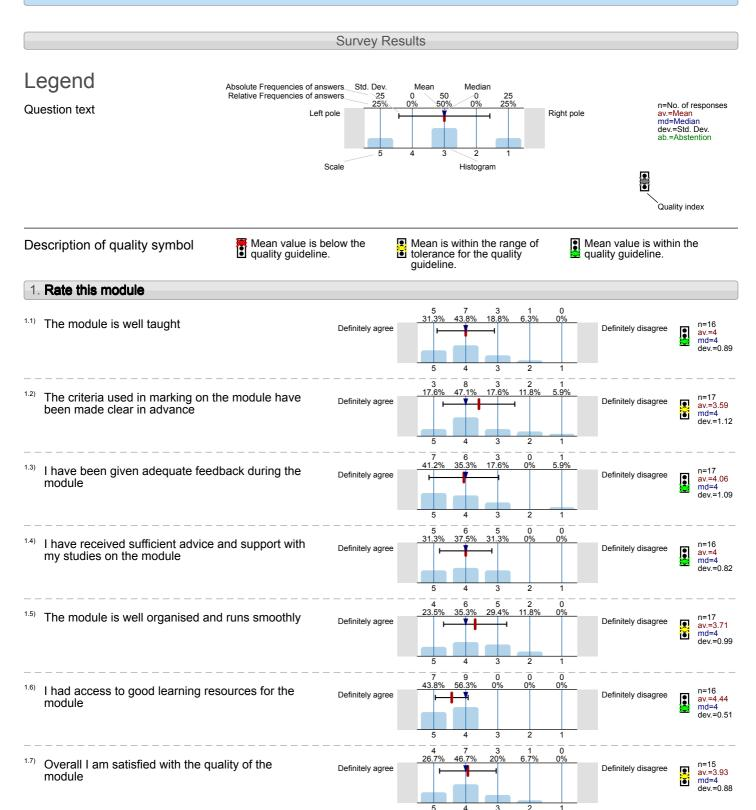
Relativistic Waves and Quantum Fields (SPA7018) No. of responses = 32 (168.42%)





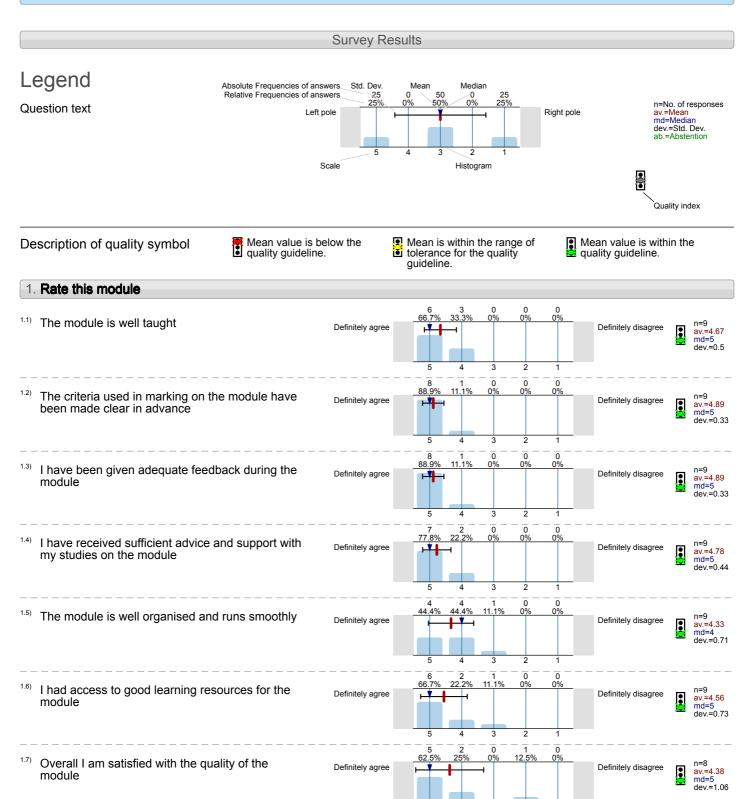
Relativity and Gravitation (SPA7019) No. of responses = 17 (130.77%)





Research Methods for Astrophysics (SPA7020P) No. of responses = 9 (90%)





Solar System (SPA7022) No. of responses = 21 (72.41%)



Survey Results Legend Absolute Frequencies of answers Median Relative Frequencies of answers n=No. of responses av.=Mean md=Median dev.=Std. Dev. ab.=Abstention 0% Question text Right pole Left pole Scale Histogram Quality index Mean value is below the quality guideline. Mean is within the range of Mean value is within the Description of quality symbol tolerance for the quality quality guideline. guideline. 1. Rate this module 1.1) The module is well taught n=21 av.=4.48 md=5 dev.=0.68 Definitely agree Definitely disagree 10 0 0 n=20 av.=4.4 md=4 dev.=0.6 The criteria used in marking on the module have Definitely agree Definitely disagree been made clear in advance 0 0% I have been given adequate feedback during the n=20 av.=4.25 md=4 dev.=0.72 Definitely agree Definitely disagree module 0 n=21 av.=4.29 md=4 I have received sufficient advice and support with Definitely agree Definitely disagree my studies on the module dev = 0.7276.2% n=21 av.=4.71 md=5 dev.=0.56 The module is well organised and runs smoothly Definitely agree Definitely disagree 14 66.7% I had access to good learning resources for the n=21 av.=4.43 md=5 dev.=0.93 Definitely disagree Definitely agree module 12 57.1% 33.3% n=21 av.=4.38 md=5 dev.=0.92 Overall I am satisfied with the quality of the Definitely agree J Definitely disagree module

Stellar Structure and Evolution (SPA7023P) No. of responses = 15 (71.43%)



