School of Business and Management Queen Mary Applied Economics (BUS128) No. of responses = 73 (48.67%) University of London Legend Absolute Frequencies of answers Std. Dev Mear Median Relative Frequencies of answers _0 0% n n=No. of responses Question text Left pole Right pole av.=Mean md=Median dev.=Std. Dev. ab.=Abstention 5 Scale Histogram Quality index Description of quality symbol Mean value is below the Mean is within the range of Mean value is within the quality guideline. tolerance for the quality quality guideline. guideline. 1. Rate this module 38 19 3 .1% 1 1.4% ^{1.1)} The module is well taught 16.4% 26% n=73 av.=3.78 md=4 dev.=0.82 Definitely agree Definitely disagree Õ 5 3 2 14 33 2 л 19.2% 45.2% 28.8% 5 1.4% 1.2) The criteria used in marking on the module have n=73 Definitely agree av.=3.75 md=4 dev.=0.88 Definitely disagree ۲ been made clear in advance ۲ 5 3 2 21 24 15 33.3% 20.8% 1.3) 9.7% 29.2% 6.9% n=72 av.=3.14 md=3 dev.=1.08 I have been given adequate feedback during the Definitely agree Definitely disagree н module Õ 3 23 31.9% 30 41.7% 9 2 12 9.7% 5% 4 1.4) I have received sufficient advice and support with n=72 av.=3.31 md=3 dev.=0.96 Definitely agree × Definitely disagree . my studies on the module Õ 5 4 3 2 15 35 16 5 20.5% 47.9% 21.9% 6.8% 2 7% ^{1.5)} The module is well organised and runs smoothly n=73 av.=3.77 md=4 dev.=0.95 Definitely agree Definitely disagree Õ 5 Δ 3 2 35 47.9% 17 19.2% 1.6) 23.3% n=73 av.=3.82 md=4 dev.=0.96 I had access to good learning resources for the Definitely agree Definitely disagree module ē 5 27 34 4 1 46.6% 9.6% 5 37 5% 1.4% 1.7) The use of QMplus has made an appropriate n=73 Definitely agree Definitely disagree n=73 av.=4.12 md=4 dev.=0.9 ١V • contribution to this module 3 2 5 29 20 27.4% 15 6 3 4.1% 20.5% 39.7% 8 2% 1.8) n=73 av.=3.64 md=4 dev.=1.03 Overall I am satisfied with the quality of the Definitely agree Definitely disagree module Õ

2

School of Business and Management Queen Marv Business and Society (BUS107) No. of responses = 43 (23.89%) University of London Legend Absolute Frequencies of answers Std. Dev Mear Median Relative Frequencies of answers _0 0% n n=No. of responses Question text Left pole Right pole av.=Mean md=Median dev.=Std. Dev. ab.=Abstention Scale Histogram Quality index Description of quality symbol Mean value is below the Mean is within the range of Mean value is within the quality guideline. tolerance for the quality quality guideline. guideline. 1. Rate this module 5 11.6% 30.2% ^{1.1)} The module is well taught Definitely agree Definitely disagree 5 3 2 6 q 20 6 20.9% 46.5% 1.2) The criteria used in marking on the module have Definitely agree Definitely disagree been made clear in advance 5 3 3 18 17 39.5% 1.3) 2.3% 7% 41.9% 9.3% I have been given adequate feedback during the Definitely agree Definitely disagree H module 5 Δ 3 10 23.3% 13 30.2% 5 12 27.9% 3 11.6% 1.4) I have received sufficient advice and support with Definitely agree Definitely disagree my studies on the module 5 3 10 21 8 2.3% 23.3% 48.8% 18.6% ^{1.5)} The module is well organised and runs smoothly Definitely agree Definitely disagree 5 Δ 3 23 53.5% 9 20.9% 16.3% 1.6) I had access to good learning resources for the Definitely agree Definitely disagree module 5 3 11 9 20 1 2 20.9% 46.5% 25.6% 2 4.7% 1.7) The use of QMplus has made an appropriate Definitely agree Definitely disagree ¥ contribution to this module 5 3 2 10 21 50% 6 14.3% 2.4% 23.8% 9.5% 1.8) Overall I am satisfied with the quality of the Definitely agree Definitely disagree

module

3

n=43 av.=2.67 md=3 dev.=0.97

n=43

av.=3.26 md=3 dev.=1.03

n=43 av.=2.53 md=3 dev.=0.85

n=43

av.=3.05 md=3 dev.=1.13

n=43 av.=2.95 md=3 dev.=0.9

n=43 av.=3.81 md=4 dev.=0.98

n=43

av.=3.77 md=4 dev.=0.97

n=42 av.=2.95 md=3 dev.=0.94

:

۲

ē

:

e

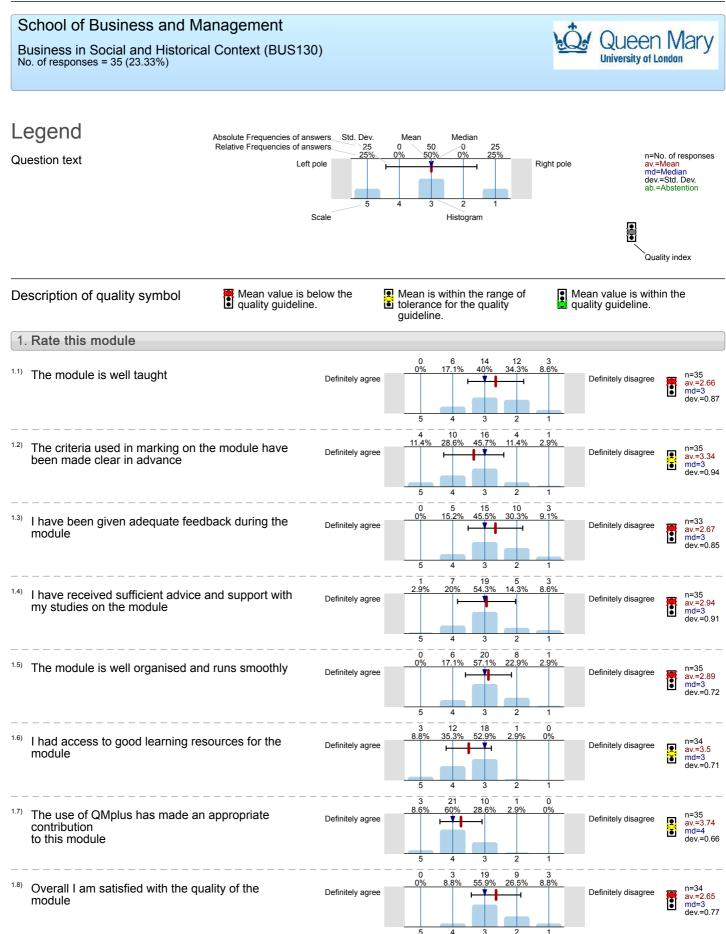
Õ

•

ē

۲

ē



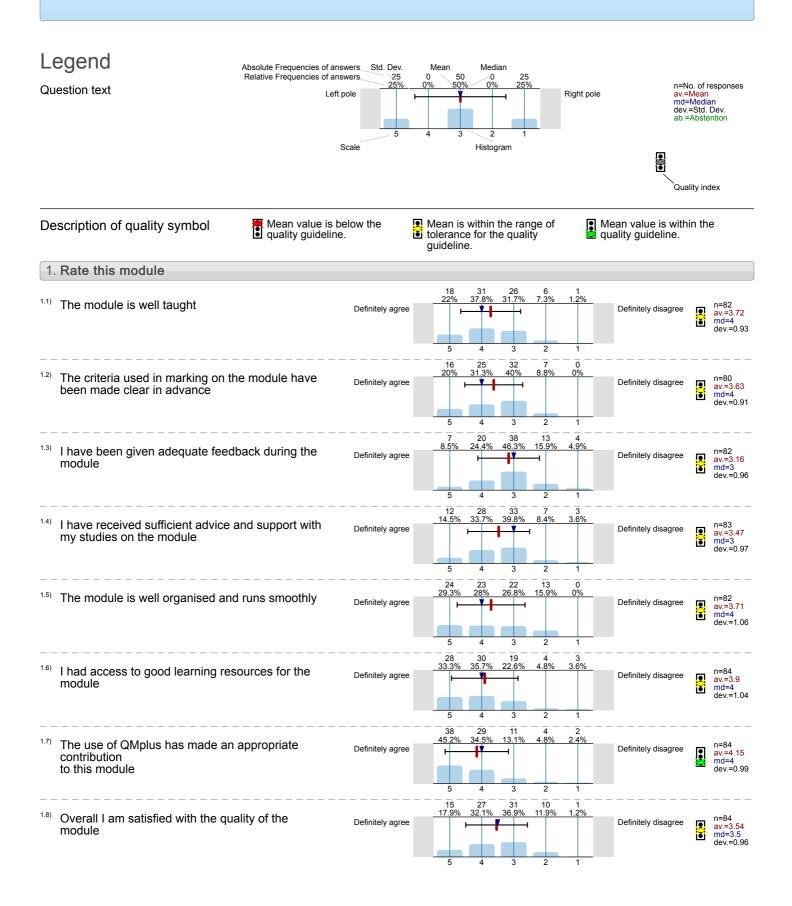
School of Business and Management Queen Mary Economics for Business and Society (BUS108) University of London No. of responses = 47 (26.11%) Legend Absolute Frequencies of answers Std. Dev Mear Median Relative Frequencies of answers _0 0% n n=No. of responses Question text Left pole Right pole av.=Mean md=Median dev.=Std. Dev. ab.=Abstention 5 Scale Histogram Quality index Description of quality symbol Mean value is below the Mean is within the range of Mean value is within the quality guideline. tolerance for the quality quality guideline. guideline. 1. Rate this module 18 18 38.3% ^{1.1)} The module is well taught n=47 av.=3.32 md=3 dev.=0.89 Definitely agree Definitely disagree Õ 5 3 4 15 19 32.6% 41 15.2% 6.5% .3% 4 1.2) The criteria used in marking on the module have n=46 Definitely agree av.=3.22 md=3 dev.=0.94 Definitely disagree ۲ been made clear in advance ē 5 5 11 22 6 23.9% 1.3) 4.3% 10.9% 47.8% 13% n=46 av.=2.46 md=2 dev.=1 I have been given adequate feedback during the Definitely agree Definitely disagree н _ module : Δ 17 9 14 19.6% 30.4% 6.5% 37% 6.5% 1.4) I have received sufficient advice and support with n=46 Definitely agree Definitely disagree av.=3.07 md=3 dev.=1.1 . my studies on the module ð 5 4 21 8 12 44.7% 25.5% 8 .5% 4 17% 3% ^{1.5)} The module is well organised and runs smoothly n=47 av.=3.62 md=4 dev.=1.01 Definitely agree Definitely disagree Õ 5 Δ 3 2 21 45.7% 3 0 23.9% 23.9% 1.6) 0% I had access to good learning resources for the n=46 Definitely agree Definitely disagree ¥ n=46 av.=3.87 md=4 dev.=0.86 module ē 5 9 12 25 0 25.5% 53.2% 19. 2 1% 0 1.7) The use of QMplus has made an appropriate n=47 Definitely agree Definitely disagree av.=4.02 md=4 dev.=0.74 • contribution to this module 5 3 2 14 19 4 3 6.4% 40.4% 8.5% 29.8% 14.9% 1.8) n=47 av.=3.38 md=3 dev.=1.05 Overall I am satisfied with the quality of the Definitely agree Definitely disagree module Õ 5 3

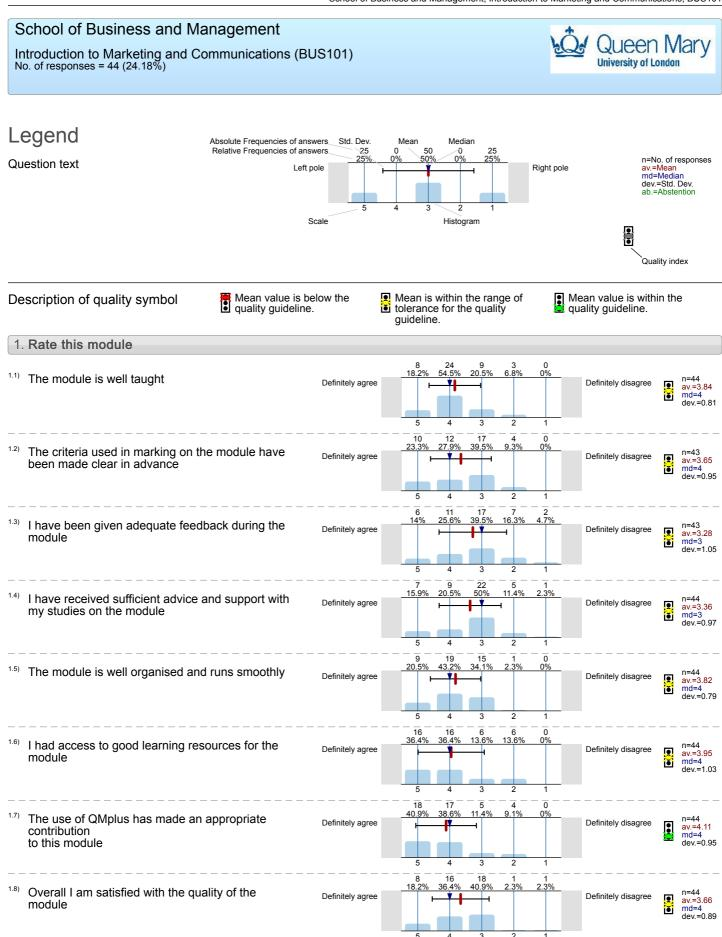
School of Business and W Financial Accounting (BUS021) No. of responses = 118 (48.96%)	U U			<u>Å</u>	Queen University of Lo	Mary
Legend Question text	Absolute Frequencies of a Relative Frequencies of a Le		Mean Median 0 50 0 25 0% 50% 0% 25% 4 3 2 1 Histogram	Right pole	av.= md= dev: ab.=	o. of responses Mean Median Std. Dev. Abstention
Description of quality symbol	Mean value is e quality guideli	below the ne.	 Mean is within the range tolerance for the qualit guideline. 	ge of 🚺 Mea ty 💆 qual	in value is withi ity guideline.	n the
1. Rate this module						
^{1.1)} The module is well taught		Definitely agree	34 49 24 29.1% 41.9% 20.5% 5 4 3	9 1 7.7% 0.9% 2 1	Definitely disagree	n=117 av.=3.91 dev.=0.94
^{1.2)} The criteria used in marking on been made clear in advance	the module have	Definitely agree	39 38 30 33.3% 32.5% 25.6% 5 4 3	6 4 5.1% 3.4% 2 1	Definitely disagree	n=117 av.=3.87 md=4 dev.=1.05
^{1.3)} I have been given adequate fee module	dback during the	Definitely agree		12 4 10.3% 3.4% 1 2 1	Definitely disagree	n=117 av.=3.48 md=3 dev.=1.05
^{1.4)} I have received sufficient advice my studies on the module	e and support with	Definitely agree	$ \begin{array}{cccccccccccccccccccccccccccccccccccc$	10 4 8.8% 3.5% 2 1	Definitely disagree	n=114 av.=3.81 md=4 dev.=1.05
^{1.5)} The module is well organised ar	nd runs smoothly	Definitely agree	$ \begin{array}{cccccccccccccccccccccccccccccccccccc$	7 0 6% 0% 2 1	Definitely disagree	n=117 av.=3.95 md=4 dev.=0.89
^{1.6)} I had access to good learning re module	esources for the	Definitely agree	$ \begin{array}{cccccccccccccccccccccccccccccccccccc$		Definitely disagree	n=117 av.=4.08 md=4 dev.=0.83
^{1.7)} The use of QMplus has made a contribution to this module	n appropriate	Definitely agree	$52 44 18 \\ 44.4\% 37.6\% 15.4\% \\ 5 4 3$	3 0 2.6% 0% 2 1	Definitely disagree	n=117 av.=4.24 md=4 dev.=0.81
^{1.8)} Overall I am satisfied with the que module	uality of the	Definitely agree	$ \begin{array}{cccccccccccccccccccccccccccccccccccc$	11 1 9.5% 0.9% 2 1	Definitely disagree	n=116 av.=3.86 md=4 dev.=0.95

School of Business and Management, Financial Accounting, BUS021

School of Business and Management

Fundamentals of Management (BUS001) No. of responses = 86 (40%) Queen Mary




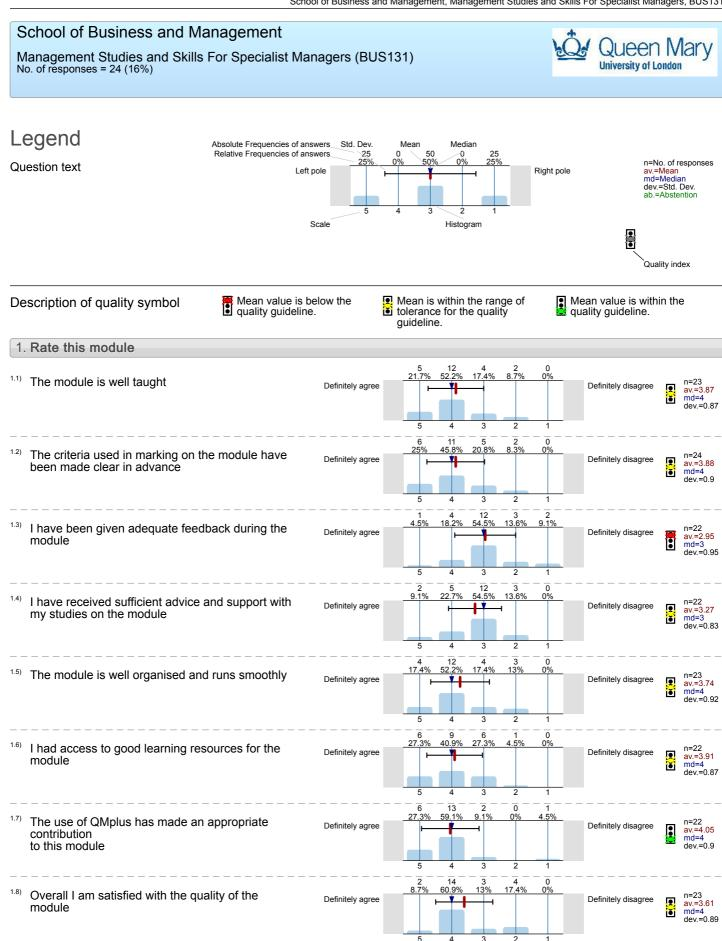


School of Business and Management

Management Studies and Skills (BUS118) No. of responses = 20 (11.11%)







School of Business and Management

Marketing Theory and Practice (BUS129) No. of responses = 38 (25.33%)



Legend Question text	Absolute Frequencies of ar Relative Frequencies of ar Lef		Mean Median 0% 50% 0% 25% 4 3 2 1 Histogram	Right pole	av.=1 md=1 dev.=	o. of responses Vean Vedian Std. Dev. Abstention
Description of quality symbol	Mean value is l quality guidelin	below the e.	 Mean is within the range tolerance for the quality guideline. 	of 🚺 M	Qual lean value is withi uality guideline.	ity index
1. Rate this module						
^{1.1)} The module is well taught		Definitely agree	13 15 6 37.1% 42.9% 17.1% 2.5 5 4 3 2		Definitely disagree	n=35 av.=4.14 md=4 dev.=0.81
 ^{1.2)} The criteria used in marking on the been made clear in advance 	he module have	— — — — — — — — — — — Definitely agree	6 20 6 6 15.8% 52.6% 15.8% 15. 5 4 3 2	8% 0%	Definitely disagree	n=38 av.=3.68 md=4 dev.=0.93
 ^{1.3)} I have been given adequate feed module 	lback during the	Definitely agree	4 11 13 24. 10.8% 29.7% 35.1% 24. 5 4 3 22	3% 0%	Definitely disagree	n=37 av.=3.27 md=3 dev.=0.96
^{1.4)} I have received sufficient advice my studies on the module	and support with	Definitely agree	7 10 16 16 16 18.4% 26.3% 42.1% 10. 5 4 3 2		Definitely disagree	n=38 av.=3.47 md=3 dev.=1.01
^{1.5)} The module is well organised an	d runs smoothly	Definitely agree	12 16 6 3 31.6% 42.1% 15.8% 7.9 5 4 3 2	9% 2.6%	Definitely disagree	n=38 av.=3.92 md=4 dev.=1.02
^{1.6)} I had access to good learning reamodule	sources for the	Definitely agree	7 21 8 18.4% 55.3% 21.1% 0 1 5 4 3	% 5.3%	Definitely disagree	n=38 av.=3.82 md=4 dev.=0.93
 ^{1.7)} The use of QMplus has made an contribution to this module 	appropriate	Definitely agree	12 21 2 32.4% 56.8% 5.4% 2.7 5 4 3 2	2.7%	Definitely disagree	n=37 av.=4.14 md=4 dev.=0.86
^{1.8)} Overall I am satisfied with the qu module	ality of the	Definitely agree	7 16 10 3 19.4% 44.4% 27.8% 8.3 5 4 3 2	<u>1% 0%</u>	Definitely disagree	n=36 av.=3.75 md=4 dev.=0.87