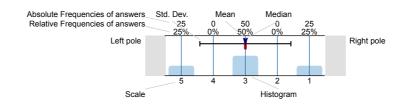
Advanced Asset Pricing and Modelling (ECOM044) No. of responses = 52 (69.33%)



Legend

Question text




n=No. of responses av.=Mean md=Median dev.=Std. Dev. ab.=Abstention



Description of quality symbol

Mean value is below the quality guideline.

Mean is within the range of tolerance for the quality guideline.



Advanced Behavioural Finance (ECOM102) No. of responses = 12 (75%)



Legend

Question text




n=No. of responses av.=Mean md=Median dev.=Std. Dev. ab.=Abstention



Description of quality symbol

Mean value is below the quality guideline.

Mean is within the range of tolerance for the quality guideline.



Alternative Investments (ECOM076) No. of responses = 104 (68.42%)



Legend

Question text




n=No. of responses av.=Mean md=Median dev.=Std. Dev. ab.=Abstention



Description of quality symbol

Mean value is below the quality guideline.

Mean is within the range of tolerance for the quality guideline.

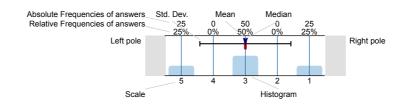


Applied Risk Management (ECOM059) No. of responses = 49 (59.04%)



Legend

Question text



n=No. of responses av.=Mean md=Median dev.=Std. Dev. ab.=Abstention



Description of quality symbol

Mean value is below the quality guideline.

Mean is within the range of tolerance for the quality guideline.

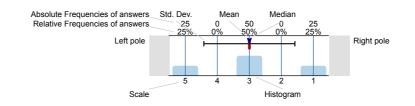


Applied Wealth Management (ECOM079) No. of responses = 18 (62.07%)



Legend

Question text




n=No. of responses av.=Mean md=Median dev.=Std. Dev. ab.=Abstention



Description of quality symbol

Mean value is below the quality guideline.

Mean is within the range of tolerance for the quality guideline.



Asset Management (ECOM057) No. of responses = 118 (54.13%)



Legend

Question text




n=No. of responses av.=Mean md=Median dev.=Std. Dev. ab.=Abstention



Description of quality symbol

Mean value is below the quality guideline.

Mean is within the range of tolerance for the quality guideline.



Banking Regulation (ECOM069) No. of responses = 42 (66.67%)



Legend

Question text



n=No. of responses av.=Mean md=Median dev.=Std. Dev. ab.=Abstention



Description of quality symbol

Mean value is below the quality guideline.

Mean is within the range of tolerance for the quality guideline.



Behavioural Finance (ECOM038) No. of responses = 46 (75.41%)



Legend

Question text




n=No. of responses av.=Mean md=Median dev.=Std. Dev. ab.=Abstention



Description of quality symbol

Mean value is below the quality guideline.

Mean is within the range of tolerance for the quality guideline.




Bond Market Strategies (ECOM074) No. of responses = 163 (62.45%)



Legend

Question text



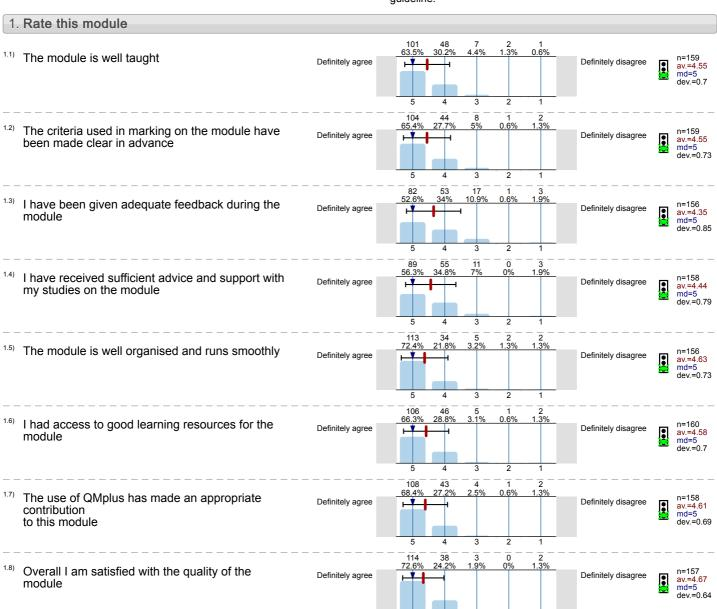
n=No. of responses av.=Mean md=Median dev.=Std. Dev. ab.=Abstention



Description of quality symbol

Mean value is below the quality guideline.

Mean is within the range of tolerance for the quality guideline.



Cases in Business Finance (ECOM070) No. of responses = 75 (69.44%)



Legend

Question text




n=No. of responses av.=Mean md=Median dev.=Std. Dev. ab.=Abstention



Description of quality symbol

Mean value is below the quality guideline.

Mean is within the range of tolerance for the quality guideline.



Contracts and Organisations (ECOM103) No. of responses = 10 (100%)



Legend

Question text




n=No. of responses av.=Mean md=Median dev.=Std. Dev. ab.=Abstention



Description of quality symbol

Mean value is below the quality guideline.

Mean is within the range of tolerance for the quality guideline.

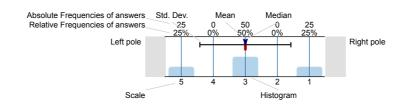


Credit Ratings (ECOM091) No. of responses = 16 (40%)



Legend

Question text



n=No. of responses av.=Mean md=Median dev.=Std. Dev. ab.=Abstention



Description of quality symbol

Mean value is below the quality guideline.

Mean is within the range of tolerance for the quality guideline.

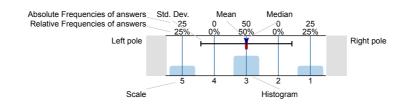


Econometrics B (ECOM032) No. of responses = 49 (80.33%)



Legend

Question text




n=No. of responses av.=Mean md=Median dev.=Std. Dev. ab.=Abstention



Description of quality symbol

Mean value is below the quality guideline.

Mean is within the range of tolerance for the quality guideline.

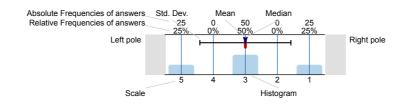


Empirical Finance (ECOM042) No. of responses = 6 (50%)



Legend

Question text




n=No. of responses av.=Mean md=Median dev.=Std. Dev. ab.=Abstention



Description of quality symbol

Mean value is below the quality guideline.

Mean is within the range of tolerance for the quality guideline.




Empirical Macroeconomics (ECOM056) No. of responses = 18 (85.71%)



Legend

Question text




n=No. of responses av.=Mean md=Median dev.=Std. Dev. ab.=Abstention



Description of quality symbol

Mean value is below the quality guideline.

Mean is within the range of tolerance for the quality guideline.

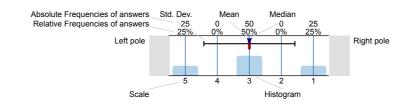


Eviews and Data Analysis for Research (ECOM094) No. of responses = 253 (45.42%)



Legend

Question text




n=No. of responses av.=Mean md=Median dev.=Std. Dev. ab.=Abstention



Description of quality symbol

Mean value is below the quality guideline.

Mean is within the range of tolerance for the quality guideline.



Financial Derivatives (ECOM026) No. of responses = 178 (54.1%)



Legend

Question text



n=No. of responses av.=Mean md=Median dev.=Std. Dev. ab.=Abstention



Description of quality symbol

Mean value is below the quality guideline.

Mean is within the range of tolerance for the quality guideline.




Financial Econometrics (ECOM025) No. of responses = 26 (74.29%)



Legend

Question text



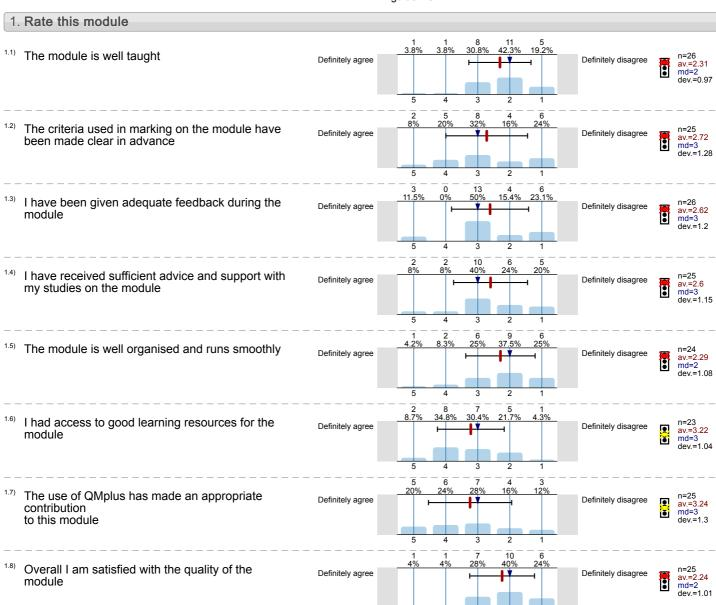
n=No. of responses av.=Mean md=Median dev.=Std. Dev. ab.=Abstention



Description of quality symbol

Mean value is below the quality guideline.

Mean is within the range of tolerance for the quality guideline.




International Finance (ECOM035) No. of responses = 88 (56.05%)



Legend

Question text




n=No. of responses av.=Mean md=Median dev.=Std. Dev. ab.=Abstention



Description of quality symbol

Mean value is below the quality guideline.

Mean is within the range of tolerance for the quality guideline.

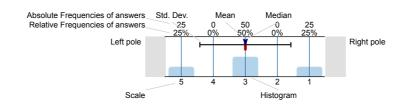


Islamic Finance in Practice (ECOM098) No. of responses = 7 (70%)



Legend

Question text




n=No. of responses av.=Mean md=Median dev.=Std. Dev. ab.=Abstention



Description of quality symbol

Mean value is below the quality guideline.

Mean is within the range of tolerance for the quality guideline.



Labour and Public Policy (ECOM028) No. of responses = 20 (83.33%)



Legend

Question text




n=No. of responses av.=Mean md=Median dev.=Std. Dev. ab.=Abstention



Description of quality symbol

- Mean value is below the quality guideline.
- Mean is within the range of tolerance for the quality guideline.
- Mean value is within the quality guideline.



Macroeconomics B (ECOM009) No. of responses = 21 (58.33%)



Legend

Question text




n=No. of responses av.=Mean md=Median dev.=Std. Dev. ab.=Abstention



Description of quality symbol

Mean value is below the quality guideline.

Mean is within the range of tolerance for the quality guideline.




Mergers and Acquisitions (ECOM095) No. of responses = 74 (74.75%)



Legend

Question text




n=No. of responses av.=Mean md=Median dev.=Std. Dev. ab.=Abstention



Description of quality symbol

Mean value is below the quality guideline.

Mean is within the range of tolerance for the quality guideline.

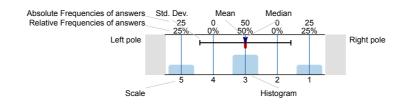


Microeconomics B (ECOM010) No. of responses = 26 (72.22%)



Legend

Question text




n=No. of responses av.=Mean md=Median dev.=Std. Dev. ab.=Abstention



Description of quality symbol

Mean value is below the quality guideline.

Mean is within the range of tolerance for the quality guideline.

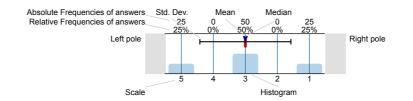


Portfolio Construction Theory (ECOM097) No. of responses = 35 (57.38%)



Legend

Question text



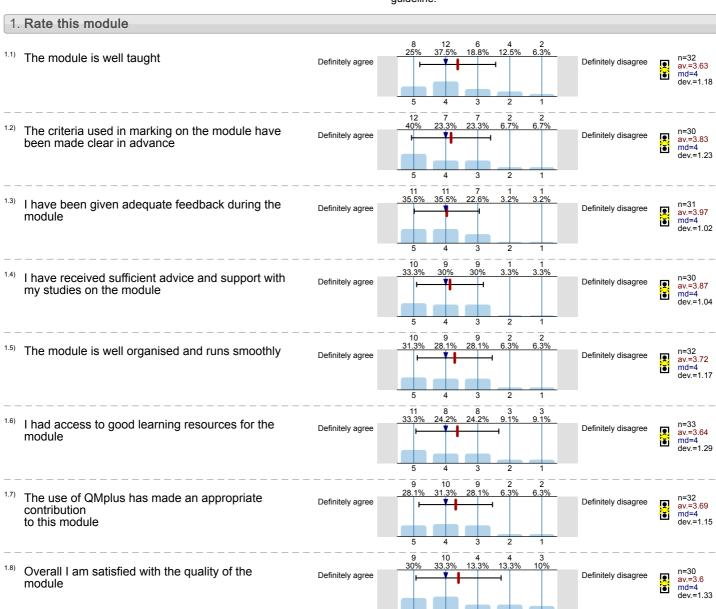
n=No. of responses av.=Mean md=Median dev.=Std. Dev. ab.=Abstention



Description of quality symbol

Mean value is below the quality guideline.

Mean is within the range of tolerance for the quality guideline.




Principles of Accounting (ECOM058) No. of responses = 98 (57.99%)



Legend

Question text




n=No. of responses av.=Mean md=Median dev.=Std. Dev. ab.=Abstention



Description of quality symbol

Mean value is below the quality guideline.

Mean is within the range of tolerance for the quality guideline.

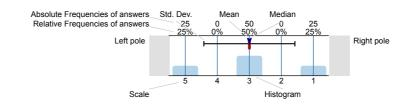


Risk Management for Banking (ECOM055) No. of responses = 164 (53.77%)



Legend

Question text




n=No. of responses av.=Mean md=Median dev.=Std. Dev. ab.=Abstention



Description of quality symbol

- Mean value is below the quality guideline.
- Mean is within the range of tolerance for the quality guideline.
- Mean value is within the quality guideline.

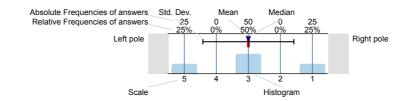


Strategic Asset Allocation (ECOM100) No. of responses = 18 (85.71%)



Legend

Question text




n=No. of responses av.=Mean md=Median dev.=Std. Dev. ab.=Abstention



Description of quality symbol

Mean value is below the quality guideline.

Mean is within the range of tolerance for the quality guideline.




Topics in Actuarial Finance and Insurance (ECOM078) No. of responses = 11 (100%)



Legend

Question text



n=No. of responses av.=Mean md=Median dev.=Std. Dev. ab.=Abstention



Description of quality symbol

Mean value is below the quality guideline.

Mean is within the range of tolerance for the quality guideline.

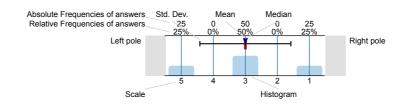


Valuation and Private Equity (ECOM077) No. of responses = 67 (45.58%)



Legend

Question text



n=No. of responses av.=Mean md=Median dev.=Std. Dev. ab.=Abstention



Description of quality symbol

Mean value is below the quality guideline.

Mean is within the range of tolerance for the quality guideline.

