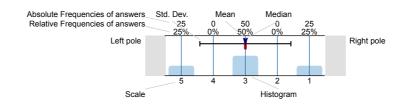
Cultural Legacies of the First World War (ESH7009) No. of responses = 6 (75%)



# Legend

Question text



n=No. of responses av.=Mean md=Median dev.=Std. Dev. ab.=Abstention



Description of quality symbol

Mean value is below the quality guideline.

Mean is within the range of tolerance for the quality guideline.

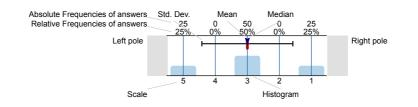


Literature, Science and Technology (ESH7022) No. of responses = 7 (87.5%)



# Legend

Question text



av.=Mean md=Median dev.=Std. Dev. ab.=Abstention

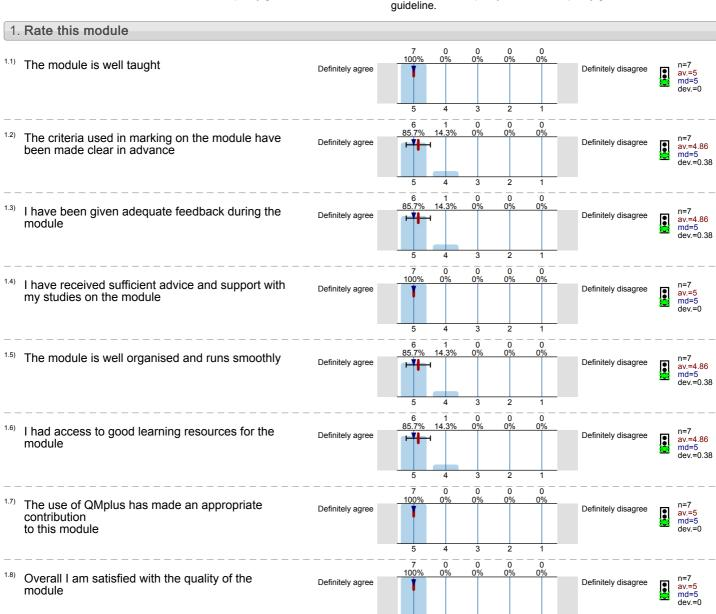
n=No. of responses

Quality index

Description of quality symbol

Mean value is below the quality guideline.

Mean is within the range of tolerance for the quality guideline.



Researching Modern Culture (ESH7036) No. of responses = 16 (61.54%)



# Legend

Question text




n=No. of responses av.=Mean md=Median dev.=Std. Dev. ab.=Abstention



Description of quality symbol

Mean value is below the quality guideline.

Mean is within the range of tolerance for the quality guideline.



The state of the Novel (ESH7010) No. of responses = 10 (66.67%)



# Legend

Question text




n=No. of responses av.=Mean md=Median dev.=Std. Dev. ab.=Abstention



Description of quality symbol

Mean value is below the quality guideline.

Mean is within the range of tolerance for the quality guideline.



Victorian Print Culture (ESH7011) No. of responses = 2 (66.67%)



# Legend

Question text




n=No. of responses av.=Mean md=Median dev.=Std. Dev. ab.=Abstention



Description of quality symbol

Mean value is below the quality guideline.

Mean is within the range of tolerance for the quality guideline.



Writing the East End (ESH7038) No. of responses = 8 (88.89%)



# Legend

Question text



n=No. of responses av.=Mean md=Median dev.=Std. Dev. ab.=Abstention



Description of quality symbol

Mean value is below the quality guideline.

Mean is within the range of tolerance for the quality guideline.

