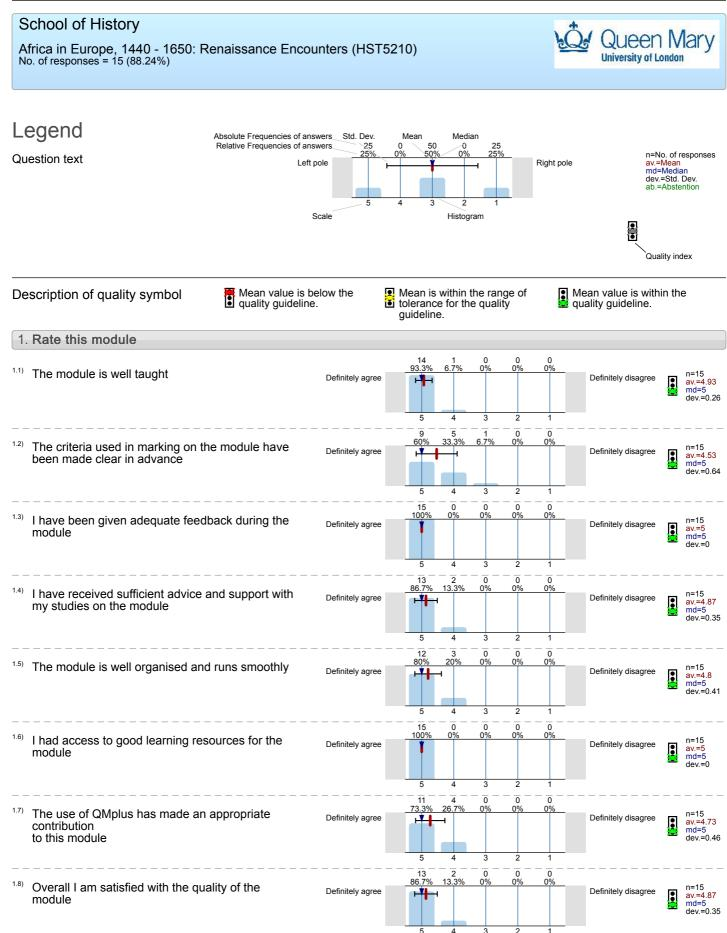
A Century of Extremes: Germany 1890 - 1990 (HST5324) () No. of responses = 70 (%)

Legend Question text	Absolute Frequencies of ar Relative Frequencies of ar Lef		Mean 0 50 0% 50%	Median 0 25 0% 250	%	ht pole	av.= md= dev.:	o. of respons Mean Median =Std. Dev.	ses
		Scale 5	4 3	2 1 Histogram				Abstention lity index	
Description of quality symbol	Mean value is l quality guidelin	below the e.	Mean is tolerance guideline	within the ran e for the qual e.	nge of lity	🌒 Mea	an value is with lity guideline.	in the	
1. Rate this module									
^{1.1)} The module is well taught		Definitely agree	27 40.3%	33 6 49.3% 9%	1.5% 0	0 %	Definitely disagree	n=67 av.=4. md=4 dev.=0	.28 1
 ^{1.2)} The criteria used in marking on been made clear in advance 	the module have	Definitely agree	17 25.8%	37 11 56.1% 16.7%	1 1.5% 0	0	Definitely disagree	n=66 av.=4. md=4 dev.=(1.06 1
^{1.3)} I have been given adequate fea module	edback during the	Definitely agree	12 18.8%	28 23 43.8% 35.9%		0		n=64 av.=3. md=4 dev.=0	3.8 1
^{1.4)} I have received sufficient advic my studies on the module	e and support with	Definitely agree	2		1 1.5% 0	0		n=68 av.=4. md=4 dev.=0	1.09 1
^{1.5)} The module is well organised a	and runs smoothly	Definitely agree	29 43.9%	47% 7.6%				n=66 av.=4. md=4 dev.=0	1.33 1
^{1.6)} I had access to good learning r module	esources for the	Definitely agree	38 55.9%	23 4 33.8% 5.9%		1 5%	Definitely disagree	n=68 av.=4. md=5 dev.=0	1.4 5
^{1.7)} The use of QMplus has made a contribution to this module	an appropriate	Definitely agree		$ \begin{array}{c} 24 & -4 \\ 38.1\% & 6.3\% \\ 4 & 3 \end{array} $	3 4.8% 0	0		n=63 av.=4. md=5 dev.=0	.35 5
^{1.8)} Overall I am satisfied with the o module	quality of the	Definitely agree		28 3 41.8% 4.5% 4.5%	4 6% C	0		n=67 av.=4. md=4 dev.=(k.31 1



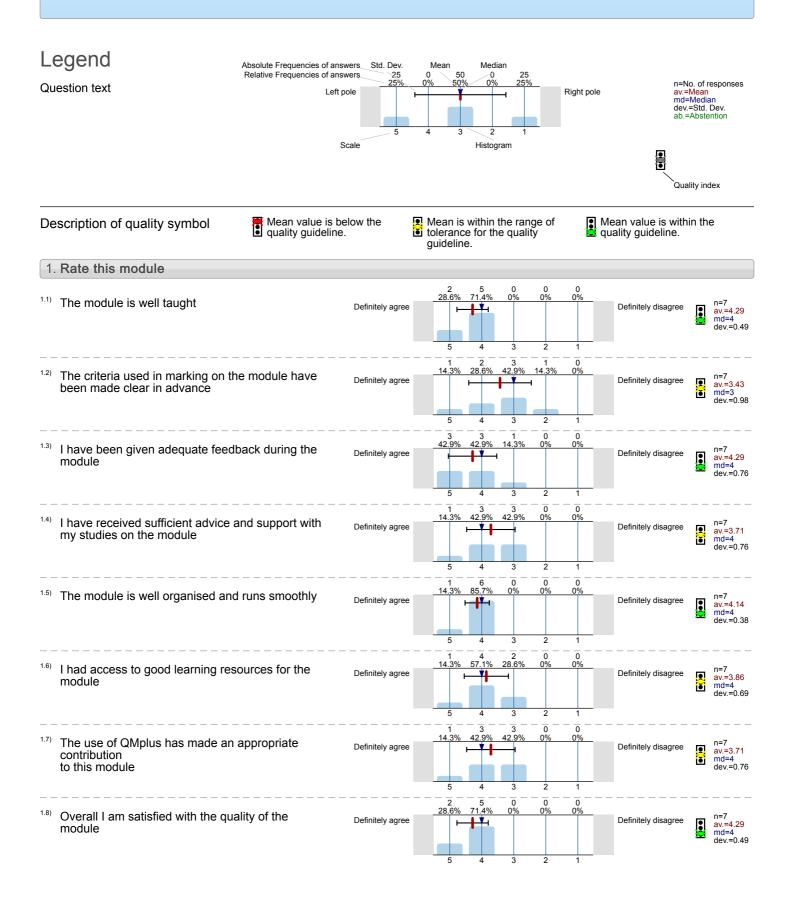
Britain and Europe 1945-1973 (HST5304) () No. of responses = 42 (%)

Legend Question text	Absolute Frequencies of ar Relative Frequencies of ar Lef		Mean Medi 0 50 0% 0% 50% 0% 4 3 2 Histog	25 25% 	Right pole	av.= md= dev.:	o. of responses Median ⊷Std. Dev. Abstention
						_	ity index
Description of quality symbol	Mean value is l	pelow the e.	Mean is within tolerance for th guideline.	the range of e quality	💽 Me	ean value is withi ality guideline.	n the
1. Rate this module							
^{1.1)} The module is well taught		Definitely agree	28 12 70% 30%	0 0 0% 0% 3 2	0 0%	Definitely disagree	n=40 av.=4.7 md=5 dev.=0.46
^{1.2)} The criteria used in marking been made clear in advance	on the module have	Definitely agree	19 18 46.3% 43.9% 5 4	3 2 3 2 3 2	- <u>0</u> 0% 1	Definitely disagree	n=41 av.=4.34 md=4 dev.=0.73
^{1.3)} I have been given adequate module	feedback during the	Definitely agree	17 15 41.5% 36.6%	8 1 19.5% 2.4% H 3 2		Definitely disagree	n=41 av.=4.17 md=4 dev.=0.83
^{1.4)} I have received sufficient ad my studies on the module	vice and support with	Definitely agree	22 14 53.7% 34.1%	4 1 9.8% 2.4% 3 2		Definitely disagree	n=41 av.=4.39 md=5 dev.=0.77
^{1.5)} The module is well organised	d and runs smoothly	Definitely agree	30 73.2% 22% 5 4	2 0 4.9% 0% 3 2	 0% 1	Definitely disagree	n=41 av.=4.68 md=5 dev.=0.57
^{1.6)} I had access to good learnin module	g resources for the	Definitely agree	23 14 59% 35.9%	1 2.6% 2.6% 3 2	 0% 1	Definitely disagree	n=39 av.=4.51 md=5 dev.=0.68
^{1.7)} The use of QMplus has mad contribution to this module	e an appropriate	Definitely agree	15 37.5% 47.5% 5 4		<u> 1 </u>	Definitely disagree	n=40 av.=4.18 md=4 dev.=0.84
^{1.8)} Overall I am satisfied with th module	e quality of the	Definitely agree	27 67.5% 30%	1 2.5% 0% 3 2		Definitely disagree	n=40 av.=4.65 md=5 dev.=0.53

School of History

Conquests and Settlements: England 987-1135 (HST5108) No. of responses = 7 (63.64%)



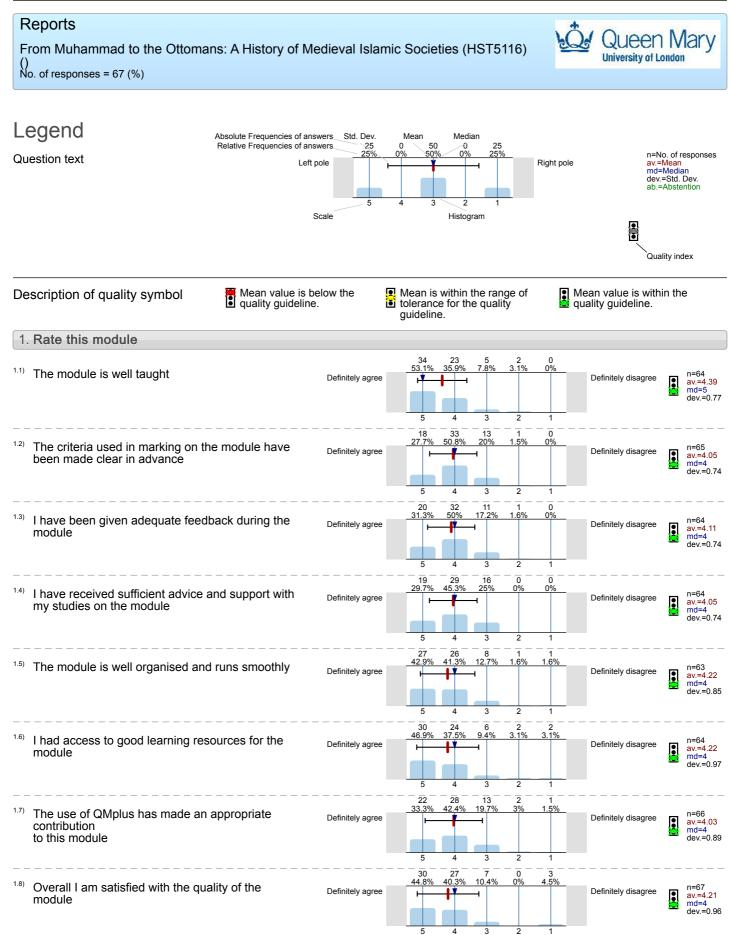


School of History

Early Modern Art in the Twentieth Century, 1900-1950 (HST5309) No. of responses = 15 (71.43%)



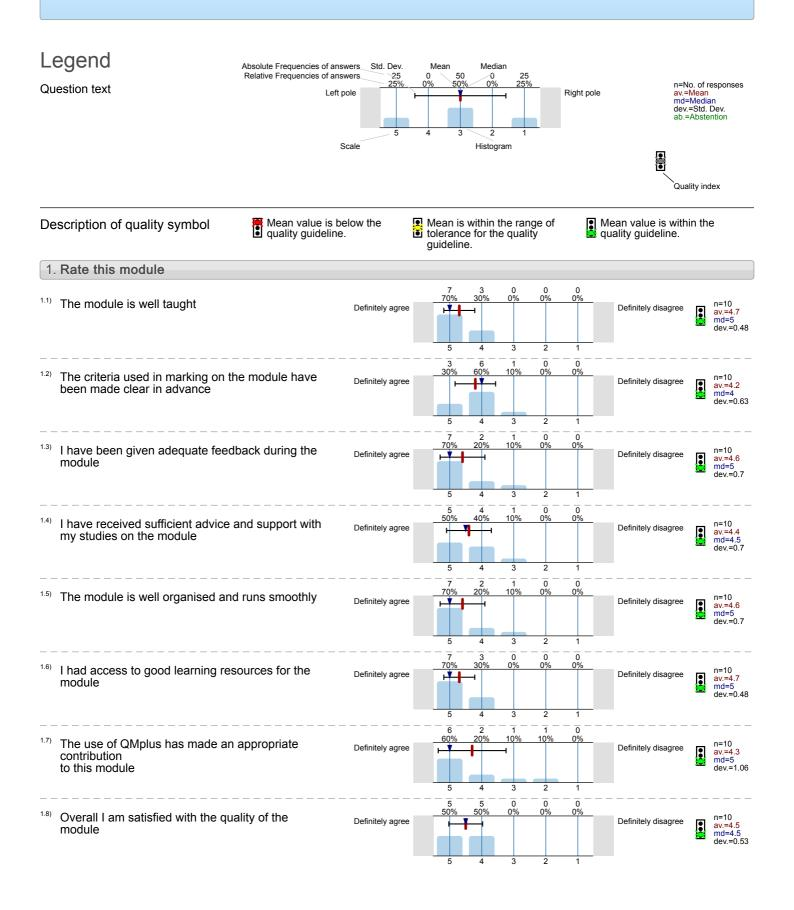
Legend Question text			Mean Media 0 50 0% 4 3 2 Histog	25 25%	Right pole	av.= mdd= dev: ab.=	o, of responses Median Std. Dev. Abstention
Description of quality symbol	Mean value is t quality guideling	pelow the e.	Mean is within to tolerance for the guideline.	the range of e quality	I M	ean value is withi Jality guideline.	n the
1. Rate this module							
^{1.1)} The module is well taught		Definitely agree	11 4 73.3% 26.7%	0 0 0 0 0 0 0 0 0 0 0 0 0 0 0 0 0 0 0 0	00%	Definitely disagree	n=15 av.=4.73 md=5 dev.=0.46
 ^{1.2)} The criteria used in marking on th been made clear in advance 	e module have	Definitely agree	10 4 66.7% 26.7%	- <u>1</u> 0 6.7% 0%		Definitely disagree	n=15 av.=4.6 md=5 dev.=0.63
^{1.3)} I have been given adequate feedb module	back during the	Definitely agree	9 60% 20% 5 4	2 1 13.3% 6.7% H 3 2		Definitely disagree	n=15 av.=4.33 md=5 dev.=0.98
 ^{1.4)} I have received sufficient advice a my studies on the module 	ind support with	Definitely agree	9 60% 40% 1 5 4		0 0% 1	Definitely disagree	n=15 av.=4.6 md=5 dev.=0.51
^{1.5)} The module is well organised and	runs smoothly	Definitely agree	12 3 80% 20%		0 0%	Definitely disagree	n=15 av.=4.8 md=5 dev.=0.41
^{1.6)} I had access to good learning reso module	ources for the	Definitely agree	10 5 66.7% 33.3%		0 0% 1	Definitely disagree	n=15 av.=4.67 md=5 dev.=0.49
^{1.7)} The use of QMplus has made an contribution to this module	appropriate	Definitely agree	11 2 73.3% 13.3% 5 4	$ \begin{array}{c ccccccccccccccccccccccccccccccccccc$	1 6.7% 1	Definitely disagree	n=15 av.=4.47 md=5 dev.=1.13
^{1.8)} Overall I am satisfied with the qua module	lity of the	Definitely agree	12 3 80% 20%			Definitely disagree	n=15 av.=4.8 md=5 dev.=0.41

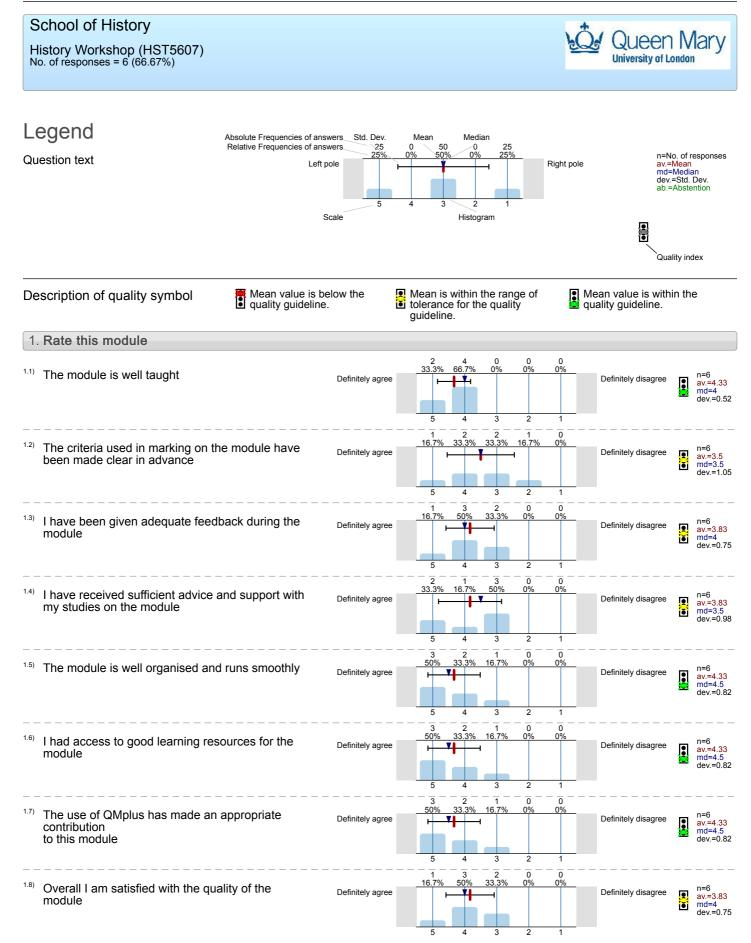


School of History

From Napoleon to Berlusconi: Italy, 1796 -1996 (HST5326) No. of responses = 10 (100%)







Knighthood & Chivalry in the Middle Ages (HST5118) () No. of responses = 33 (%)

Legend Question text			Mean 0 50 50% 4 3	Median 0% 25% 25% 25% 2 Histogram	Right pole	av- md dev ab.:	Io. of responses Mean =Median =Std. Dev. =Abstention
Description of quality symbol	Mean value is b quality guideline	elow the	 Mean is wi tolerance f guideline. 	thin the range or the quality	of 🚺	Mean value is with quality guideline.	in the
1. Rate this module							
^{1.1)} The module is well taught		Definitely agree	²¹ 63.6% 24	4.2% 9.1% (0 1 0% 3% 2 1	Definitely disagree	n=33 av.=4.45 md=5 dev.=0.9
 ^{1.2)} The criteria used in marking on th been made clear in advance 	e module have	Definitely agree		17 7 1.5% 21.2% (0 1 0% 3% 2 1	Definitely disagree	n=33 av.=3.94 md=4 dev.=0.86
^{1.3)} I have been given adequate feedb module	back during the	Definitely agree	21.9% 2 5		0 - 1 0% 3.1% 2 1	Definitely disagree	n=32 av.=3.63 md=3 dev.=0.94
 ^{1.4)} I have received sufficient advice a my studies on the module 	and support with	Definitely agree	27.3% 45 27.3% 45	5.5% 24.2% 3	1 0 3% 0% 2 1	Definitely disagree	n=33 av.=3.97 md=4 dev.=0.81
^{1.5)} The module is well organised and	runs smoothly	Definitely agree			1 0 3% 0% 2 1	Definitely disagree	n=33 av.=4.42 md=5 dev.=0.83
^{1.6)} I had access to good learning reso module	ources for the	Definitely agree		11 6 3.3% 18.2% 6 4 3	2 0 1% 0% 2 1	Definitely disagree	n=33 av.=4.12 md=4 dev.=0.93
^{1.7)} The use of QMplus has made an a contribution to this module	appropriate	Definitely agree	<u>9</u> <u>27.3%</u> <u>27</u> <u>5</u>		7 0	Definitely disagree	n=33 av.=3.61 md=4 dev.=1.12
^{1.8)} Overall I am satisfied with the qua module	ality of the	Definitely agree	20 60.6% 27 5	7.3% 6.1% 6	2 0 1% 0% 2 1	Definitely disagree	n=33 av.=4.42 md=5 dev.=0.87

School of History Queen Mary Latin for Medievalists 1 (HST5605) University of London No. of responses = 17 (77.27%) Legend Absolute Frequencies of answers Std. Dev Mear Median Relative Frequencies of answers _0 0% n n=No. of responses Question text Left pole Right pole av.=Mean md=Median dev.=Std. Dev. ab.=Abstention 5 Scale Histogram Quality index Description of quality symbol Mean value is below the Mean is within the range of Mean value is within the quality guideline. tolerance for the quality quality guideline. guideline. 1. Rate this module 3 18.8% 0 0% 37.5% ^{1.1)} The module is well taught n=16 av.=3.94 md=4 dev.=1.12 Definitely agree Definitely disagree Õ 5 3 2 6 Δ ٥ Δ .5% 37.5% 25% 1.2) The criteria used in marking on the module have n=16 Definitely agree av.=3.88 md=4 dev.=1.09 Definitely disagree ۲ been made clear in advance ٥ 5 3 2 10 0 0 6 35.3% 1.3) 58.8% 5.9% 0% 0% n=17 av.=4.53 md=5 dev.=0.62 I have been given adequate feedback during the Definitely agree Definitely disagree T • module 5 6 35.3% 3 Π 17.6% 5 4 . 1.2% 1.4) I have received sufficient advice and support with n=17 av.=4.12 md=4 dev.=0.93 Definitely agree Definitely disagree . my studies on the module 5 2 0 8 50% 18.8% 6.3% 0% 25% ^{1.5)} The module is well organised and runs smoothly n=16 av.=3.94 md=4 dev.=0.85 Definitely agree Definitely disagree Õ 5 Δ 3 2 6 3 0 33 6.7% 1.6) 40% .3% 20% 0% I had access to good learning resources for the n=15 Definitely agree Definitely disagree av.=4 md=4 dev.=1.13 • module 5 4 3 5 4 0 18.8% 31 25% .3% 25% 0 1.7) The use of QMplus has made an appropriate n=16 Definitely agree Definitely disagree ۲ av.=3.44 md=3 dev.=1.15 contribution Õ to this module 5 3 2 3 0 0 6 6 40% 40% 20% 0% 0% 1.8) n=15 av.=4.2 md=4 dev.=0.77 Overall I am satisfied with the quality of the Definitely agree Definitely disagree • module

Madness and Medicine in Modern Britain (HST5314) () No. of responses = 49 (%)

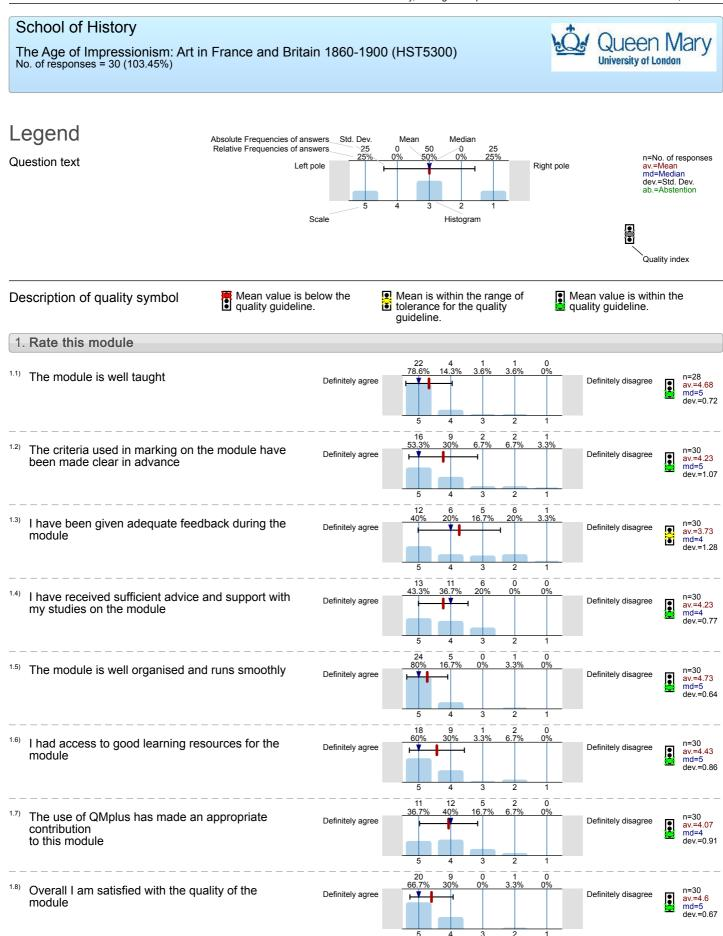
Legend Question text	Absolute Frequencies of ar Relative Frequencies of ar Lef	t pole	Mean Med 0 50 00 0% 50% 0% 4 3 2	25 25%	Right pole	av.=I md= dev.=	o. of responses Vecan Median -Std. Dev. Abstention
		Scale	Histo	gram		Qual	ity index
Description of quality symbol	Mean value is l quality guidelin	below the e.	 Mean is within tolerance for the guideline. 	the range of ne quality	💽 M	ean value is withi ality guideline.	n the
1. Rate this module							
^{1.1)} The module is well taught		Definitely agree	37 10 75.5% 20.4%	2 0 4.1% 0%	0 0%	Definitely disagree	n=49 av.=4.71 md=5 dev.=0.54
^{1.2)} The criteria used in marking o been made clear in advance	on the module have	Definitely agree	21 14 44.7% 29.8%	10 2 21.3% 4.3%		Definitely disagree	n=47 av.=4.15 md=4 dev.=0.91
^{1.3)} I have been given adequate fe module	eedback during the	Definitely agree	18 38.3% 14.9% 5 4	16 34% 10.6%	1 2.1%	Definitely disagree	n=47 av.=3.77 md=4 dev.=1.15
^{1.4)} I have received sufficient advi my studies on the module	ice and support with	Definitely agree	29 14 59.2% 28.6%	5 10.2% 2% 3 2		Definitely disagree	n=49 av.=4.45 md=5 dev.=0.77
^{1.5)} The module is well organised	and runs smoothly	Definitely agree	32 11 66.7% 22.9%	<u>5</u> <u>0</u>		Definitely disagree	n=48 av.=4.56 md=5 dev.=0.68
 ^{1.6)} I had access to good learning module 	resources for the	Definitely agree	37 10 75.5% 20.4%	2 0 4.1% 0% 3 2		Definitely disagree	n=49 av.=4.71 md=5 dev.=0.54
^{1.7)} The use of QMplus has made contribution to this module	an appropriate	Definitely agree	34 12 70.8% 25%	<u>-</u> <u>2</u> - <u>0</u> <u>4.2% 0%</u> <u>3</u> 2	0% 1	Definitely disagree	n=48 av.=4.67 md=5 dev.=0.56
^{1.8)} Overall I am satisfied with the module	quality of the	Definitely agree	36 11 73.5% 22.4% 5 4	2 0 4.1% 0% 3 2		Definitely disagree	n=49 av.=4.69 md=5 dev.=0.55

Race in the United States: Slavery To Civil Rights (HST5317) () No. of responses = 58 (%)

Legend Question text	Absolute Frequencies of ar Relative Frequencies of ar Left		Mean Medi 0 50 0 0% 50% 0% 4 3 2 Histog	25 25%	Right pole	av= md= dev: ab.=	o. of responses Mean Median ≂Std. Dev. Abstention
Description of quality symbol	Mean value is l guality guidelin	below the e.	Mean is within tolerance for th guideline.		M	lean value is withi uality guideline.	in the
1. Rate this module							
^{1.1)} The module is well taught		Definitely agree	29 18 50% 31%	8 3 13.8% 5.2% H	00%	Definitely disagree	n=58 av.=4.26 md=4.5 dev.=0.89
^{1.2)} The criteria used in marking been made clear in advance	on the module have	Definitely agree	16 30 28.1% 52.6% 5 4	$-\frac{7}{7}$ $-\frac{4}{4}$ $-\frac{12.3\%}{7\%}$ $-\frac{7\%}{7\%}$ $-\frac{12.3\%}{3}$ $-\frac{7\%}{2}$		Definitely disagree	n=57 av.=4.02 md=4 dev.=0.83
^{1.3)} I have been given adequate a module	feedback during the	Definitely agree	7 20 12.1% 34.5% 5 4	19 8 32.8% 13.8% 32.8% 13.8%	4 6.9% 1	Definitely disagree	■ n=58 av.=3.31 ■ md=3 dev.=1.08
^{1.4)} I have received sufficient adv my studies on the module	rice and support with	Definitely agree	9 27 15.5% 46.6% 5 4	15 25.9% 10.3% 3 2	1 1.7% 1.7%	Definitely disagree	n=58 av.=3.64 md=4 dev.=0.93
^{1.5)} The module is well organised	and runs smoothly	Definitely agree	29 17 50% 29.3%	7 4 12.1% 6.9% 	1 1.7% 1.7%	Definitely disagree	n=58 av.=4.19 md=4.5 dev.=1.02
^{1.6)} I had access to good learning module	g resources for the	Definitely agree	26 25 45.6% 43.9%	4 1 7% 1.8% 1 3 2	1 1.8% 1.8%	Definitely disagree	n=57 av.=4.3 md=4 dev.=0.82
^{1.7)} The use of QMplus has made contribution to this module	e an appropriate	Definitely agree	22 21 38.6% 36.8%	10 2 17.5% 3.5% 3.5%	2 3.5% 1	Definitely disagree	n=57 av.=4.04 md=4 dev.=1.02
^{1.8)} Overall I am satisfied with the module	e quality of the	Definitely agree	22 37.9% 37.9% 5 4	7 6 12.1% 10.3% 3 2	1	Definitely disagree	n=58 av.=4 md=4 dev.=1.04

Scandal and Corruption in American Politics (HST5348) () No. of responses = 69 (%)

Legend Question text	Absolute Frequencies of ar Relative Frequencies of ar Lef		Mean 0 50 0% 50% 4 3	Median 0 25 0% 259 259 259 2 1 Histogram		ht pole	av.=1 md= dev.= ab.=,	o. of responses Median Std. Dev. Abstention
							Qual	ity index
Description of quality symbol	Mean value is l quality guidelin	below the e.	Mean is v tolerance guideline	within the ran for the quali	ige of ty	Mea 🖸 Mea	n value is withi ity guideline.	n the
1. Rate this module								
^{1.1)} The module is well taught		Definitely agree	43 62.3%	20 4 29% 5.8%	2.9% 0) % []	Definitely disagree	n=69 av.=4.51 md=5 dev.=0.74
^{1.2)} The criteria used in marking c been made clear in advance	on the module have	Definitely agree		4 3	<u>1</u> <u>0</u> <u>1.4%</u> <u>0</u>) %	- — — — — — — — — — — — — — — — — — — —	n=69 av.=4.33 md=4 dev.=0.74
^{1.3)} I have been given adequate for module	eedback during the	Definitely agree	36 52.2%	25 8 8 8 8 8 8 8 8 8 8 8 8 8 8 8 8 8 8 8	0% 0	о % 	- — — — — — — — — — — — — — — — — — — —	n=69 av.=4.41 md=5 dev.=0.69
^{1.4)} I have received sufficient advi my studies on the module	ice and support with	Definitely agree	38 55.9%	23 7 33.8% 10.3%	0% 0	0 — — — — — — — — — — — — — — — — — — —	Definitely disagree	n=68 av.=4.46 md=5 dev.=0.68
^{1.5)} The module is well organised	and runs smoothly	Definitely agree	40 58%	20 7 29% 10.1%		5 — — — — — — — — — — — — — — — — — — —	Definitely disagree	n=69 av.=4.42 md=5 dev.=0.79
^{1.6)} I had access to good learning module	resources for the	Definitely agree	31 45.6%	24 12 35.3% 17.6%		1 5% [Definitely disagree	n=68 av.=4.24 md=4 dev.=0.85
 ^{1.7)} The use of QMplus has made contribution to this module 	e an appropriate	Definitely agree	39 56.5% 5	13 13 18.8% 18.8%	2.9% 2.9	2 — — — — — — — — — — — — — — — — — — —	Definitely disagree	n=69 av.=4.23 md=5 dev.=1.05
^{1.8)} Overall I am satisfied with the module	quality of the	Definitely agree	40 58%	20 5 29% 7.2%		1 4% E	- — — — — — — — — — — — — — — — — — — —	n=69 av.=4.38 md=5 dev.=0.91



Reports Queen Mary The American Century: The History of the United States, 1900-2000 (HST5350) () University of London No. of responses = 63 (%) Legend Absolute Frequencies of answers Std. Dev Mear Median Relative Frequencies of answers _0 0% n 50 n=No. of responses Question text Left pole Right pole av.=Mean md=Median dev.=Std. Dev. ab.=Abstention 5 Scale Histogram Quality index Description of quality symbol Mean value is below the Mean is within the range of Mean value is within the quality guideline. tolerance for the quality quality guideline. guideline. 1. Rate this module 33 ^{1.1)} The module is well taught 54.1 n=61 av.=4.44 md=5 dev.=0.76 Definitely agree Å Definitely disagree • 5 3 2 12 28 16 л 19. 26.2% 45 6 1.6% 1.2) The criteria used in marking on the module have n=61 Definitely agree av.=3.75 md=4 dev.=0.91 Definitely disagree ۲ been made clear in advance ē 5 3 2 19 30 0 8 4 1.3) 31.1% 49.2% 13.1% 6.6% 0% n=61 av.=4.05 md=4 dev.=0.85 I have been given adequate feedback during the Definitely agree Definitely disagree • module Δ 3 25 40.3% 17 16 Δ Π 27.4% 25.8% 6 1.4) I have received sufficient advice and support with n=62 av.=3.89 md=4 dev.=0.89 Definitely agree ٧I Definitely disagree e my studies on the module Õ 5 2 30 23 0 6 50% 38.3% 10% 0% 1.7% ^{1.5)} The module is well organised and runs smoothly n=60 av.=4.35 md=4.5 dev.=0.8 Definitely agree VI. Definitely disagree н • 3 5 Δ 2 22 35.5% 25 10 5 0 40.3% 1.6) 16.1% 0% I had access to good learning resources for the n=62 Definitely agree Definitely disagree av.=4.08 md=4 dev.=0.95 : module 5 18 25 12 4 0 30.5% 42 20.3% 6 4% 0 1.7) The use of QMplus has made an appropriate n=59 Definitely agree Definitely disagree ۲ av.=3.97 md=4 dev.=0.89 contribution ē to this module 5 3 2 0 27 26 6 1 43.3% 1.7% 45% 10% 0% 1.8) n=60 av.=4.3 md=4 dev.=0.79 Overall I am satisfied with the quality of the Definitely agree Definitely disagree • module

3

2