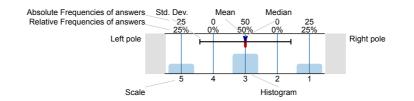
"'An Excess of Colonialism': Empire, Race and Violence" (HST6356) No. of responses = 18 (90%)



Legend


Question text



n=No. of responses av.=Mean md=Median dev.=Std. Dev. ab.=Abstention



- Mean value is below the quality guideline.
- Mean is within the range of tolerance for the quality guideline.
- Mean value is within the quality guideline.

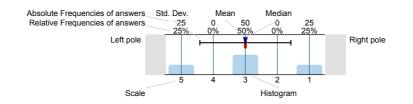


Behind Closed Doors: Houses, Interiors and Domestic Life, c. 1660-c1830 (HST6209) No. of responses = 11 (73.33%)



Legend

Question text



n=No. of responses av.=Mean md=Median dev.=Std. Dev. ab.=Abstention



- Mean value is below the quality guideline.
- Mean is within the range of tolerance for the quality guideline.
- Mean value is within the quality guideline.



British Cinema and the Second World War: Propaganda, Myth and Memory (HST6342) No. of responses = 10 (76.92%)



Legend

Question text



n=No. of responses av.=Mean md=Median dev.=Std. Dev. ab.=Abstention



Description of quality symbol

Mean value is below the quality guideline.

Mean is within the range of tolerance for the quality guideline.

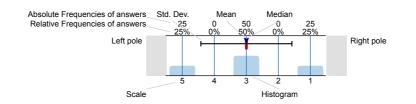


Challenging Europe¿s Political and Social Order: The 1848 Revolutions (HST6357) No. of responses = 7 (70%)



Legend


Question text



n=No. of responses av.=Mean md=Median dev.=Std. Dev. ab.=Abstention



- Mean value is below the quality guideline.
- Mean is within the range of tolerance for the quality guideline.
- Mean value is within the quality guideline.



Making Thatcher's Britain: The Thatcher Revolution, 1975-1997 (HST6344) No. of responses = 11 (78.57%)



Legend

Question text



n=No. of responses av.=Mean md=Median dev.=Std. Dev. ab.=Abstention



Description of quality symbol

Mean value is below the quality guideline.

Mean is within the range of tolerance for the quality guideline. Mean value is within the quality guideline.



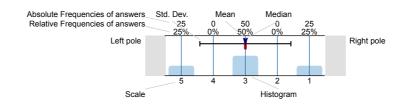
5

Modern Leviathan: The State in the Twentieth Century (HST6353) No. of responses = 10 (66.67%)



Legend

Question text



n=No. of responses av.=Mean md=Median dev.=Std. Dev. ab.=Abstention



Description of quality symbol

Mean value is below the quality guideline.

Mean is within the range of tolerance for the quality guideline.



Saladin, Richard the Lionheart & the Third Crusade (HST6108) No. of responses = 8 (100%)



Legend

Question text




n=No. of responses av.=Mean md=Median dev.=Std. Dev. ab.=Abstention



Description of quality symbol

Mean value is below the quality guideline.

Mean is within the range of tolerance for the quality guideline.



Slaves on Horses: State and Society under the Mamluks (HST6109) No. of responses = 10 (100%)



Legend

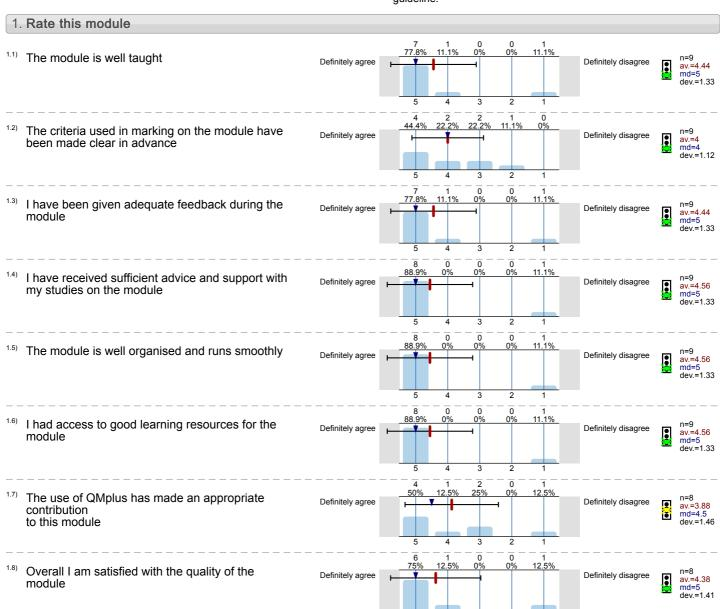
Question text



n=No. of responses av.=Mean md=Median dev.=Std. Dev. ab.=Abstention



- Mean value is below the quality guideline.
- Mean is within the range of tolerance for the quality guideline.
- Mean value is within the quality guideline.




The "Heart of Darkness "? Identity, Power, and Politics in the Congo c.1870-2010 (HST6343)
No. of responses = 13 (92.86%)



Legend

Question text



n=No. of responses av.=Mean md=Median dev.=Std. Dev. ab.=Abstention



Description of quality symbol

- Mean value is below the quality guideline.
- Mean is within the range of tolerance for the quality guideline.
- Mean value is within the quality guideline.



5

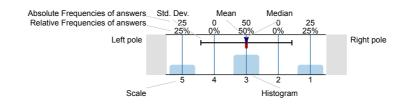
The Age of Emancipation: Slavery & Freedom in the Atlantic World, 1763-1896 (HST6351)



(HST6351) No. of responses = 14 (93.33%)

Legend

Question text



n=No. of responses av.=Mean md=Median dev.=Std. Dev. ab.=Abstention



Description of quality symbol

Mean value is below the quality guideline.

Mean is within the range of tolerance for the quality guideline.

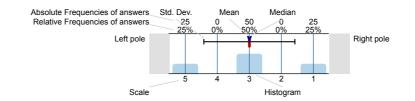


The Enthronement of Learning: Medieval Universities and their Legacy (HST6110) No. of responses = 11 (91.67%)



Legend

Question text




n=No. of responses av.=Mean md=Median dev.=Std. Dev. ab.=Abstention



Description of quality symbol

Mean value is below the quality guideline.

Mean is within the range of tolerance for the quality guideline.



Reports

The Germans and the Jews since 1871 (HST6329) () No. of responses = 19 (%)



Legend

Question text




n=No. of responses av.=Mean md=Median dev.=Std. Dev. ab.=Abstention



Description of quality symbol

Mean value is below the quality guideline.

Mean is within the range of tolerance for the quality guideline.



The Kennedy Years (I) and (II) (HST6310) No. of responses = 11 (78.57%)



Legend

Question text




n=No. of responses av.=Mean md=Median dev.=Std. Dev. ab.=Abstention



Description of quality symbol

Mean value is below the quality guideline.

Mean is within the range of tolerance for the quality guideline.



The Lives of Oscar Wilde (I) and (II) (HST6316) No. of responses = 8 (72.73%)



Legend

Question text




n=No. of responses av.=Mean md=Median dev.=Std. Dev. ab.=Abstention



Description of quality symbol

Mean value is below the quality guideline.

Mean is within the range of tolerance for the quality guideline.

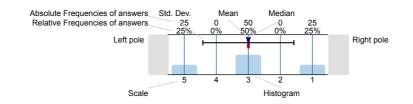


The Russian Revolution and Civil War 1917-21 (I) and (II) (HST6311) No. of responses = 7 (58.33%)



Legend

Question text



n=No. of responses av.=Mean md=Median dev.=Std. Dev. ab.=Abstention



Description of quality symbol

Mean value is below the quality guideline.

Mean is within the range of tolerance for the quality guideline.



Reports

The War on Terror (HST6350) () No. of responses = 25 (%)



Legend

Question text



n=No. of responses av.=Mean md=Median dev.=Std. Dev. ab.=Abstention



Description of quality symbol

Mean value is below the quality guideline.

Mean is within the range of tolerance for the quality guideline.

