

Conquests and Settlements: England 987-1135 (HST5108) No. of responses = 7 (70%)



Legend Question text			Mean Media 0 50 0 0% 50% 0% 4 3 2 Histogr	25 25% H	Right pole	av= md= dev: ab.=	o. of responses Mean Hedian =Std. Dev. Abstention
Description of quality symbol	Mean value is b quality guideline	pelow the e.	 Mean is within t tolerance for the guideline. 	he range of e quality	🚺 M	ean value is with uality guideline.	n the
1. Rate this module							
^{1.1)} The module is well taught		Definitely agree	5 4	0 0 0 0 0 0 0 0 0 0 0 0 0 0 0 0 0 0 0 0	00%	Definitely disagree	n=7 av.=4.71 md=5 dev.=0.49
^{1.2)} The criteria used in marking on the been made clear in advance	e module have	Definitely agree	$\frac{1}{2}\frac{1}{4}-$		0 0% 1	Definitely disagree	n=7 av.=4.14 md=4 dev.=0.69
^{1.3)} I have been given adequate feedb module	ack during the	Definitely agree	<u>6</u> 0 0 0 0 0 0 0 0 0 0 0 0 0 0 0 0 0 0 0	<u>14.3%</u> <u>0%</u> <u>3</u> 2	0 0%	Definitely disagree	n=7 av.=4.71 md=5 dev.=0.76
 ^{1.4)} I have received sufficient advice a my studies on the module 	nd support with	Definitely agree	57.1% 42.9%		0% 0%	Definitely disagree	n=7 av.=4.57 md=5 dev.=0.53
^{1.5)} The module is well organised and	runs smoothly	Definitely agree	1 6 14.3% 85.7% 5 4		0 0% 1	Definitely disagree	n=7 av.=4.14 md=4 dev.=0.38
^{1.6)} I had access to good learning reso module	ources for the	Definitely agree	2 5 28.6% 71.4%		0 0% 1	Definitely disagree	n=7 av.=4.29 md=4 dev.=0.49
 ^{1.7)} The use of QMplus has made an a contribution to this module 	appropriate	Definitely agree	28.6% 57.1% 5 4	<u>1</u> <u>0</u> <u>14.3%</u> <u>0%</u> <u>3</u> <u>2</u>	0 0% 1	Definitely disagree	n=7 av.=4.14 md=4 dev.=0.69
^{1.8)} Overall I am satisfied with the qua module	lity of the	— — — — — — — — — — — Definitely agree	2 28.6% 71.4% 5 4		0% 0%	Definitely disagree	n=7 av.=4.29 md=4 dev.=0.49

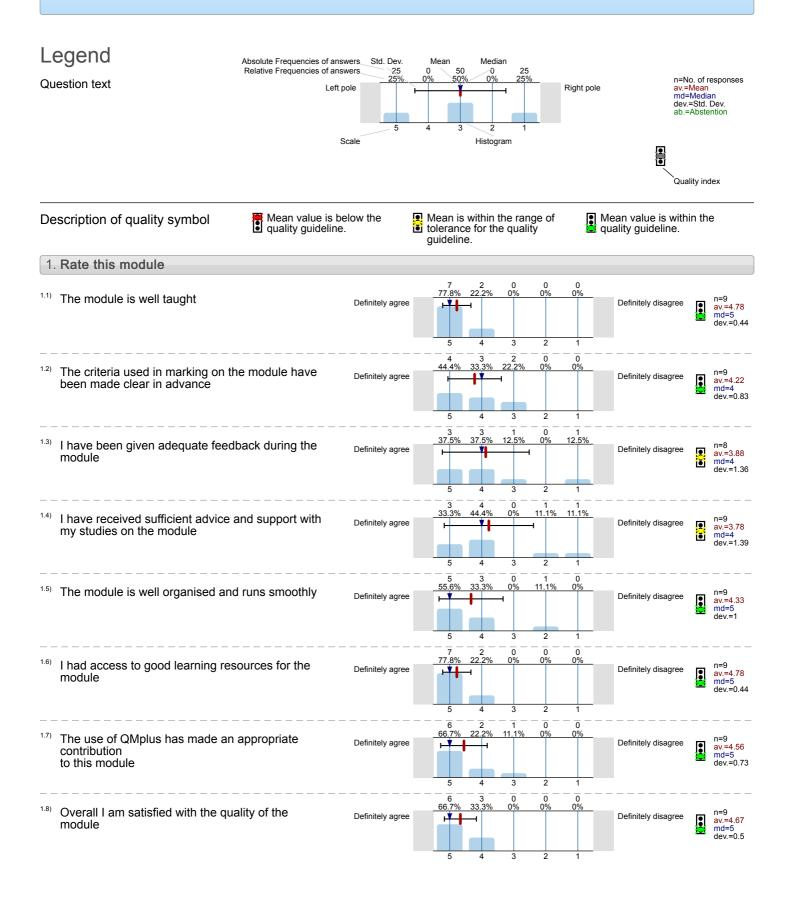
Contemporary Art and Society (HST5351) No. of responses = 32 (84.21%)



Legend Question text	Absolute Frequencies of ar Relative Frequencies of ar Lef		0 50 0% 50% 4 3	Median 0 25 0% 25% 25% 25% 1 1 1 1 1 1 1 1 1 1 1 1 1	Right pole	av.= md= dev. ab.=	o. of responses Mean Median =Std. Dev. Abstention
						Qua	lity index
Description of quality symbol	Mean value is guality guidelin	below the e.	Mean is wit tolerance fo guideline.	hin the rang or the qualit	ge of 🚺	Mean value is with quality guideline.	in the
1. Rate this module							
^{1.1)} The module is well taught		Definitely agree	87.1% 12 5	4 0 .9% 0%		Definitely disagree	n=31 av.=4.87 md=5 dev.=0.34
^{1.2)} The criteria used in marking on been made clear in advance	the module have	Definitely agree	28 90.3% 6.	2 1 5% 3.2%		Definitely disagree	n=31 av.=4.87 md=5 dev.=0.43
^{1.3)} I have been given adequate fee module	edback during the	Definitely agree		10 4 .3% 12.5%		Definitely disagree	n=32 av.=4.44 md=5 dev.=0.72
^{1.4)} I have received sufficient advic my studies on the module	e and support with	Definitely agree	27 84.4% 12	4 1 .5% 3.1%		Definitely disagree	n=32 av.=4.81 md=5 dev.=0.47
^{1.5)} The module is well organised a	nd runs smoothly	Definitely agree		4 3		Definitely disagree	n=32 av.=4.88 md=5 dev.=0.34
^{1.6)} I had access to good learning r module	esources for the	Definitely agree		7 2 3% 6.7%		Definitely disagree	n=30 av.=4.53 md=5 dev.=0.78
 ^{1.7)} The use of QMplus has made a contribution to this module 	an appropriate		20 62.5% 28	$ \begin{array}{cccccccccccccccccccccccccccccccccccc$	$ \begin{array}{cccccccccccccccccccccccccccccccccccc$	Definitely disagree	n=32 av.=4.53 md=5 dev.=0.67
^{1.8)} Overall I am satisfied with the o module	uality of the	Definitely agree		5 0 .1% 0%		Definitely disagree	n=31 av.=4.84 md=5 dev.=0.37

From Napoleon to Berlusconi: Italy, 1796 -1996 (HST5326) No. of responses = 9 (69.23%)



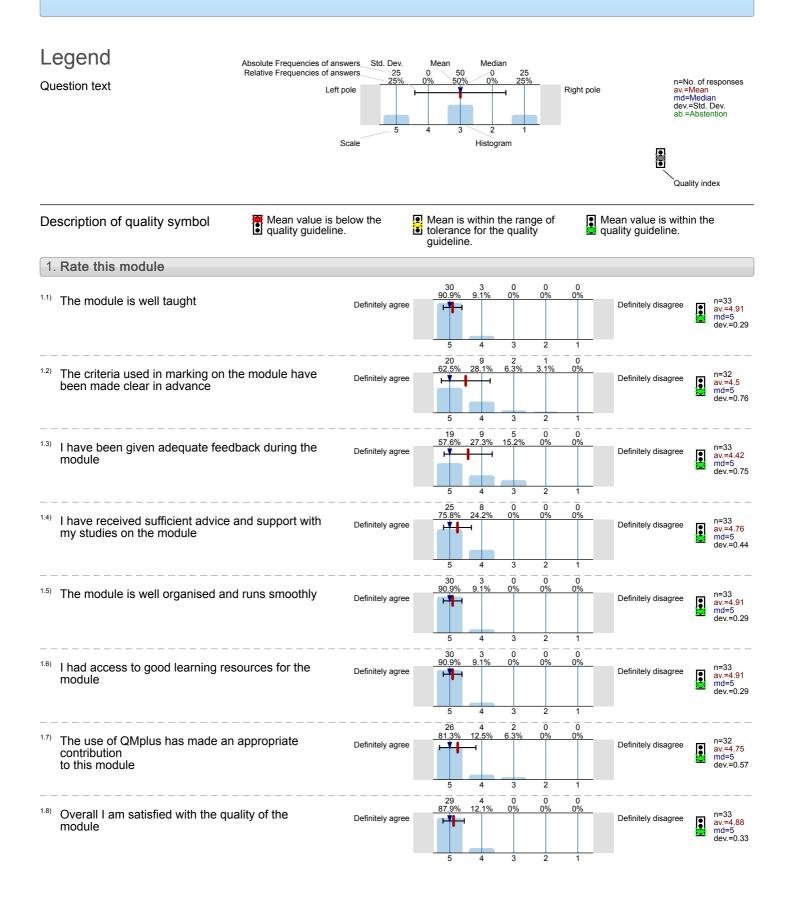


School of History Queen Mary From the Tsars to the Bolsheviks: Russia 1801-1921 (HST5327/01) University of London No. of responses = 18 (51.43%) Legend Absolute Frequencies of answers Std. Dev Mear Median Relative Frequencies of answers _0 0% n n=No. of responses Question text Left pole Right pole av.=Mean md=Median dev.=Std. Dev. ab.=Abstention Scale Histogram Quality index Description of quality symbol Mean value is below the Mean is within the range of Mean value is within the quality guideline. tolerance for the quality quality guideline. guideline. 1. Rate this module 2 I.1% 0 0% ^{1.1)} The module is well taught 44.4% n=18 av.=4.17 md=4 dev.=0.99 Definitely agree Definitely disagree • 3 2 5 6 ٥ 3 41 . 2% 17.6% 5.9% 35.3% 1.2) The criteria used in marking on the module have n=17 Definitely agree Definitely disagree av.=4.06 md=4 dev.=0.9 • been made clear in advance 3 2 5 6 9 0 1.3) 33.3% 50% 11.1% 0% 5.6% n=18 av.=4.06 md=4 dev.=1 I have been given adequate feedback during the Definitely agree Definitely disagree • module 6 0 38.9% 22.2% 33.3% 5.6% 1.4) I have received sufficient advice and support with n=18 av.=3.94 md=4 dev.=1.06 Definitely agree Definitely disagree . my studies on the module Õ 5 6 33.3% 27.8% 27.8% 5.6% 5.6% ^{1.5)} The module is well organised and runs smoothly n=18 Definitely agree Definitely disagree av.=3.78 md=4 dev.=1.17 Õ 5 Δ 3 2 6 22 22.2% 11.1% 33.3% 11.1% 1.6) .2% n=18 av.=3.11 md=3 dev.=1.23 I had access to good learning resources for the Definitely agree Definitely disagree module ē 2 2 3 5 6 11.1% 11 .1% 16.7% 27.8% 33.3% 1.7) The use of QMplus has made an appropriate n=18 Definitely agree Definitely disagree av.=2.39 md=2 dev.=1.38 contribution 0 to this module 5 4 3 6 6 0 33.3% 22.2% 11 33.3% .1% 0% 1.8) n=18 av.=3.89 md=4 dev.=1.02 Overall I am satisfied with the quality of the Definitely agree Definitely disagree module Õ

2

Japanese Film: History, Culture and Fantasy (HST5342/01) No. of responses = 33 (63.46%)





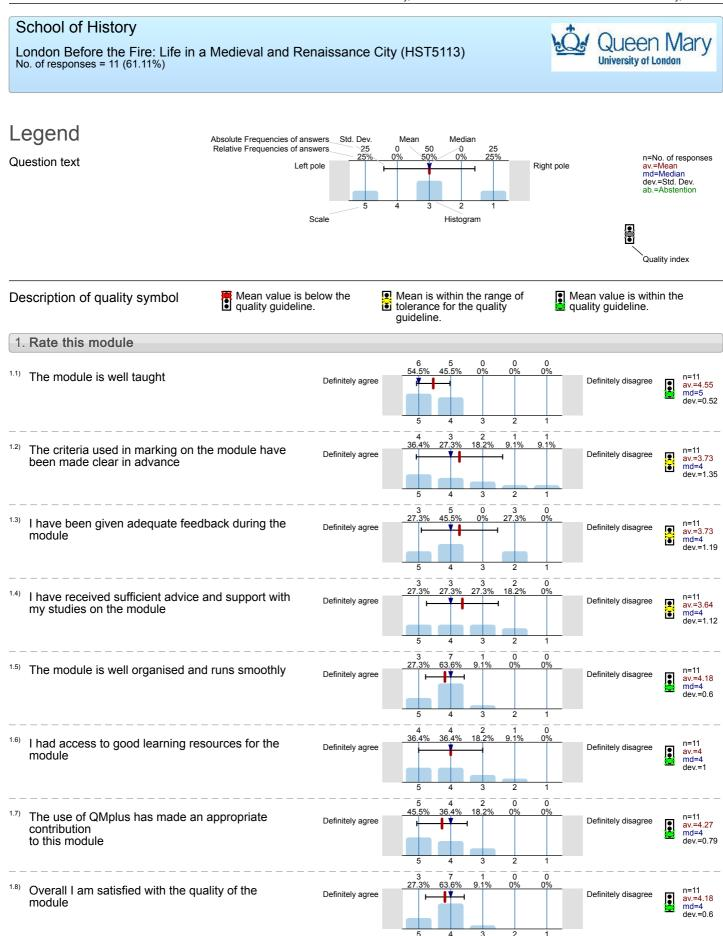
School of History, London and its Museums, HST5606/06

School of History

London and its Museums (HST5606/06) No. of responses = 59 (58.42%)

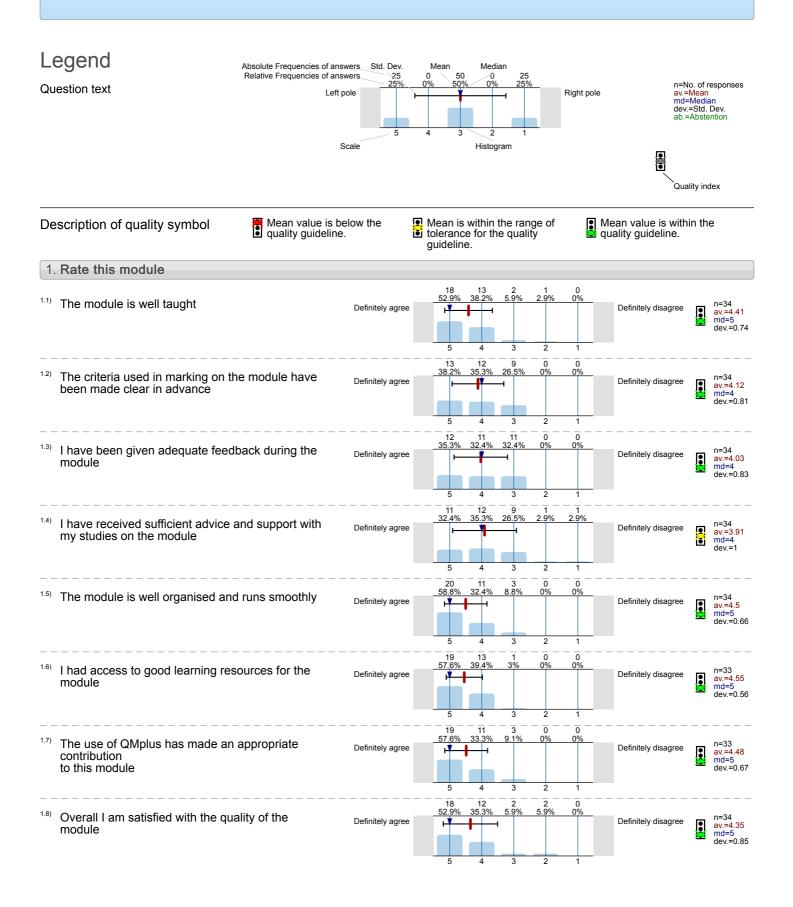


Legend Question text	Absolute Frequencies of ar Relative Frequencies of ar Lef		Mean Media 0 50% 0% 4 3 2 Histogr	25 25% H	Right pole	av.=I md= dev.=	o. of responses Vean Median ⊧Std. Dev. Abstention
						\backslash	ity index
Description of quality symbol	Mean value is l quality guidelin	below the e.	 Mean is within t tolerance for the guideline. 	he range of e quality	💽 Ma	ean value is withi iality guideline.	n the
1. Rate this module							
^{1.1)} The module is well taught		Definitely agree	30 26 52.6% 45.6%	1 0 1.8% 0%	0 0%	Definitely disagree	n=57 av.=4.51 md=5 dev.=0.54
^{1.2)} The criteria used in marking been made clear in advance	on the module have	Definitely agree	33 17 58.9% 30.4%	<u>4</u> <u>1</u> <u>7.1%</u> <u>1.8%</u> <u>3</u> 2	 1.8% 	Definitely disagree	n=56 av.=4.43 md=5 dev.=0.85
^{1.3)} I have been given adequate module	feedback during the	Definitely agree		10 3 16.9% 5.1% 1 3 2	 0% 1	Definitely disagree	n=59 av.=4.29 md=5 dev.=0.93
^{1.4)} I have received sufficient adv my studies on the module	vice and support with	Definitely agree		9 1 16.1% 1.8%	- <u>0</u> 0% 1	Definitely disagree	n=56 av.=4.38 md=5 dev.=0.82
^{1.5)} The module is well organised	and runs smoothly	Definitely agree	35 59.3% 32.2%	3 2	 	Definitely disagree	n=59 av.=4.51 md=5 dev.=0.65
^{1.6)} I had access to good learning module	g resources for the	Definitely agree	36 14 62.1% 24.1%	<u>8</u> <u>0</u> <u>13.8% 0%</u> <u>3</u> 2	- <u>0</u> 0% 1	Definitely disagree	n=58 av.=4.48 md=5 dev.=0.73
 ^{1.7)} The use of QMplus has made contribution to this module 	e an appropriate	Definitely agree		7 1 12.1% 1.7% 3 2	- <u>0</u>	Definitely disagree	n=58 av.=4.48 md=5 dev.=0.78
^{1.8)} Overall I am satisfied with the module	e quality of the	Definitely agree	33 17 56.9% 29.3%	6 2 10.3% 3.4% 3.4%		Definitely disagree	n=58 av.=4.4 md=5 dev.=0.82



London on Film: Representing the City in British and American Cinema (HST5608/01) No. of responses = 34 (77.27%)





School of History Mandela's World (HST5345/02 No. of responses = 18 (60%)	2)				Queen University of Lo	Mary
Legend Question text	Absolute Frequencies of an Relative Frequencies of an Lef		Mean Median 0, 50, 0, 25, 0, 50%, 0, 25% 4, 3, 2, 1 Histogram	Right pole	av.=N md=N dev.= ab.=A	. of responses lean Aedian Std. Dev. Jostention
Description of quality symbol	Mean value is quality guidelin	below the le.	 Mean is within the range of tolerance for the quality guideline. 	Mea quali	n value is withir ty guideline.	n the
1. Rate this module						
^{1.1)} The module is well taught		Definitely agree	$ \begin{array}{cccccccccccccccccccccccccccccccccccc$	0 0% 1	efinitely disagree	n=18 av.=3.83 md=4 dev.=0.62
^{1.2)} The criteria used in marking on been made clear in advance	the module have	Definitely agree	2 6 8 2 11.1% 33.3% 44.4% 11.1% 5 4 3 2	0 1	efinitely disagree	n=18 av.=3.44 md=3 dev.=0.86
^{1.3)} I have been given adequate fee module	edback during the	Definitely agree	$ \begin{array}{cccccccccccccccccccccccccccccccccccc$		Definitely disagree	n=18 av.=3.39 md=3 dev.=0.78
^{1.4)} I have received sufficient advice my studies on the module	e and support with	Definitely agree	$ \begin{array}{cccccccccccccccccccccccccccccccccccc$		efinitely disagree	n=18 av.=3.89 md=4 dev.=0.58
^{1.5)} The module is well organised a	and runs smoothly	Definitely agree	2 13 2 1 11.1% 72.2% 11.1% 5.6% 5 4 3 2	0%D	efinitely disagree	n=18 av.=3.89 md=4 dev.=0.68
^{1.6)} I had access to good learning r module	esources for the	Definitely agree	4 7 4 2 22.2% 38.9% 22.2% 11.1%		efinitely disagree	n=18 av.=3.61 md=4 dev.=1.14
^{1.7)} The use of QMplus has made a contribution to this module	an appropriate	Definitely agree	$ \begin{array}{cccccccccccccccccccccccccccccccccccc$	1 5. <u>6%</u>)efinitely disagree	n=18 av.=3.22 md=3 dev.=1.22
^{1.8)} Overall I am satisfied with the c module	quality of the	Definitely agree	4 8 5 1 22.2% 44.4% 27.8% 5.6% 5 4 3 2	0D	efinitely disagree	n=18 av.=3.83 md=4 dev.=0.86

Outsiders in the Middle Ages (HST5109/03) No. of responses = 30 (71.43%)



Legend Question text	Absolute Frequencies of ar Relative Frequencies of ar Lef		Mean Med 0 50 0 0% 50% 0% 4 3 2 Histor	25 25%	Right pole	av.=1 md= dev: ab.=,	b. of responses Wean Median =Std. Dev. Abstention
Description of quality symbol	Mean value is l quality guidelin	below the e.	Mean is within tolerance for th guideline.		💽 Me	ean value is withi iality guideline.	n the
1. Rate this module							
^{1.1)} The module is well taught		Definitely agree	5 4	1 1 3.3% 3.3%	0 0%	Definitely disagree	n=30 av.=4.53 md=5 dev.=0.73
 ^{1.2)} The criteria used in marking on t been made clear in advance 	he module have	Definitely agree			 	Definitely disagree	n=29 av.=4.41 md=5 dev.=0.78
^{1.3)} I have been given adequate feed module	dback during the	Definitely agree	16 9 55.2% 31%	3 1 10.3% 3.4%	0%	Definitely disagree	n=29 av.=4.38 md=5 dev.=0.82
 ^{1.4)} I have received sufficient advice my studies on the module 	and support with	Definitely agree	19 9 63.3% 30%		0 0% 1	Definitely disagree	n=30 av.=4.53 md=5 dev.=0.73
^{1.5)} The module is well organised an	d runs smoothly	Definitely agree		$-\frac{1}{4} - \frac{1}{0} - \frac{1}{0}$	1 3.3% 1	Definitely disagree	n=30 av.=4.23 md=4 dev.=0.94
^{1.6)} I had access to good learning re module	sources for the	Definitely agree	19 10 65.5% 34.5%		0 0% 1	Definitely disagree	n=29 av.=4.66 md=5 dev.=0.48
^{1.7)} The use of QMplus has made ar contribution to this module	appropriate	Definitely agree				Definitely disagree	n=30 av.=4.4 md=5 dev.=0.81
^{1.8)} Overall I am satisfied with the qu module	uality of the	Definitely agree	$ \begin{array}{c} \overline{18} & \overline{10} \\ 60\% & 33.3\% \\ \hline $		0% 0%	Definitely disagree	n=30 av.=4.5 md=5 dev.=0.73

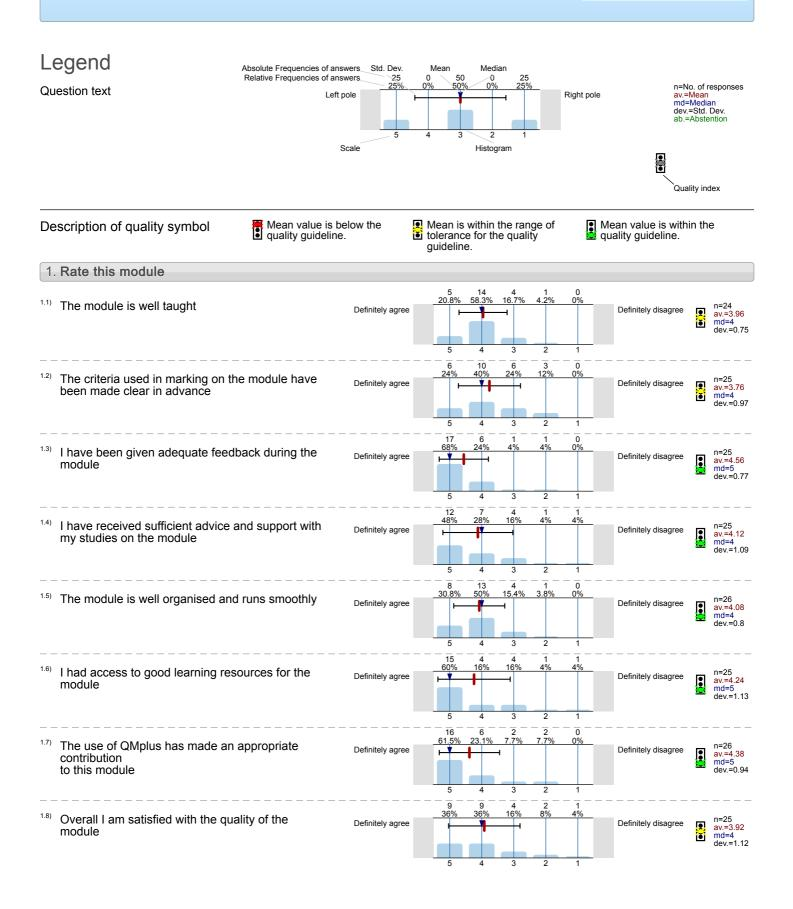
Society and the State c. 1520-1642 (HST5213/02) No. of responses = 21 (84%)

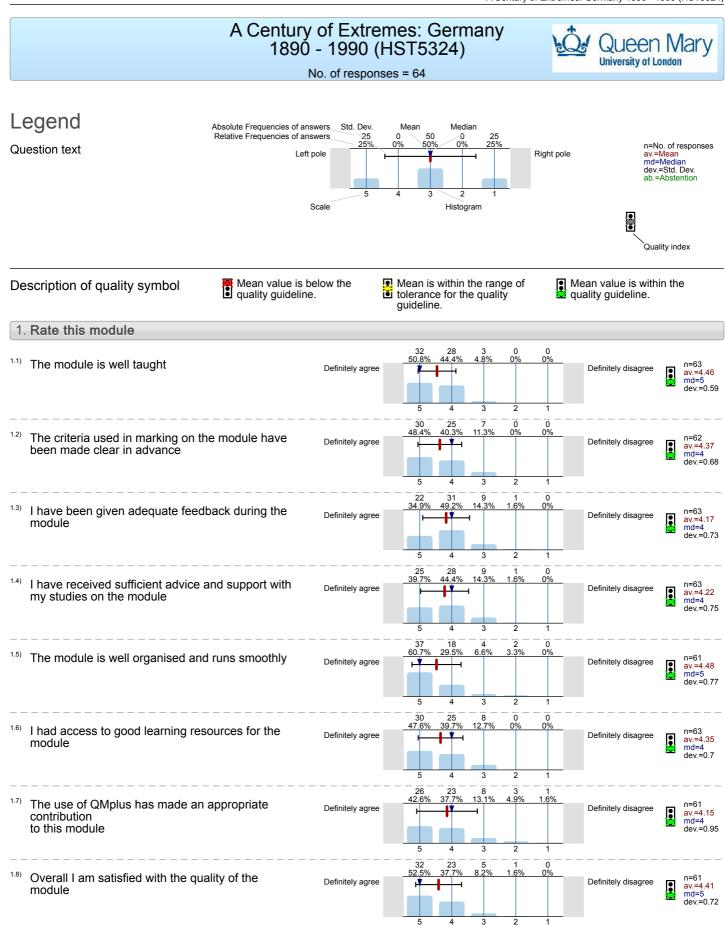


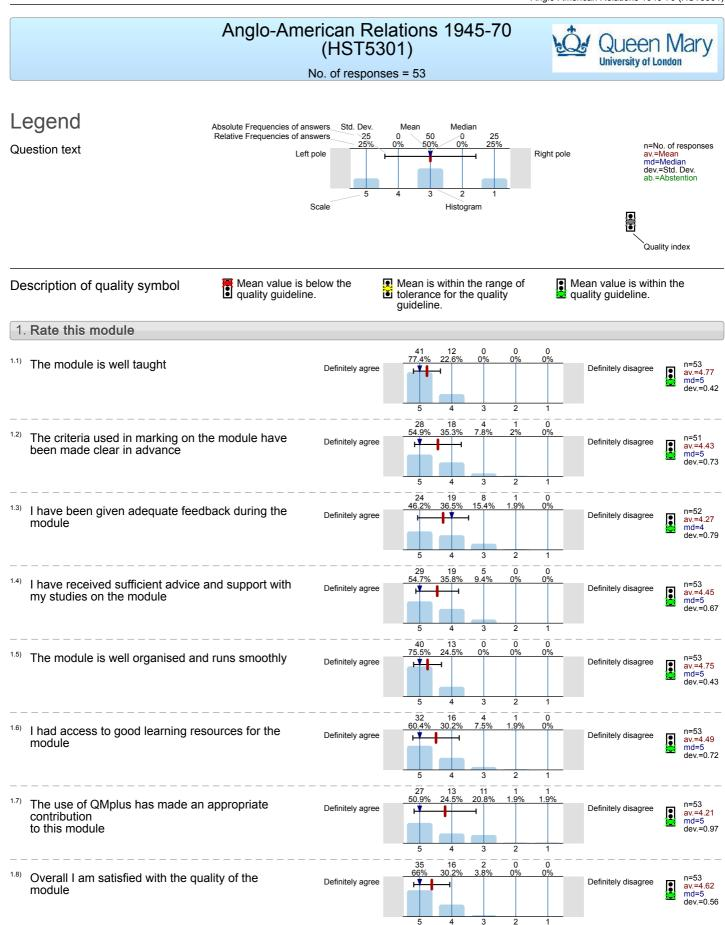
Legend Question text	Absolute Frequencies of a Relative Frequencies of a Let		Mean 0 50% 50% 4 3	Median 0% 25% 0% 25% 25% 4 Histogram	Right pole	av = md dev. ab.=	o. of responses Mean Median =Std. Dev. Abstention
Description of quality symbol	Mean value is quality guidelin	below the lie.	Mean is wi tolerance f guideline.	thin the rang or the quality	je of 🚺	Mean value is with quality guideline.	in the
1. Rate this module							
^{1.1)} The module is well taught		Definitely agree	90.5% 9	2 0 .5% 0%		Definitely disagree	n=21 av.=4.9 md=5 dev.=0.3
^{1.2)} The criteria used in marking been made clear in advance		Definitely agree				Definitely disagree	n=21 av.=4.62 md=5 dev.=0.5
^{1.3)} I have been given adequate module	feedback during the	Definitely agree	66.7% 28	6 1 3.6% 4.8% 4 3		Definitely disagree	n=21 av.=4.62 md=5 dev.=0.59
^{1.4)} I have received sufficient ad my studies on the module	vice and support with	Definitely agree	5 5 5	9 0 2.9% 0%		Definitely disagree	n=21 av.=4.57 md=5 dev.=0.51
^{1.5)} The module is well organised	d and runs smoothly	Definitely agree	76.2% 1 5	4 1 9% 4.8%		Definitely disagree	n=21 av.=4.71 md=5 dev.=0.56
^{1.6)} I had access to good learnin module	g resources for the	Definitely agree		7 0 3.3% 0%		Definitely disagree	n=21 av.=4.67 md=5 dev.=0.48
^{1.7)} The use of QMplus has mad contribution to this module	e an appropriate	Definitely agree	5 5	6 3 3 3.6% 14.3%	2 1	Definitely disagree	n=21 av.=4.29 md=5 dev.=0.9
^{1.8)} Overall I am satisfied with th module	e quality of the	Definitely agree	15 71.4% 28	6 0% 3.6% 0% 4 3	0 0% 0% 2 1	Definitely disagree	n=21 av.=4.71 md=5 dev.=0.46

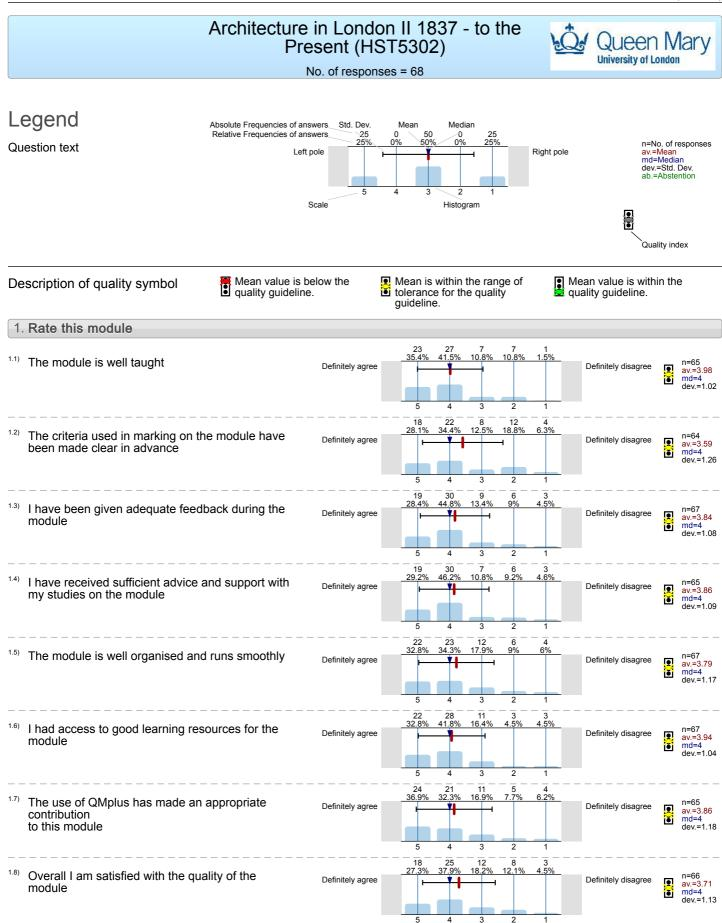
The Georgians: Society and Culture in Eighteenth Century England (HST5209/02) No. of responses = 27 (72.97%)

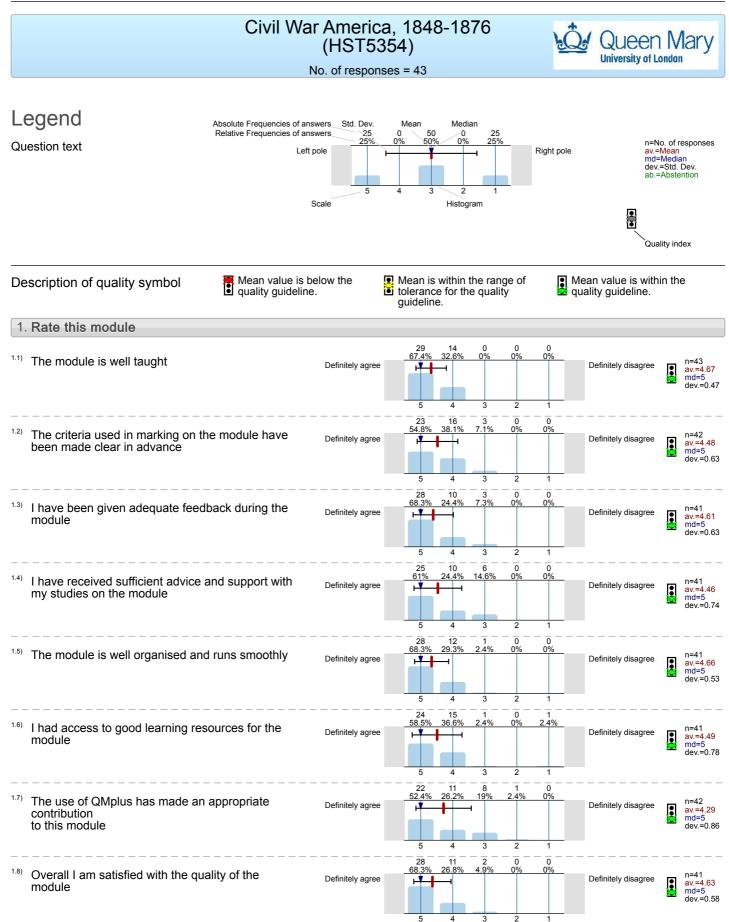












Page 1

