School of History Queen Mary Africa Bound: Politics, Society, and Power during the Era of the Atlantic Slave Trade University of London (HST6349/02) No. of responses = 18 (66.67%) Legend Absolute Frequencies of answers Std. Dev Mear Median Relative Frequencies of answers _0 0% n 50 n=No. of responses Question text Left pole Right pole av.=Mean md=Median dev.=Std. Dev. ab.=Abstention 5 Scale Histogram Quality index Mean value is below the Mean is within the range of Mean value is within the Description of quality symbol quality guideline. tolerance for the quality quality guideline. guideline. 1. Rate this module 12 66.7% 6 0 0 0 0% 0% ^{1.1)} The module is well taught n=18 av.=4.67 md=5 dev.=0.49 Definitely agree 1 Definitely disagree • 5 3 2 4 11 6 0 0 61.1% 33.3% 5 1.2) The criteria used in marking on the module have n=18 Definitely agree Definitely disagree av.=4.56 md=5 dev.=0.62 H • been made clear in advance 5 3 2 11 0 0 6 33.3% 1.3) 61.1% 5.6% 0% 0% n=18 av.=4.56 md=5 dev.=0.62 I have been given adequate feedback during the Definitely agree Definitely disagree T • module 5 6 33.3% a 3 0 Π 16.7% 50% 1.4) I have received sufficient advice and support with n=18 av.=4.33 md=4.5 dev.=0.77 Definitely agree Definitely disagree : my studies on the module 5 1 11 0 0 6 <u>61.1%</u> 33.3% 5.6% 09 0% ^{1.5)} The module is well organised and runs smoothly n=18 av.=4.56 md=5 Definitely agree Definitely disagree • dev.=0.62 3 5 Δ 2 11 7 0 0 0 38.9% 61.1% 1.6) 0% I had access to good learning resources for the n=18 Definitely agree 4 Definitely disagree av.=4.61 md=5 dev.=0.5 • module 5 7 2 9 0 0 . 38.9% 11 50% 1% 0 0 1.7) The use of QMplus has made an appropriate n=18 Definitely agree Definitely disagree V av.=4.39 md=4.5 dev.=0.7 • contribution to this module 5 3 2 0 0 0 11 38.9% 61.1% 0% 0% 0% 1.8) n=18 av.=4.61 md=5 dev.=0.5 Overall I am satisfied with the quality of the Definitely agree I. Definitely disagree • module

5

2

School of History Queen Mary Apartheid 1948-1990 (HST6362/01) No. of responses = 20 (64.52%) University of London Legend Absolute Frequencies of answers Std. Dev Mear Median Relative Frequencies of answers _0 0% n n=No. of responses Question text Left pole Right pole av.=Mean md=Median dev.=Std. Dev. ab.=Abstention 5 Scale Histogram Quality index Description of quality symbol Mean value is below the Mean is within the range of Mean value is within the • quality guideline. tolerance for the quality quality guideline. guideline. 1. Rate this module 13 2 10% 0 0 65% 0% ^{1.1)} The module is well taught n=20 av.=4.55 md=5 dev.=0.69 Definitely agree Definitely disagree Ц • 5 3 2 11 6 3 0 0 30% 1.2) The criteria used in marking on the module have n=20 Definitely agree Definitely disagree - P • av.=4.4 md=5 dev.=0.75 been made clear in advance 5 3 2 14 0 0 0 6 1.3) 70% 30% 0% 0% 0% n=20 av.=4.7 md=5 dev.=0.47 I have been given adequate feedback during the Definitely agree Definitely disagree 1 • module 5 13 65% 0 0 25% 1.4) I have received sufficient advice and support with n=20 av.=4.55 md=5 dev.=0.69 Definitely agree H. Definitely disagree . my studies on the module 5 3 2 1 11 1 0 55% 5% 5 0% 35% ^{1.5)} The module is well organised and runs smoothly n=20 av.=4.4 md=5 dev.=0.82 Definitely agree L. Definitely disagree • 3 5 Δ 2 9 8 2 0 1.6) 45% 40% 10% 0% n=20 av.=4.25 md=4 dev.=0.85 I had access to good learning resources for the Definitely agree Definitely disagree : module 5 3 2 12 5 1 0 60% 25% 10% 0 1.7) The use of QMplus has made an appropriate n=20 Definitely agree Definitely disagree H av.=4.4 md=5 dev.=0.88 • contribution to this module 5 3 2 12 0 0 60% 35% 5% 0% 0% 1.8) Overall I am satisfied with the quality of the n=20 av.=4.55 md=5 dev.=0.6 Definitely agree Н Definitely disagree • module

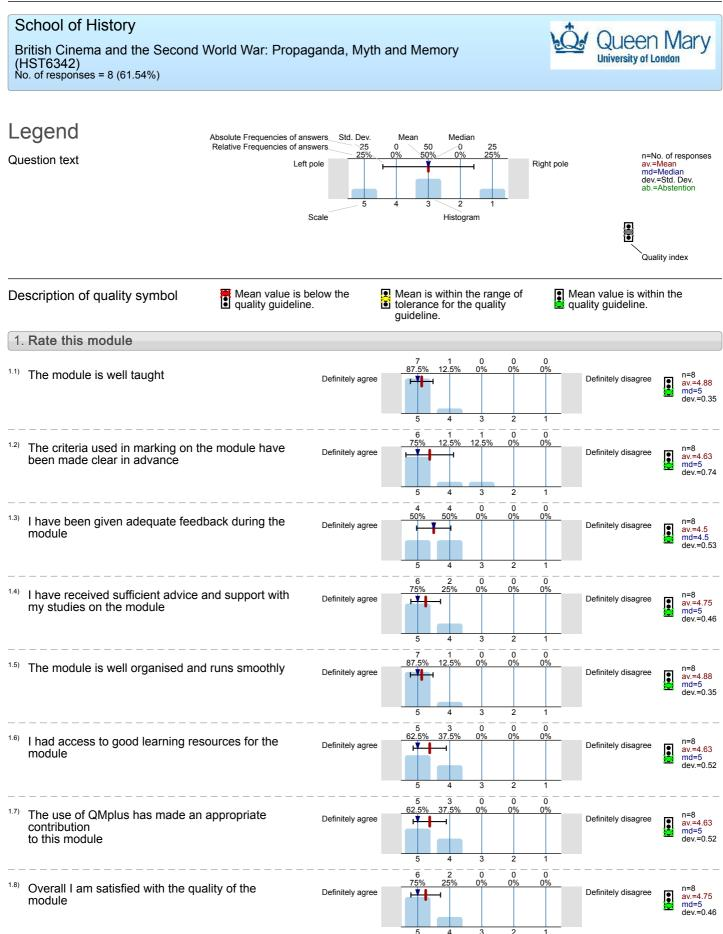
5

3

Between the Citizen and the State: Voluntary Action in Modern Britain (HST6334/01) No. of responses = 23 (71.88%)



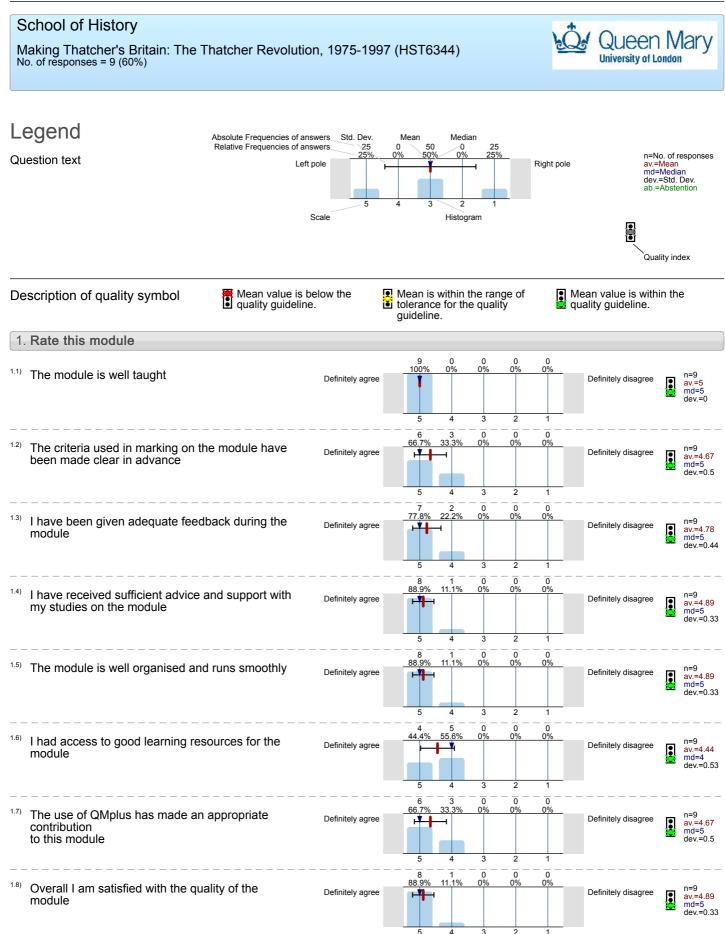
| | Absolute Frequencies of answe Relative Frequencies of answe Left pol | e 25 5 | Mean Media 0 50% 0% 4 3 2 Histogra | 25 25% 1 | Right pole | av.=N md==h dev.= ab.=/ | o. of responses Mean Vedian •Std. Dev. •Std. Dev. •Ststention |
|---|--|------------------|---|---|---------------|---|--|
| Description of quality symbol | Mean value is belo quality guideline. | ow the | Mean is within the tolerance for the guideline. | ne range of quality | 💽 Me | ean value is within ality guideline. | n the |
| 1. Rate this module | | | | | | | |
| ^{1.1)} The module is well taught | | Definitely agree | 69.6% 26.1% | 1 0 4.3% 0% | 00% | Definitely disagree | n=23 av.=4.65 md=5 dev.=0.57 |
| ^{1.2)} The criteria used in marking on the been made clear in advance | module have | Definitely agree | 16 6 72.7% 27.3% | 0 0% 0% 3 2 | 0 0% 1 | Definitely disagree | n=22 av.=4.73 md=5 dev.=0.46 |
| ^{1.3)} I have been given adequate feedba module | ack during the | Definitely agree | 18 78.3% 21.7% | 0 0 0% 0% 3 2 | 0% 0% 1 | Definitely disagree | n=23 av.=4.78 md=5 dev.=0.42 |
| ^{1.4)} I have received sufficient advice ar my studies on the module | nd support with | Definitely agree | 15 65.2% 30.4% | 1 0 4.3% 0% 3 2 | 0% 0% 1 | Definitely disagree | n=23 av.=4.61 md=5 dev.=0.58 |
| ^{1.5)} The module is well organised and r | runs smoothly | Definitely agree | 17 73.9% 26.1% 5 4 | 0 0% 0% 3 2 | 0 0% 1 | Definitely disagree | n=23 av.=4.74 md=5 dev.=0.45 |
| ^{1.6)} I had access to good learning reso module | urces for the | Definitely agree | 15 65.2% 34.8% | | | Definitely disagree | n=23 av.=4.65 md=5 dev.=0.49 |
| ^{1.7)} The use of QMplus has made an a contribution to this module | ppropriate | Definitely agree | 13 7 56.5% 30.4% | 2 1 8.7% 4.3% 3 2 | | Definitely disagree | n=23 av.=4.39 md=5 dev.=0.84 |
| ^{1.8)} Overall I am satisfied with the quali module | ity of the | Definitely agree | 17 73.9% 13% 5 4 | 3 13% 0% 3 2 | 0 0% 1 | Definitely disagree | n=23 av.=4.61 md=5 dev.=0.72 |



Islam and the West in the Middle Ages (HST6106) No. of responses = 9 (75%)



| Legend Question text | Absolute Frequencies of ans Relative Frequencies of ans Left p | wers 25 25% | Mean Median 0 50 0 0% 50% 0% 4 3 2 Histogram | 25 25% | Right pole | av.=1 md=: dev: ab.=, | Vedian •Std. Dev. Abstention |
|--|--|------------------|--|--|--------------|--|--------------------------------------|
| Description of quality symbol | Mean value is be quality guideline | | Mean is within the distance for the guideline. | e range of quality | 🔋 Me | Qual can value is withi ality guideline. | n the |
| 1. Rate this module | | | guidonno. | | | | |
| ^{1.1)} The module is well taught | | Definitely agree | | 0 0 0% 0% 3 2 | 0 0% 1 | Definitely disagree | n=9 av.=4.78 md=5 dev.=0.44 |
| ^{1.2)} The criteria used in marking obeen made clear in advance | on the module have | Definitely agree | 44.4% 33.3% 11 | 1 1 .1% 11.1% 1 3 2 | | | n=9 av.=4.11 md=4 dev.=1.05 |
| ^{1.3)} I have been given adequate f module | feedback during the | Definitely agree | | 5 1 5.6% 11.1% | | | n=9 av.=3.22 md=3 dev.=0.67 |
| ^{1.4)} I have received sufficient adv my studies on the module | rice and support with | Definitely agree | | 2 — 0 2.2% 0% | | Definitely disagree | n=9 av.=4.11 md=4 dev.=0.78 |
| ^{1.5)} The module is well organised | and runs smoothly | Definitely agree | $\frac{1}{8}$ $\frac{1}{1}$ $$ | | - <u>0</u> | Definitely disagree | n=9 av.=4.89 md=5 dev.=0.33 |
| ^{1.6)} I had access to good learning module | g resources for the | Definitely agree | | 2 | | Definitely disagree | n=8 av.=4.25 md=5 dev.=1.16 |
| ^{1.7)} The use of QMplus has made contribution to this module | e an appropriate | Definitely agree | 55.6% 22.2% 11 | $ \begin{array}{c} 3 \\ 1 \\ $ | | Definitely disagree | n=9 av.=4.22 md=5 dev.=1.09 |
| ^{1.8)} Overall I am satisfied with the module | e quality of the | Definitely agree | | 0 - 0 - 0 0% 0% 3 2 | | Definitely disagree | n=9 av.=4.56 md=5 dev.=0.53 |

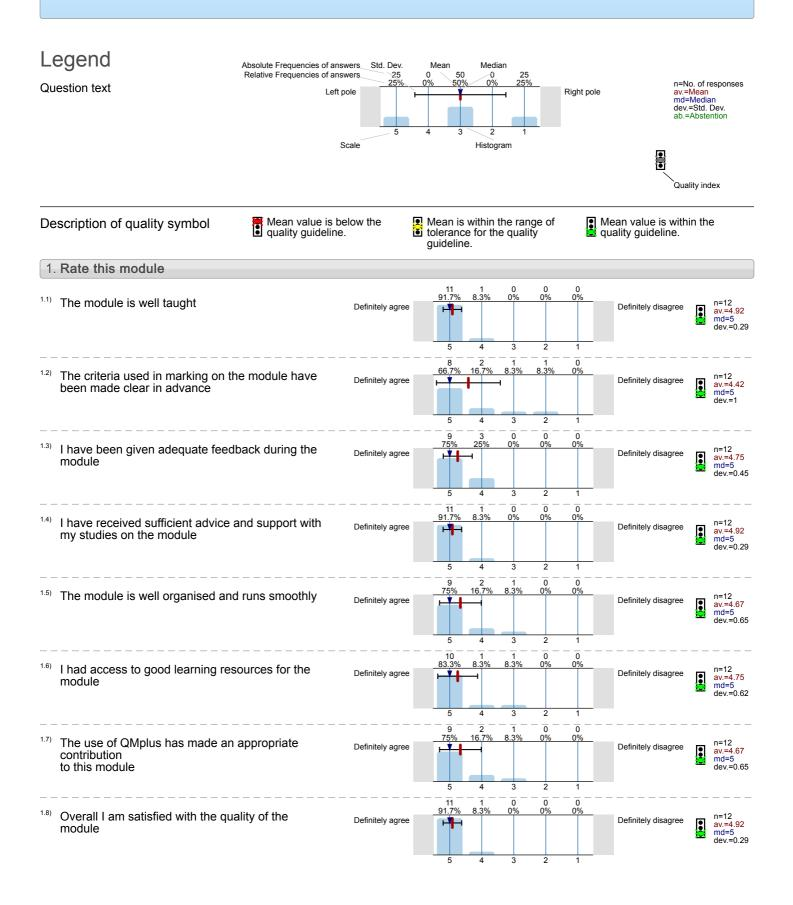


School of History Queen Mary Modern Leviathan: The State in the Twentieth Century (HST6353) No. of responses = 10 (66.67%) University of London Legend Absolute Frequencies of answers Std. Dev Mear Median Relative Frequencies of answers _0 0% n n=No. of responses Question text Left pole Right pole av.=Mean md=Median dev.=Std. Dev. ab.=Abstention 5 Scale Histogram Quality index Description of quality symbol Mean value is below the Mean is within the range of Mean value is within the quality guideline. tolerance for the quality quality guideline. guideline. 1. Rate this module 7 70% 0 0 0 0% ^{1.1)} The module is well taught 0% n=10 av.=4.7 md=5 dev.=0.48 Definitely agree H Definitely disagree • 5 3 2 4 6 Δ ٥ 0 0 60% 1.2) The criteria used in marking on the module have n=10 Definitely agree 4 Definitely disagree av.=4.6 md=5 dev.=0.52 • been made clear in advance 5 3 2 0 0 1.3) 70% 20% 10% 0% 0% n=10 av.=4.6 md=5 dev.=0.7 I have been given adequate feedback during the Definitely agree Definitely disagree Ч • module З 0 0 Π <u>70%</u> 1.4) I have received sufficient advice and support with n=10 av.=4.7 md=5 dev.=0.48 Definitely agree + Definitely disagree . my studies on the module 5 2 1 0 0 0 70% 0 0 0% 30% ^{1.5)} The module is well organised and runs smoothly n=10 Definitely agree H Definitely disagree n=10 av.=4.7 md=5 dev.=0.48 • 5 Δ 3 2 0 0 8 2 0 1.6) 80% 0% I had access to good learning resources for the n=10 Definitely agree Definitely disagree T av.=4.8 md=5 dev.=0.42 : module 5 3 0 5 4 1 0 40% 10% 0 1.7) 50% The use of QMplus has made an appropriate n=10 Definitely agree Definitely disagree Π • av.=4.4 md=4.5 dev.=0.7 contribution to this module 5 3 2 8 2 0 0 0 80% 20% 0% 0% 0% 1.8) n=10 av.=4.8 md=5 dev.=0.42 Overall I am satisfied with the quality of the Definitely agree H. Definitely disagree • module 5 2 3

School of History Queen Mary Philosophical Britain: Cultural and Intellectual History, 1895-2012 (HST6347/03) University of London No. of responses = 26 (57.78%) Legend Absolute Frequencies of answers Std. Dev Mear Median Relative Frequencies of answers _0 0% n 50 n=No. of responses Question text Left pole Right pole av.=Mean md=Median dev.=Std. Dev. ab.=Abstention 5 Scale Histogram Quality index Description of quality symbol Mean value is below the Mean is within the range of Mean value is within the quality guideline. tolerance for the quality quality guideline. guideline. 1. Rate this module 23 88.5% 0 0 0 0% 0% ^{1.1)} The module is well taught n=26 av.=4.88 md=5 dev.=0.33 Definitely agree Definitely disagree **14** • 5 3 2 14 q 3 0 0 34.6% .5% 53.8% 11 1.2) The criteria used in marking on the module have n=26 Definitely agree Definitely disagree n=26 av.=4.42 md=5 dev.=0.7 A • been made clear in advance 5 3 2 9 10 6 0 0 1.3) 36% 40% 24% 0% n=25 av.=4.12 md=4 dev.=0.78 I have been given adequate feedback during the Definitely agree Definitely disagree • module 18 6 0 Π 69.2% 23.1% 7 1.4) I have received sufficient advice and support with n=26 av.=4.62 md=5 dev.=0.64 Ţ Definitely agree Definitely disagree . my studies on the module 5 3 2 1 23 88.5% 0 0 0 11.5% 0 09 0% ^{1.5)} The module is well organised and runs smoothly n=26 av.=4.88 md=5 Definitely agree Definitely disagree -4 • dev.=0.33 5 Δ 3 2 23 88.5% 0 0 0 11 1.6) 0% n=26 av.=4.88 md=5 dev.=0.33 I had access to good learning resources for the Definitely agree Definitely disagree 1 : module 5 4 3 2 0 0 23 0 92% 1.7) n=25 av.=4.92 md=5 dev.=0.28 The use of QMplus has made an appropriate Definitely agree Definitely disagree H • contribution to this module 5 4 3 2 0 0 0 22 84.6% 15.4% 0% 0% 0% 1.8) n=26 av.=4.85 md=5 dev.=0.37 Overall I am satisfied with the quality of the Definitely agree 14 Definitely disagree • module 5 2 Δ 3

Reinventing Ourselves: Psychology, Sex and Chemistry in Modern Britain (HST6327) No. of responses = 12 (85.71%)





School of History Queen Mary Saladin, Richard the Lionheart & the Third Crusade (HST6108) University of London No. of responses = 8(100%)Legend Absolute Frequencies of answers Std. Dev Mear Median Relative Frequencies of answers _0 0% n n=No. of responses Question text Left pole Right pole av.=Mean md=Median dev.=Std. Dev. ab.=Abstention 5 Scale Histogram Quality index Description of quality symbol Mean value is below the Mean is within the range of Mean value is within the quality guideline. tolerance for the quality quality guideline. guideline. 1. Rate this module 0 0 0 7 87.5% 0% 0% ^{1.1)} The module is well taught n=8 av.=4.88 md=5 dev.=0.35 Definitely agree L. Definitely disagree • 5 3 2 5 3 ٥ 0 0 62.5% 37 .5% 1.2) The criteria used in marking on the module have n=8 Definitely agree Definitely disagree n=8 av.=4.63 md=5 dev.=0.52 H. • been made clear in advance 5 3 2 8 0 0 0 0 1.3) 100% 0% 0% 0% 0% n=8 av.=5 md=5 dev.=0 I have been given adequate feedback during the Definitely agree Definitely disagree • module 5 8 0 0 0 Π 100% 1.4) I have received sufficient advice and support with n=8 Definitely agree Definitely disagree av.=5 md=5 dev.=0 . my studies on the module 5 3 2 1 0 0 0 87.5% 12.5% 0 09 0% ^{1.5)} The module is well organised and runs smoothly n=8 av.=4.88 md=5 Definitely agree Definitely disagree • dev.=0.35 5 Δ 3 2 0 0 2 0 75% 1.6) 0% I had access to good learning resources for the n=8 Definitely agree H I Definitely disagree av.=4.75 md=5 dev.=0.46 • module 6 1 1 0 0 . 12.5% 12 75% 0 1.7) The use of QMplus has made an appropriate n=8 Definitely agree Definitely disagree av.=4.63 md=5 dev.=0.74 . 1 • contribution to this module 5 4 3 2 0 0 0 0 8 100% 0% 0% 0% 0% 1.8) n=8 av.=5 md=5 dev.=0 Overall I am satisfied with the quality of the Definitely agree Definitely disagree • module

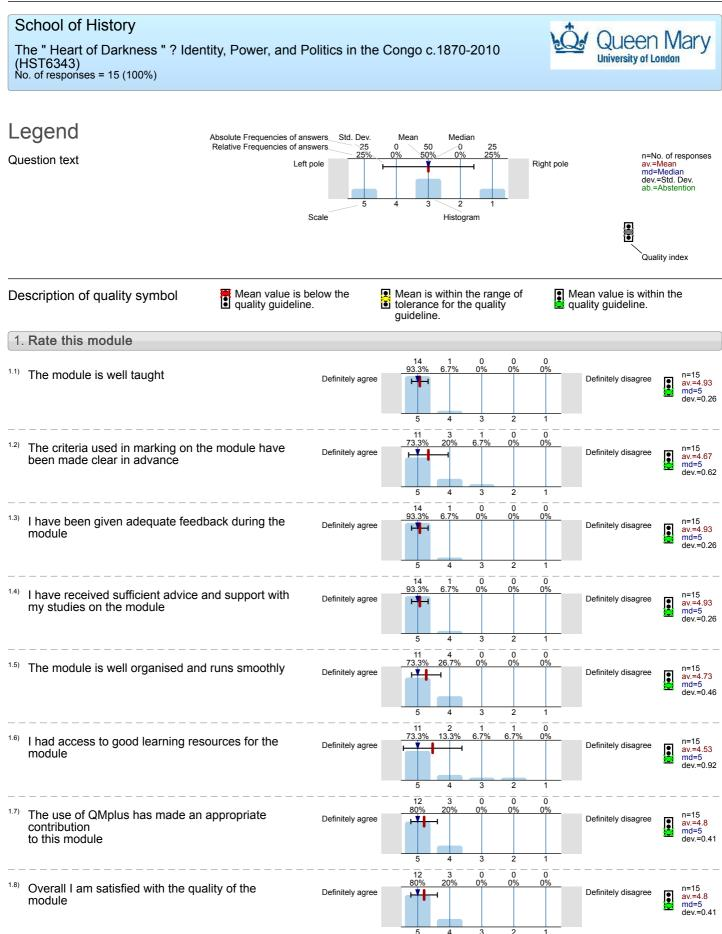
5

4

3



| School of History Stalinism (HST6338) No. of responses = 13 (65%) | | | | <u>k</u> | QUEEN University of Lor | Mary |
|--|---|-----------------------|--|---------------------------------------|---------------------------------------|---|
| Legend Question text | Absolute Frequencies of Relative Frequencies of I | | Mean Median 0% 50% 0% 25% 0% 0% 25% 4 3 2 1 Histogram | Right pole | av=N md=N dev= ab.=A | of responses lean Itedian Std. Dev. bstention |
| Description of quality symbol | Mean value i | is below the line. | Mean is within the range tolerance for the quality guideline. | e of 🛛 🚺 Mea | an value is withir lity guideline. | the |
| 1. Rate this module | | | | | | |
| ^{1.1)} The module is well taught | | Definitely agree | | 0 0 0% 0% 2 1 | Definitely disagree | n=12 av.=4.75 md=5 dev.=0.45 |
| ^{1.2)} The criteria used in marking on been made clear in advance | the module have | Definitely agree | | 0 0 0% 0% 2 1 | Definitely disagree | n=12 av.=4.5 md=5 dev.=0.67 |
| ^{1.3)} I have been given adequate fee module | edback during the | Definitely agree | | | Definitely disagree | n=12 av.=4.33 md=4.5 dev.=0.78 |
| ^{1.4)} I have received sufficient advice my studies on the module | e and support with | Definitely agree | | 0 0% 0% 0% 2 1 | Definitely disagree | n=12 av.=4.58 md=5 dev.=0.79 |
| ^{1.5)} The module is well organised a | nd runs smoothly | Definitely agree | | 0 0% 0% 2 1 | Definitely disagree | n=12 av.=4.92 md=5 dev.=0.29 |
| ^{1.6)} I had access to good learning r module | esources for the | Definitely agree | | 0 0 0% 0% 2 1 | Definitely disagree | n=12 av.=4.92 md=5 dev.=0.29 |
| ^{1.7)} The use of QMplus has made a contribution to this module | an appropriate | | | | Definitely disagree | n=12 av.=4.92 md=5 dev.=0.29 |
| ^{1.8)} Overall I am satisfied with the c module | quality of the | Definitely agree | 921 75% 16.7% 8.3% | 0 0 0 0 0 0 0 0 0 0 0 0 0 0 0 0 0 0 0 | Definitely disagree | n=12 av.=4.67 md=5 dev.=0.65 |





School of History Queen Mary The Enthronement of Learning: Medieval Universities and their Legacy (HST6110) University of London No. of responses = 10 (83.33%) Legend Absolute Frequencies of answers Std. Dev Mear Median Relative Frequencies of answers _0 0% n n=No. of responses Question text Left pole Right pole av.=Mean md=Median dev.=Std. Dev. ab.=Abstention 5 Scale Histogram Quality index Description of quality symbol Mean value is below the Mean is within the range of Mean value is within the quality guideline. tolerance for the quality quality guideline. guideline. 1. Rate this module 6 0 0 0 60% 0% ^{1.1)} The module is well taught 0% n=10 av.=4.6 md=5 dev.=0.52 Definitely agree Definitely disagree ı, • 5 3 2 6 ٥ 0 0 50% 1.2) The criteria used in marking on the module have n=10 Definitely agree Definitely disagree av.=4.5 md=4.5 dev.=0.53 • been made clear in advance 5 3 2 0 0 5 4 1.3) 40% 50% 10% 0% 0% n=10 av.=4.3 md=4 dev.=0.67 I have been given adequate feedback during the Definitely agree Definitely disagree -• module Δ 3 0 Π 60% 30% 1.4) I have received sufficient advice and support with n=10 av.=4.5 md=5 dev.=0.71 Definitely agree H Definitely disagree . my studies on the module -5 3 2 1 0 0 70% 10% 09 0% 20% ^{1.5)} The module is well organised and runs smoothly n=10 Ļ Definitely agree Definitely disagree av.=4.6 md=5 dev.=0.7 • 3 5 Δ 2 7 3 0 0 0 70% 1.6) 30% 0% I had access to good learning resources for the n=10 Definitely agree Definitely disagree 1 av.=4.7 md=5 dev.=0.48 • module 5 2 4 3 0 0 44 33.3% 22.2% ۵% 0 1.7) The use of QMplus has made an appropriate n=9 av.=3.89 md=4 dev.=0.78 Definitely agree Definitely disagree Ż. ۲ contribution ē to this module 5 3 2 5 0 0 0 44.4% 55.6% 0% 0% 0% 1.8) n=9 av.=4.56 md=5 dev.=0.53 Overall I am satisfied with the quality of the Definitely agree 4 Definitely disagree • module

3

The Supernatural in Modern Britain (HST6354/02) No. of responses = 52 (98.11%)



| Legend Question text | Absolute Frequencies of ar Relative Frequencies of ar Lef | | 0 50 0% 50% 0 4 3 | dian 0 25 <u>25%</u> 2 2 2 1 Ogram | Right pole | av- mde dev ab.= | lo, of responses Mean -Median =Std. Dev. =Abstention |
|---|---|------------------|---|--|-----------------|---|--|
| Description of quality symbol | Mean value is uidelin | below the le. | Mean is within tolerance for guideline. | n the range of the quality | I M | lean value is with uality guideline. | in the |
| 1. Rate this module | | | - | | | | |
| ^{1.1)} The module is well taught | | Definitely agree | 32 13 61.5% 25% | 3 3 5.8% 5.8% | 1.9% | Definitely disagree | n=52 av.=4.38 md=5 dev.=0.97 |
| ^{1.2)} The criteria used in marking o been made clear in advance | n the module have | Definitely agree | | 7 3 13.7% 5.9% | 0 0% 1 | Definitely disagree | n=51 av.=4.25 md=5 dev.=0.91 |
| ^{1.3)} I have been given adequate fe module | eedback during the | Definitely agree | 15 15 30.6% 30.6% | 14 5 28.6% 10.2% | 0 0% 1 | Definitely disagree | n=49 av.=3.82 md=4 dev.=0.99 |
| ^{1.4)} I have received sufficient advision my studies on the module | ce and support with | Definitely agree | 19 21 36.5% 40.4% | 10^{-1} $10^{$ | 1.9% 1.9% | Definitely disagree | n=52 av=4.08 md=4 dev.=0.9 |
| ^{1.5)} The module is well organised | and runs smoothly | Definitely agree | 23 19 45.1% 37.3% | | 3 5.9% | Definitely disagree | n=51 av.=4.14 md=4 dev.=1.08 |
| ^{1.6)} I had access to good learning module | resources for the | Definitely agree | 18 14 34.6% 26.9% | <u>9</u> <u>4</u> <u>6</u> <u>17.3%</u> <u>7.7%</u> <u>1</u> <u>3</u> <u>2</u> | 7 13.5% 1 | Definitely disagree | n=52 av.=3.62 md=4 dev.=1.39 |
| ^{1.7)} The use of QMplus has made contribution to this module | an appropriate | Definitely agree | | <u>11</u> <u>2</u> <u>21.2%</u> <u>3.8%</u> <u>3</u> <u>2</u> | 1 1.9% 1 | Definitely disagree | n=52 av.=4.08 md=4 dev.=0.99 |
| ^{1.8)} Overall I am satisfied with the module | quality of the | Definitely agree | 21 19 40.4% 36.5% | 6 3 6 11.5% 5.8% 1 3 3 2 | 3 5.8% 1 | Definitely disagree | n=52 av.=4 md=4 dev.=1.14 |

| School of History The War on Terror (HST6350/0 No. of responses = 22 (146.67%) | 01) | | | | | <u>k</u> | |) N .ondoi | lary |
|--|--|-----------------------|---|--|----------------|----------------|--|--|---------------------------------------|
| Legend Question text | Absolute Frequencies o Relative Frequencies o | | 0 50 0% 50% 4 3 | Median 0% 259 259 2 1 istogram | <u>6</u> | Right pole | av. md deve ab. ab. | No. of r ■Media ∵=Std. =Abste | Dev. ntion |
| Description of quality symbol | Mean value quality guide | is below the line. | Mean is with tolerance fo guideline. | hin the rar or the quali | ige of ty | I Me | ean value is with iality guideline. | nin th | е |
| 1. Rate this module | | | | | | | | | |
| ^{1.1)} The module is well taught | | Definitely agree | | % <u>4.5%</u> ⊣ | 0 0% 2 | 1 4.5% 1 | Definitely disagree | | n=22 av.=4.73 md=5 dev.=0.94 |
| ²⁾ The criteria used in marking on been made clear in advance | the module have | Definitely agree | 59.1% 31. 55. 4 | | 1 4.5% 2 | | Definitely disagree | | n=22 av.=4.45 md=5 dev.=0.8 |
| ^{1.3)} I have been given adequate fee module | edback during the | Definitely agree | | 4 3 | | | Definitely disagree | | n=22 av.=4.64 md=5 dev.=0.66 |
| ^{1.4)} I have received sufficient advice my studies on the module | e and support with | Definitely agree | | 7% <u>9.1%</u> H 4 3 | 0 0% | | Definitely disagree | | n=22 av.=4.59 md=5 dev.=0.6 |
| ^{1.5)} The module is well organised a | nd runs smoothly | Definitely agree | | 3 2 6% 9.1% | 0 0% 2 | 0 0% 1 | Definitely disagree | | n=22 av.=4.68 md=5 dev.=0.65 |
| ^{1.6)} I had access to good learning ro module | esources for the | Definitely agree | | | 2 | | Definitely disagree | | n=22 av.=4.68 md=5 dev.=0.48 |
| ^{1.7)} The use of QMplus has made a contribution to this module | an appropriate | Definitely agree | | 3 3 3% 13.6% 1 1 4 3 | | | Definitely disagree | | n=22 av.=4.45 md=5 dev.=0.74 |
| ^{1.8)} Overall I am satisfied with the q module | uality of the | Definitely agree | 17 3 77.3% 13. | 6% 9.1% | 0% | | Definitely disagree | | n=22 av.=4.68 md=5 dev.=0.65 |

| | | School | of History, The World of | the Nun. Conv | | Renaissance Eu | iope, i | 151620 |
|---|--|------------------|---|------------------|---------------------------|-----------------------------------|---|--------------------------------------|
| School of History The World of the Nun: Convent Life in Renaissance Europe (HST6208) No. of responses = 7 (70%) | | | | | | Queen University of Lo | | ary |
| Legend Question text | Absolute Frequencies of an Relative Frequencies of an Lefl | swers 25 | Mean Median 0 50% 0% 2 4 3 2 Histogram | 25 25% 1 | nt pole | av.= md= dev: ab.= | o. of res Vean Std. Do Abstent | ev. iion |
| Description of quality symbol | Mean value is t quality guidelin | pelow the e. | Mean is within the r tolerance for the qu guideline. | ange of ality | 🎑 Mea | n value is withi ty guideline. | n the | |
| 1. Rate this module | | | | | | | | |
| ^{1.1)} The module is well taught | | Definitely agree | 5 4 3 | | <u>~</u> C | efinitely disagree | | n=7 av.=4.71 nd=5 dev.=0.49 |
| ^{1.2)} The criteria used in marking on been made clear in advance | the module have | Definitely agree | 5 4 3 | | <u>~</u> C | 9efinitely disagree | | n=7 av.=4.71 nd=5 dev.=0.4 |
| ^{1.3)} I have been given adequate fee module | edback during the | Definitely agree | 5 1 0 83.3% 16.7% 0% 5 4 3 | | <u>~</u> C | Definitely disagree | | n=6 av.=4.83 nd=5 dev.=0.4 |
| ^{1.4)} I have received sufficient advice my studies on the module | e and support with | Definitely agree | 5 4 3 5 4 3 | | <u>%</u> | Definitely disagree | | n=7 av.=4.57 nd=5 dev.=0.5 |
| ^{1.5)} The module is well organised a | ind runs smoothly | Definitely agree | $ \begin{array}{cccccccccccccccccccccccccccccccccccc$ | | <u>~</u> C | Definitely disagree | | n=7 av.=4.71 nd=5 dev.=0.4 |
| ^{1.6)} I had access to good learning r module | esources for the | Definitely agree | $ \begin{array}{c} 6 & 1 & 0 \\ 85.7\% & 14.3\% & 0\% \\ \hline 5 & 4 & 3 \end{array} $ | | % | efinitely disagree | | n=7 av.=4.86 nd=5 dev.=0.3 |
| ^{1.7)} The use of QMplus has made a contribution to this module | an appropriate | Definitely agree | -3 -1 $-242.9% 14.3% 28.6-5$ 4 3 | | <u>~</u> C | efinitely disagree | | n=7 av.=3.86 nd=4 dev.=1.2 |
| ^{1.8)} Overall I am satisfied with the q module | quality of the | Definitely agree | | |) — — — — — <u>%</u> C | efinitely disagree | | n=6 av.=4.83 nd=5 dev.=0.4 |

Behind Closed Doors: Houses, Interiors and Domestic Life, c. 1660-c1830 (HST6209) No. of responses = 9 (75%)



| Legend Absolute Frequencies of Relative Frequencies of | | Mean Median 0% 50% 0% 25% 4 3 2 1 Histogram | Right pole | n=No. of responses av.=Meain md=Median dev.=Std. Dev. ab.=Abstention |
|--|-------------------|---|---------------|--|
| Description of quality symbol Quality guide | s below the line. | Mean is within the range of tolerance for the quality guideline. | 🏮 M 🖻 qı | lean value is within the uality guideline. |
| 1. Rate this module | | | | |
| ^{1.1)} The module is well taught | Definitely agree | $\begin{array}{c ccccccccccccccccccccccccccccccccccc$ | 0 0% | Definitely disagree n=7 av.=4.86 md=5 dev.=0.38 |
| ^{1.2)} The criteria used in marking on the module have been made clear in advance | Definitely agree | 8 1 0 0 88.9% 11.1% 0% 0% 5 4 3 2 | 0 0% | Definitely disagree av=4.89 md=5 dev=0.33 |
| ^{1.3)} I have been given adequate feedback during the module | Definitely agree | 5 2 0 0 71.4% 28.6% 0% 0% 5 4 3 2 | 0% 0% 1 | Definitely disagree av.=4.71 md=5 dev.=0.49 |
| ^{1.4)} I have received sufficient advice and support with my studies on the module | Definitely agree | $ \begin{array}{cccccccccccccccccccccccccccccccccccc$ | 0% 0% | Definitely disagree av.=4.63 md=5 dev.=0.52 |
| ^{1.5)} The module is well organised and runs smoothly | Definitely agree | 6 2 0 0 75% 25% 0% 0% 1 1 1 1 5 4 3 2 | 0% 0% 1 | Definitely disagree av.=4.75 md=5 dev.=0.46 |
| ^{1.6)} I had access to good learning resources for the module | Definitely agree | $ \begin{array}{c ccccccccccccccccccccccccccccccccccc$ | 0% 0% 1 | Definitely disagree av.=4.88 md=5 dev.=0.35 |
| ^{1.7)} The use of QMplus has made an appropriate contribution to this module | Definitely agree | $ \begin{array}{c ccccccccccccccccccccccccccccccccccc$ | | Definitely disagree av.=4.88 md=5 dev.=0.35 |
| ^{1.8)} Overall I am satisfied with the quality of the module | Definitely agree | 7 1 0 0 87.5% 12.5% 0% 0% 1 5 4 3 2 | 0 0% 1 | Definitely disagree av.=4.88 md=5 dev.=0.35 |

The Kennedy Years (I) and (II) (HST6310) No. of responses = 9 (75%)



| Legend Question text | Absolute Frequencies of a Relative Frequencies of a Lef | | Mean Media 0 50 0% 50% 0% 0% 4 3 2 Histogra | 25 25% H | Right pole | av= mda dev. ab.= | o. of responses Mean Median =Std. Dev. Abstention |
|--|---|------------------|---|--|---------------------|--|---|
| Description of quality symbol | Mean value is u quality guidelin | below the le. | Mean is within the distribution of the guideline. | ne range of quality | 🌒 M | ean value is with uality guideline. | in the |
| 1. Rate this module | | | | | | | |
| ^{1.1)} The module is well taught | | Definitely agree | 88.9% 11.1% 5 4 | 0 0% 0% 3 2 | 00% | Definitely disagree | n=9 av.=4.89 md=5 dev.=0.33 |
| ^{1.2)} The criteria used in marking of been made clear in advance | on the module have | Definitely agree | 7 1 77.8% 11.1% | $-\frac{1}{1}\frac{1}{0} -$ | 0% | Definitely disagree | n=9 av.=4.67 md=5 dev.=0.71 |
| ^{1.3)} I have been given adequate f module | eedback during the | Definitely agree | 7 22.2% | | 0% | Definitely disagree | n=9 av.=4.78 md=5 dev.=0.44 |
| ^{1.4)} I have received sufficient adv my studies on the module | ice and support with | Definitely agree | 7 22.2% | | <u>0</u> 0% 1 | Definitely disagree | n=9 av.=4.78 md=5 dev.=0.44 |
| ^{1.5)} The module is well organised | and runs smoothly | Definitely agree | 7 2 77.8% 22.2% | $ \begin{array}{c} 3 \\ 2 \\ $ | 0% | Definitely disagree | n=9 av.=4.78 md=5 dev.=0.44 |
| ^{1.6)} I had access to good learning module | resources for the | Definitely agree | 5 - 3 55.6% - 33.3% 55.6% - 33.3% 5 - 4 | | | Definitely disagree | n=9 av.=4.44 md=5 dev.=0.73 |
| ^{1.7)} The use of QMplus has made contribution to this module | an appropriate | Definitely agree | | 3 - 2 - 3 - 3 - 3 - 3 - 3 - 3 - 3 - 3 - | | Definitely disagree | n=9 av.=3.78 md=4 dev.=0.67 |
| ^{1.8)} Overall I am satisfied with the module | e quality of the | Definitely agree | 8 88.9% 11.1% 5 4 | $\begin{array}{c} 0 \\ -0 \\ 0 \\ 0 \\ 0 \\ 0 \\ \end{array}$ | 0 0% 1 | Definitely disagree | n=9 av.=4.89 md=5 dev.=0.33 |