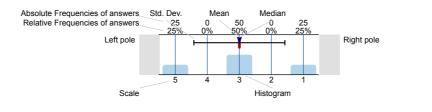
Academic Listening - Gp E (EAL4640/E) No. of responses = 1 (16.67%)



Legend

Question text



n=No. of responses av.=Mean md=Median dev.=Std. Dev. ab.=Abstention




Description of quality symbol

Mean value is below the quality guideline.

Mean is within the range of tolerance for the quality guideline.

Mean value is within the quality guideline.



1.7) The use of QMplus has made an appropriate contribution to this module

The evaluation will not be displayed due to low response rate.

Critical Thinking and Writing for Business Management (EAL4622) No. of responses = 5 (25%)



Legend

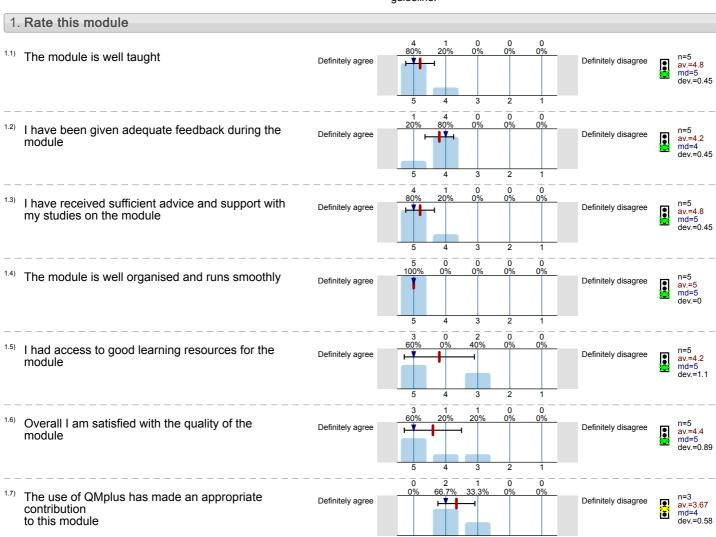
Question text



n=No. of responses av.=Mean md=Median dev.=Std. Dev. ab.=Abstention



- Mean value is below the quality guideline.
- Mean is within the range of tolerance for the quality guideline.
- Mean value is within the quality guideline.

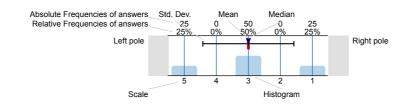


Effective Presentation Skills - Gp N (EAL4650/N) No. of responses = 4 (40%)



Legend

Question text



av.=Mean md=Median dev.=Std. Dev. ab.=Abstention

n=No. of responses



- Mean value is below the quality guideline.
- Mean is within the range of tolerance for the quality guideline.
- Mean value is within the quality guideline.

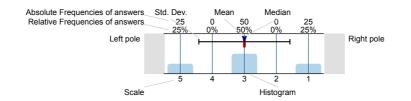


Process of Writing - Gp D (EAL4610/D) No. of responses = 6 (37.5%)



Legend

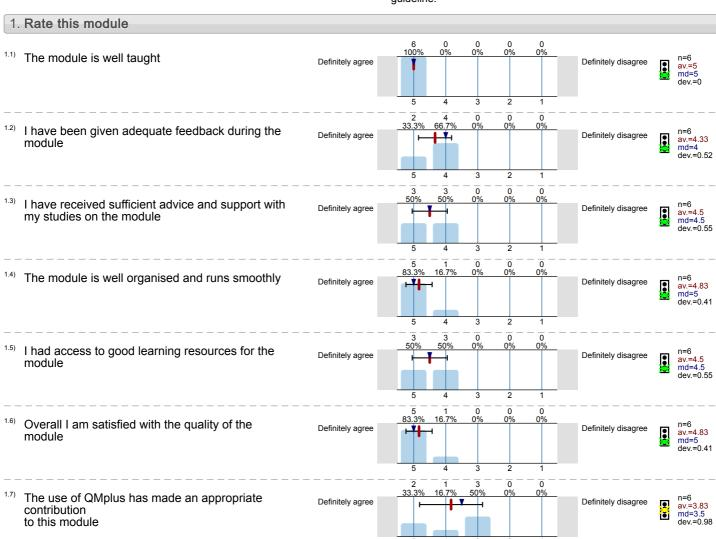
Question text



n=No. of responses av.=Mean md=Median dev.=Std. Dev. ab.=Abstention



- Mean value is below the quality guideline.
- Mean is within the range of tolerance for the quality guideline.
- Mean value is within the quality guideline.

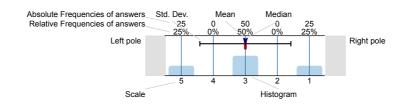


Reading and Writing Critically - Gp C (EAL4710/C) No. of responses = 1 (5.56%)



Legend

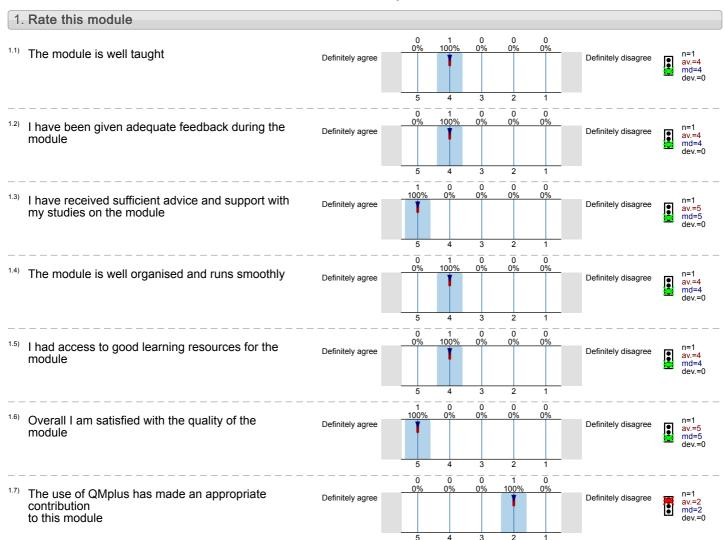
Question text



n=No. of responses av.=Mean md=Median dev.=Std. Dev. ab.=Abstention



- Mean value is below the quality guideline.
- Mean is within the range of tolerance for the quality guideline.
- Mean value is within the quality guideline.

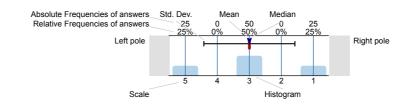


CTWL: LLM Dissertation Writing (EAL4791) () No. of responses = 126 (%)



Legend

Question text



n=No. of responses av.=Mean md=Median dev.=Std. Dev. ab.=Abstention



Description of quality symbol

Mean value is below the quality guideline.

Mean is within the range of tolerance for the quality guideline.

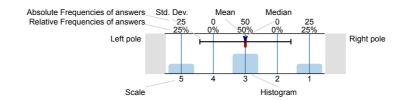


English in Social Settings 2 (EAL3672) () No. of responses = 12 (%)



Legend

Question text



n=No. of responses av.=Mean md=Median dev.=Std. Dev. ab.=Abstention



Description of quality symbol

Mean value is below the quality guideline.

Mean is within the range of tolerance for the quality guideline.

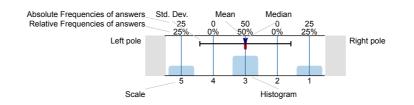


English Pronunciation skills (EAL4680) () No. of responses = 10 (%)



Legend

Question text



n=No. of responses av.=Mean md=Median dev.=Std. Dev. ab.=Abstention



Description of quality symbol

Mean value is below the quality guideline.

Mean is within the range of tolerance for the quality guideline.

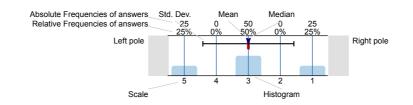


Expand your Vocabulary in English (EAL4720) () No. of responses = 5 (%)



Legend

Question text



n=No. of responses av.=Mean md=Median dev.=Std. Dev. ab.=Abstention



- Mean value is below the quality guideline.
- Mean is within the range of tolerance for the quality guideline.
- Mean value is within the quality guideline.




From Reading to Writing (EAL4690) () No. of responses = 4 (%)



Legend

Question text




n=No. of responses av.=Mean md=Median dev.=Std. Dev. ab.=Abstention



Description of quality symbol

Mean value is below the quality guideline.

Mean is within the range of tolerance for the quality guideline.




Grammar in Context 1 (EAL4732) () No. of responses = 19 (%)



Legend

Question text



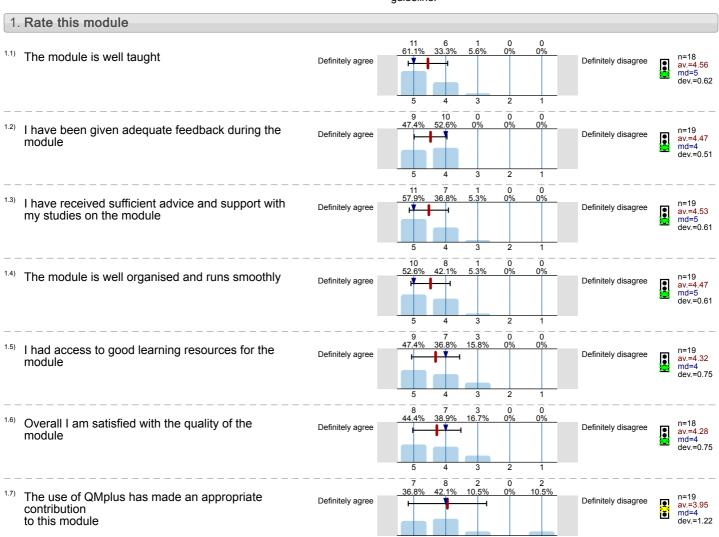
n=No. of responses av.=Mean md=Median dev.=Std. Dev. ab.=Abstention



Description of quality symbol

Mean value is below the quality guideline.

Mean is within the range of tolerance for the quality guideline.

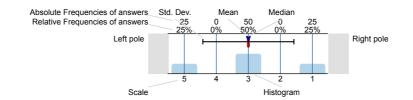


Principles of Academic Writing 2 (EAL4622) () No. of responses = 13 (%)



Legend

Question text



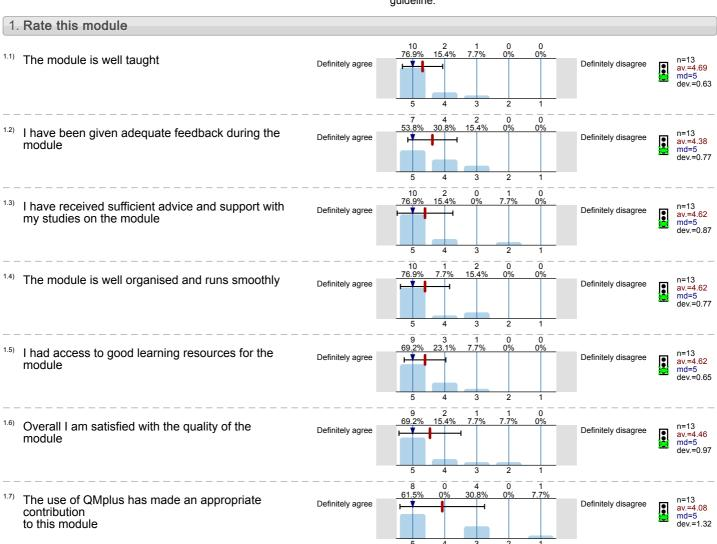
n=No. of responses av.=Mean md=Median dev.=Std. Dev. ab.=Abstention



Description of quality symbol

Mean value is below the quality guideline.

Mean is within the range of tolerance for the quality guideline.




Proofreading and Editing Skills (EAL4740) () No. of responses = 3 (%)



Legend

Question text



n=No. of responses av.=Mean md=Median dev.=Std. Dev. ab.=Abstention



Description of quality symbol

Mean value is below the quality guideline.

Mean is within the range of tolerance for the quality guideline.




Research Writing Workshop (EAL7620) () No. of responses = 8 (%)



Legend

Question text



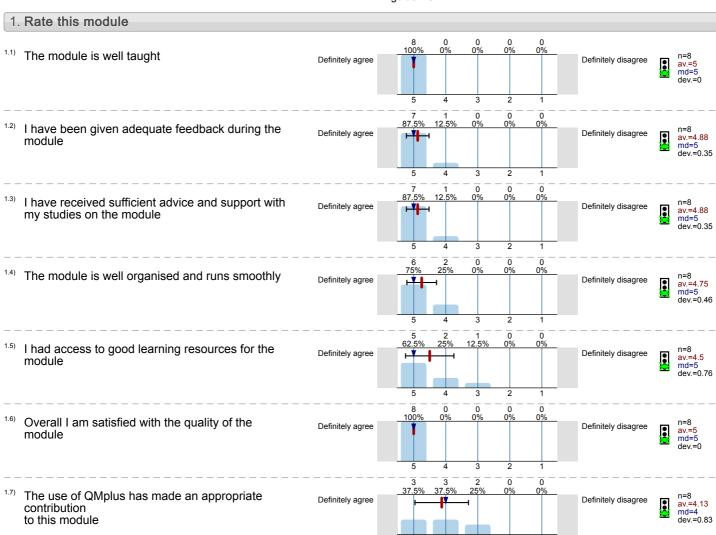
n=No. of responses av.=Mean md=Median dev.=Std. Dev. ab.=Abstention



Description of quality symbol

Mean value is below the quality guideline.

Mean is within the range of tolerance for the quality guideline.



Structuring Arguments and Avoiding Plagiarism (EAL4630) () No. of responses = 6 (%)



Legend

Question text



n=No. of responses av.=Mean md=Median dev.=Std. Dev. ab.=Abstention



- Mean value is below the quality guideline.
- Mean is within the range of tolerance for the quality guideline.
- Mean value is within the quality guideline.

