Accounting for Lawyers (CCLE019) No. of responses = 6 (100%)

Description of quality symbol

1. Rate this module

1.2)

module

^{1.1)} The module is well taught

Legend

Question text

Queen Mary University of London Absolute Frequencies of answers Std. Dev Mear Median Relative Frequencies of answers _0 0% n n=No. of responses Left pole Right pole av.=Mean md=Median dev.=Std. Dev. ab.=Abstention 5 Scale Histogram Quality index Mean value is below the Mean is within the range of Mean value is within the quality guideline. tolerance for the quality quality guideline. guideline. 5 83.3% 0 0 0 0% 0% n=6 av.=4.83 md=5 dev.=0.41 Definitely agree Definitely disagree • 5 3 2

The criteria used in marking on the module have been made clear in advance 1.3) I have been given adequate feedback during the

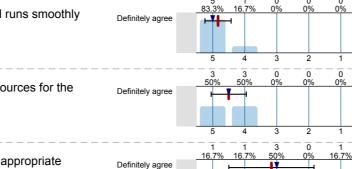
1.4) I have received sufficient advice and support with my studies on the module

^{1.5)} The module is well organised and runs smoothly

1.6) I had access to good learning resources for the module

1.7) The use of QMplus has made an appropriate contribution to this module

1.8) Overall I am satisfied with the quality of the module



6

100%

5

5 83.3%

Ē

5 1

80%

1

5

5

5

5 83.3%

14

5

16.7%

Definitely agree

Definitely agree

Definitely agree

0

16.7%

20%

_

0

3

0

0

0

3

0

0%

3

2

0

0%

2

0%

0

2

0

0%

0

2

0

0

0

0%

Π

1

0

0%

0

0%

1

0 0% n=6 av.=4.83 md=5 dev.=0.41 Definitely disagree •

Definitely disagree

Definitely agree

n=6

n=6 av.=4.83 md=5 dev.=0.41

n=5 av.=4.8 md=5 dev.=0.45

n=6 av.=4.83 md=5

dev.=0.41

av.=4.5 md=4.5 dev.=0.55

n=6 av.=3.17 md=3 dev.=1.33

n=6

• av.=5 md=5 dev.=0

•

.

•

•

۲

Õ

Definitely disagree

Definitely disagree

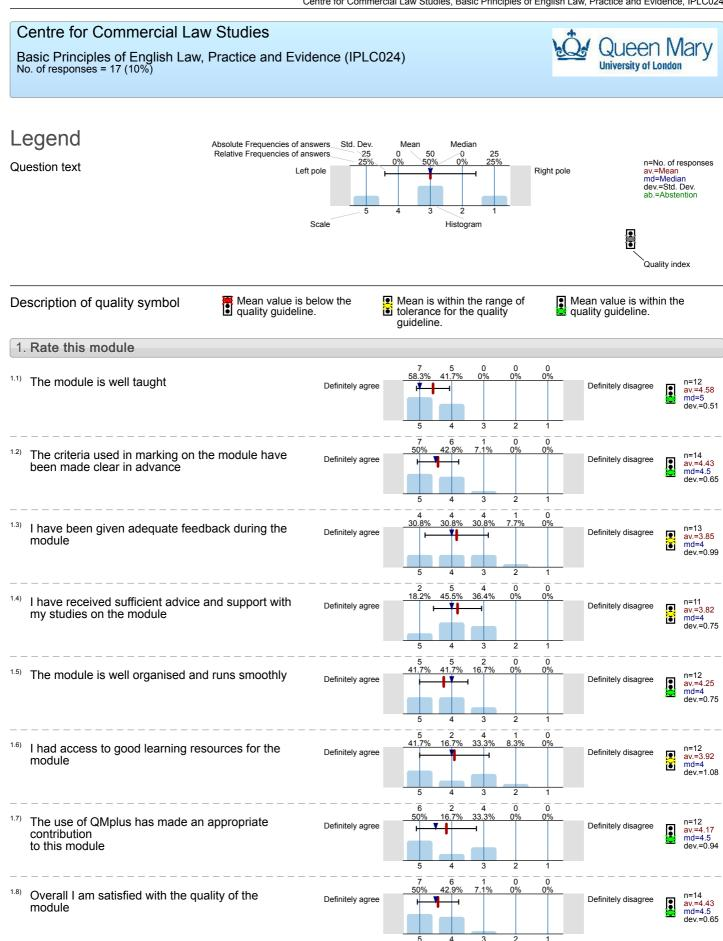
Definitely disagree

Definitely disagree

Definitely disagree

| Centre for Commercial La Banking Law (CCLD300) No. of responses = 8 (47.06%) | w Studies | | | | <u>\</u> | Queer University of L |) IV ondor | lary |
|--|--|------------------|---|---|------------|--------------------------------------|---|--|
| Legend Question text | Absolute Frequencies of ar Relative Frequencies of ar Left | | Mean 0 0% 50% 4 3 | Median 0 25 0% 25% 2 1 distogram | Right pole | av: mdi dev ab: | No. of r =Mean =Media :=Std. =Abste | Dev. ntion |
| Description of quality symbol | Mean value is l quality guidelin | below the e. | Mean is wire tolerance for guideline. | thin the range of or the quality | 🌒 Mea | an value is with llity guideline. | nin th | e |
| 1. Rate this module | | | - | | | | | |
| ^{1.1)} The module is well taught | | Definitely agree | 2 | 2 2 4 5% 25% 50% 4 3 2 | 0 | Definitely disagree | | n=8 av.=2.75 md=2.5 dev.=0.89 |
| ^{1.2)} The criteria used in marking on been made clear in advance | the module have | Definitely agree | 5 | 5 1 1 4% 14.3% 14.3% 4 3 2 | | Definitely disagree | | n=7 av.=3.57 md=4 dev.=0.79 |
| ^{1.3)} I have been given adequate fee module | dback during the | Definitely agree | | 3 4 0 7.5% 50% 0% 4 3 2 | 1 | Definitely disagree | • | n=8 av.=3.13 md=3 dev.=0.99 |
| ^{1.4)} I have received sufficient advice my studies on the module | and support with | Definitely agree | 0% 5 | 3 3 0 0% 50% 0% 4 3 2 | 00% | Definitely disagree | 8 | n=6 av.=3.5 md=3.5 dev.=0.55 |
| ^{1.5)} The module is well organised an | nd runs smoothly | Definitely agree | | 0 4 3 0% 57.1% 42.9% | | Definitely disagree | • | n=7 av.=2.57 md=3 dev.=0.53 |
| ^{1.6)} I had access to good learning re module | esources for the | Definitely agree | 37.5% 5 | 4 0% 12.5% 4 3 2 | | Definitely disagree | | n=8 av.=4.13 md=4 dev.=0.99 |
| ^{1.7)} The use of QMplus has made a contribution to this module | n appropriate | Definitely agree | | 3 0 1 2.5% 0% 12.5% 4 3 2 | | Definitely disagree | | n=8 av.=4.25 md=4.5 dev.=1.04 |
| ^{1.8)} Overall I am satisfied with the q module | uality of the | Definitely agree | | 2 1 4 5% 12.5% 50% | 1 12.5% | Definitely disagree | | n=8 av.=2.5 md=2 dev.=1.07 |

Centre for Commercial Law Studies, Banking Law, CCLD300



Carriage of Goods (QLLM302) No. of responses = 16 (69.57%)

| <u>k</u> | Queen Mary University of London |
|----------|------------------------------------|
| | |

| Legend Question text | Absolute Frequencies of a Relative Frequencies of a Lef | | Mean Median 0,50% 0% 4,3 2 | 25 25% | Right pole | av.=I md= dev.= | o. of responses <mark>Vean</mark> Median Std. Dev. Abstention |
|--|---|------------------|---|---|----------------|---|---|
| | | Scale | Histogran | m | | Qual | ity index |
| Description of quality symbol | Mean value is guality guidelin | below the le. | Mean is within th tolerance for the guideline. | | 💽 M | ean value is withi aality guideline. | n the |
| 1. Rate this module | | | | | | | |
| ^{1.1)} The module is well taught | | Definitely agree | 9 56.3% 31.3% 6 5 4 | 3 2 | 0 0% | Definitely disagree | n=16 av.=4.38 md=5 dev.=0.89 |
| ^{1.2)} The criteria used in marking been made clear in advance | on the module have | Definitely agree | | 3 1 8.8% 6.3% 1 3 2 | | Definitely disagree | n=16 av.=4.13 md=4 dev.=0.96 |
| ^{1.3)} I have been given adequate a module | feedback during the | Definitely agree | 8 3 50% 18.8% 1 | 2.5% 18.8% 3 2 | | Definitely disagree | n=16 av.=4 md=4.5 dev.=1.21 |
| ^{1.4)} I have received sufficient adv my studies on the module | rice and support with | Definitely agree | | | 1 6.3% 1 | Definitely disagree | n=16 av.=4.13 md=4.5 dev.=1.2 |
| ^{1.5)} The module is well organised | and runs smoothly | Definitely agree | 9 2 56.3% 12.5% 1 | 3 1 8.8% 6.3% 1 3 2 | 1 6.3% 1 | Definitely disagree | n=16 av.=4.06 md=5 dev.=1.29 |
| ^{1.6)} I had access to good learning module | g resources for the | Definitely agree | 8 7 50% 43.8% (e) 5 4 | 1 0 5.3% 0% 3 2 | | Definitely disagree | n=16 av.=4.44 md=4.5 dev.=0.63 |
| ^{1.7)} The use of QMplus has made contribution to this module | e an appropriate | Definitely agree | | 1 0 5.3% 0% 3 2 | 1 | Definitely disagree | n=16 av.=4.44 md=4.5 dev.=0.63 |
| ^{1.8)} Overall I am satisfied with the module | e quality of the | Definitely agree | | 1 2 3.3% 12.5% 1 3 2 | | Definitely disagree | n=16 av.=4.25 md=5 dev.=1.06 |



Centre for Commercial Law Studies Queen Mary Charterparties: Law and Practice (QLLM182) University of London No. of responses = 21 (91.3%) Legend Absolute Frequencies of answers Std. Dev Mear Median Relative Frequencies of answers _0 0% n n=No. of responses Question text Left pole Right pole av.=Mean md=Median dev.=Std. Dev. ab.=Abstention 5 Scale Histogram Quality index Description of quality symbol Mean value is below the Mean is within the range of Mean value is within the quality guideline. tolerance for the quality quality guideline. guideline. 1. Rate this module 14 66.79 0 0 0% ^{1.1)} The module is well taught n=21 av.=4.62 md=5 dev.=0.59 Definitely agree Definitely disagree н • 5 3 2 6 q 0 3 31.6% 47 .4% 15.8% 5 1.2) The criteria used in marking on the module have n=19 Definitely agree Definitely disagree av.=4.05 md=4 dev.=0.85 • been made clear in advance 3 2 5 8 0 8 3 38.1% 1.3) 38.1% 14.3% 9 5% 0% n=21 av.=4.05 md=4 dev.=0.97 I have been given adequate feedback during the Definitely agree Definitely disagree • module 5 Δ 3 10 Λ 3 0 1.4) I have received sufficient advice and support with n=20 av.=4.05 md=4 dev.=1 Definitely agree Definitely disagree . my studies on the module 5 12 0 3 57.1% 23.8% 14.3% 4.8% 0% ^{1.5)} The module is well organised and runs smoothly n=21 av.=4.33 md=5 Ţ Definitely agree Definitely disagree • dev.=0.91 5 3 2 14 66.7% 5 0 0 23.8% 1.6) 0% n=21 av.=4.57 md=5 dev.=0.68 I had access to good learning resources for the Definitely agree Definitely disagree Ţ • module 5 3 0 15 4 1 0 75% 5 1.7) 20 The use of QMplus has made an appropriate n=20 Definitely agree цŤ Definitely disagree av.=4.7 md=5 dev.=0.57 • contribution to this module 5 3 2 12 0 0 60% 35% 5% 0% 0% 1.8) n=20 av.=4.55 md=5 dev.=0.6 Overall I am satisfied with the quality of the Definitely agree H Definitely disagree • module 5 3 2

Competition Law (IPLC020) No. of responses = 11 (11.83%)



| Legend Question text | Absolute Frequencies of a Relative Frequencies of a Lef | | Mean Median 0% 50% 0% 4 3 2 Histogram | 25 25% Right po | ole av=1) md=N dev= ab.=A | , of responses lean fedian Std. Dev, ibstention |
|---|---|------------------|--|--|--|---|
| Description of quality symbol | Mean value is quality guidelin | below the le. | Mean is within the tolerance for the q guideline. | range of uality | Mean value is within quality guideline. | n the |
| 1. Rate this module | | | | | | |
| ^{1.1)} The module is well taught | | Definitely agree | | 3 2 2 3% 18.2% 18.2% | Definitely disagree | n=11 av.=3 md=3 dev.=1.41 |
| ^{1.2)} The criteria used in marking or been made clear in advance | n the module have | Definitely agree | | 3 2 1 3% 18.2% 9.1% 3 2 1 | Definitely disagree | n=11 av.=3.27 md=3 dev.=1.27 |
| ^{1.3)} I have been given adequate fe module | edback during the | Definitely agree | | $ \frac{3}{3} - \frac{1}{0} - 1$ | Definitely disagree | n=10 av.=4.1 md=4 dev.=0.88 |
| ^{1.4)} I have received sufficient advid my studies on the module | ce and support with | Definitely agree | The second secon | 3 2 0 3% 20% 0% 3 2 1 | Definitely disagree | n=10 av.=3.5 md=3.5 dev.=1.08 |
| ^{1.5)} The module is well organised | and runs smoothly | Definitely agree | | | Definitely disagree | n=9 av.=3.11 md=3 dev.=1.17 |
| ^{1.6)} I had access to good learning module | resources for the | Definitely agree | | 2 - 1 - 1 - 1 - 1 - 1 - 1 - 1 - 1 - 1 - | Definitely disagree | ■ n=11 av.=3.45 md=4 dev.=1.13 |
| ^{1.7)} The use of QMplus has made contribution to this module | an appropriate | Definitely agree | | 3 1 2 3% 9.1% 18.2% 3 2 1 | Definitely disagree | n=11 av.=3.18 md=3 dev.=1.4 |
| ^{1.8)} Overall I am satisfied with the module | quality of the | Definitely agree | 9.1% 27.3% 27. | 3 2 2 3% 18.2% 18.2% 3 2 1 | Definitely disagree | n=11 av.=2.91 md=3 dev.=1.3 |

Copyright and Designs Law (IPLC022) No. of responses = 18 (19.35%)



| Legend Question text | Absolute Frequencies of ar Relative Frequencies of ar Lefi | | Mean Median 0 50 0 25 0% 50% 0% 25% 4 3 2 1 Histogram | Right pole | av.=Me md=M dev.=S | |
|---|--|------------------|--|---|--|---------------------------------------|
| | | | | | _ | rindex |
| Description of quality symbol | Mean value is l quality guidelin | below the e. | Mean is within the range tolerance for the quality guideline. | e of 🚺 M | ean value is within uality guideline. | the |
| 1. Rate this module | | | | | | |
| ^{1.1)} The module is well taught | | Definitely agree | 46.7% 8 0% 46.7% 53.3% 0% 5 4 3 | 0 0 0% 0% 2 1 | Definitely disagree | n=15 av.=4.47 md=4 dev.=0.52 |
| ^{1.2)} The criteria used in marking c been made clear in advance | on the module have | Definitely agree | 3 9 2 20% 60% 13.3% 6 5 4 3 | 2 1 | | n=15 av.=3.93 md=4 dev.=0.8 |
| ^{1.3)} I have been given adequate for module | eedback during the | Definitely agree | $ \begin{array}{cccccccccccccccccccccccccccccccccccc$ | 2 0 4.3% 0% 2 1 | | n=14 av.=3.64 md=4 dev.=0.93 |
| ^{1.4)} I have received sufficient advi my studies on the module | ice and support with | Definitely agree | 2 9 3 14.3% 64.3% 21.4% 5 4 3 | <u>0</u> | | n=14 av.=3.93 md=4 dev.=0.62 |
| ^{1.5)} The module is well organised | and runs smoothly | Definitely agree | 7 5 1 53.8% 38.5% 7.7% 1 1 5 4 3 | <u>0</u> | Definitely disagree | n=13 av.=4.46 md=5 dev.=0.66 |
| ^{1.6)} I had access to good learning module | resources for the | Definitely agree | 4 8 3 26.7% 53.3% 20% | <u>0</u> | Definitely disagree | n=15 av.=4.07 md=4 dev.=0.7 |
| ^{1.7)} The use of QMplus has made contribution to this module | an appropriate | Definitely agree | $ \begin{array}{cccccccccccccccccccccccccccccccccccc$ | <u>0</u> <u>0</u> <u>0</u> <u>0%</u> <u>0%</u> <u>2</u> 1 | Definitely disagree | n=14 av.=4.21 md=4 dev.=0.7 |
| ^{1.8)} Overall I am satisfied with the module | quality of the | Definitely agree | $ \begin{array}{cccccccccccccccccccccccccccccccccccc$ | 0 0 0% 0% 2 1 | Definitely disagree | n=15 av.=4.33 md=4 dev.=0.62 |

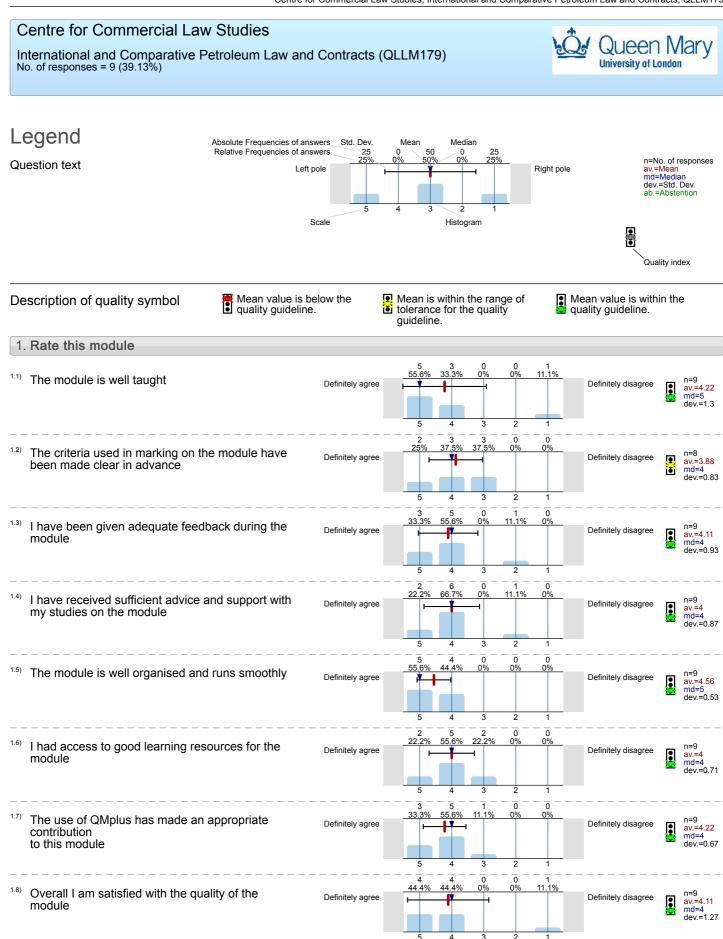
Economics of Competition Law (QLLM307) No. of responses = 7 (175%)



| Legend Question text | Absolute Frequencies of ar Relative Frequencies of ar Lef | | Mean Median 0 50% 0 2 0% 50% 0% 2 4 3 2 Histogram | 25 15% Right pole | av.=Me md=M dev.=S | edian td. Dev. ostention |
|--|---|---------------------------------------|--|-------------------------------|--|---------------------------------------|
| Description of quality symbol | Mean value is l quality guidelin | pelow the e. | Mean is within the ratio tolerance for the quadratic guideline. | ange of 💽 l ality | Mean value is within quality guideline. | the |
| 1. Rate this module | | | | | | |
| ^{1.1)} The module is well taught | | Definitely agree | 28.6% 71.4% 0% 5 4 3 | | Definitely disagree | n=7 av.=4.29 md=4 dev.=0.49 |
| ^{1.2)} The criteria used in marking of been made clear in advance | n the module have | — — — — — — — — — — — — — — — — — — — | 14.3% 42.9% 28.69 5 4 3 | 1 0 % 14.3% 0% → 2 1 | | n=7 av.=3.57 md=4 dev.=0.98 |
| ^{1.3)} I have been given adequate fe module | edback during the | Definitely agree | $ \begin{array}{cccccccccccccccccccccccccccccccccccc$ | | Definitely disagree | n=7 av.=4.14 md=4 dev.=0.69 |
| ^{1.4)} I have received sufficient advid my studies on the module | ce and support with | Definitely agree | $ \begin{array}{c} - & 4 & 3 & 0 \\ 57.1\% & 42.9\% & 0\% \\ \hline & & & & & \\ & & & & & \\ & & & & & & $ | | Definitely disagree | n=7 av.=4.57 md=5 dev.=0.53 |
| ^{1.5)} The module is well organised | and runs smoothly | Definitely agree | 1 6 0 14.3% 85.7% 0% 5 4 3 | | Definitely disagree | n=7 av.=4.14 md=4 dev.=0.38 |
| ^{1.6)} I had access to good learning module | resources for the | Definitely agree | 28.6% 57.1% 14.39 5 4 3 | | Definitely disagree | n=7 av.=4.14 md=4 dev.=0.69 |
| ^{1.7)} The use of QMplus has made contribution to this module | an appropriate | Definitely agree | $ \begin{array}{cccccccccccccccccccccccccccccccccccc$ | | Definitely disagree | n=6 av.=4.5 md=4.5 dev.=0.55 |
| ^{1.8)} Overall I am satisfied with the module | quality of the | Definitely agree | 2 5 0 28.6% 71.4% 0% 5 4 3 | | Definitely disagree | n=7 av.=4.29 md=4 dev.=0.49 |

Insurance Contracts (QLLM141) No. of responses = 12 (92.31%) Queen Mary

| Legend Question text | Absolute Frequencies of ans Relative Frequencies of ans Left | swers 25 25% | Mean Med 0 50 0 0% 50% 0% 4 3 2 Histog | 25 25% | Right pole | av.= md= dev: ab.= | o. of re Mean Media Std. I Abster | Dev. htion |
|--|--|------------------|--|---|---------------|---|---|---------------------------------------|
| Description of quality symbol | Mean value is b quality guideline | elow the | Mean is within tolerance for the guideline. | the range of e quality | P M | ean value is withi uality guideline. | in the | 9 |
| 1. Rate this module | | | | | | | | |
| ^{1.1)} The module is well taught | | Definitely agree | 10 2 83,3% 16.7% | 0 0 0% 0% 3 2 | 0% | Definitely disagree | | n=12 av.=4.83 md=5 dev.=0.39 |
| ^{1.2)} The criteria used in marking on the been made clear in advance | e module have | Definitely agree | 5 4 | | 0% 0% 1 | Definitely disagree | | n=12 av.=4.58 md=5 dev.=0.51 |
| ^{1.3)} I have been given adequate feedba module | ack during the | Definitely agree | 5 7 41.7% 58.3% 5 4 | | 0% | Definitely disagree | | n=12 av.=4.42 md=4 dev.=0.51 |
| ^{1.4)} I have received sufficient advice ar my studies on the module | nd support with | Definitely agree | 5 4 | | 0% 0% 1 | Definitely disagree | | n=12 av.=4.58 md=5 dev.=0.51 |
| ^{1.5)} The module is well organised and | runs smoothly | Definitely agree | 9 2 81.8% 18.2% | | 0% 0% 1 | Definitely disagree | | n=11 av.=4.82 md=5 dev.=0.4 |
| ^{1.6)} I had access to good learning reso module | urces for the | Definitely agree | | 3 2 | | Definitely disagree | | n=12 av.=4.58 md=5 dev.=0.67 |
| ^{1.7)} The use of QMplus has made an a contribution to this module | ppropriate | Definitely agree | 5 4 | <u>2</u> <u>0</u> 16.7% <u>0%</u> 3 2 | 0 0% 1 | Definitely disagree | | n=12 av.=4.42 md=5 dev.=0.79 |
| ^{1.8)} Overall I am satisfied with the qual module | ity of the | Definitely agree | | | 0% 0% | Definitely disagree | | n=12 av.=4.75 md=5 dev.=0.45 |



Centre for Commercial Law Studies Queen Mary International Energy Transactions (QLLM152) No. of responses = 33 (78.57%) University of London Legend Absolute Frequencies of answers Std. Dev Mear Median Relative Frequencies of answers _0 0% n 50 n=No. of responses Question text Left pole Right pole av.=Mean md=Median dev.=Std. Dev. ab.=Abstention 5 Scale Histogram Quality index Mean value is below the Mean is within the range of Mean value is within the Description of quality symbol quality guideline. tolerance for the quality quality guideline. guideline. 1. Rate this module 16 48.5% 2 0 0 0% ^{1.1)} The module is well taught 45.5% n=33 av.=4.39 md=4 dev.=0.61 Definitely agree Definitely disagree • 5 3 2 12 5.4% 5 0 15 45.5% 36 15. . 2% 1.2) The criteria used in marking on the module have n=33 Definitely agree Definitely disagree n=33 av.=4.21 md=4 dev.=0.93 • been made clear in advance 5 3 2 13 9 0 9 28.1% 28.1% 1.3) 40.6% 0% 3.1% n=32 av.=4.03 md=4 dev.=1 I have been given adequate feedback during the Definitely agree Definitely disagree • module 5 12 36.4% 17 3 0 51 9. .5% 1.4) I have received sufficient advice and support with n=33 av.=4.33 md=5 dev.=0.89 Definitely agree Ľ, Definitely disagree . my studies on the module 5 3 2 1 12 16 0 0 5 48.5% 36.4% 15.2% 09 0% ^{1.5)} The module is well organised and runs smoothly n=33 av.=4.33 md=4 Definitely agree t Definitely disagree -• dev.=0.74 5 Δ 3 2 21 63.6% 8 3 0 24.2% 1.6) 3% n=33 av.=4.45 md=5 dev.=0.9 I had access to good learning resources for the Definitely agree Definitely disagree н : module 3 5 9 0 23 0 1 69.7 27.3% 1.7) n=33 av.=4.61 md=5 dev.=0.79 The use of QMplus has made an appropriate Definitely agree Definitely disagree . 1 • contribution to this module 5 3 2 14 0 17 42.4% 51.5% 3% 0% 3% 1.8) n=33 av.=4.39 md=5 dev.=0.83 Overall I am satisfied with the quality of the Definitely agree Ĥ Definitely disagree • module 2

5

Δ

3

International Refugee Law (QLLM176) No. of responses = 18 (85.71%)



| | estion text | Absolute Frequencies of ar Relative Frequencies of ar Lef | | Mean Media 0%50%0% 4 3 2 Histogra | 25 25% H | Right pole | av.=h mdd=1 dev.= ab.=/ | b. of responses Aean Vedian •Std. Dev. Abstention ity index |
|-------------|--|---|------------------|---|---|----------------|--|--|
| De | scription of quality symbol | Mean value is l quality guidelin | below the e. | Mean is within the tolerance for the guideline. | he range of e quality | 💽 M | lean value is withi uality guideline. | n the |
| 1. | Rate this module | | | | | | | |
| 1.1) | The module is well taught | | Definitely agree | 16 1 88.9% 5.6% | 1 0 5.6% 0% | 00% | Definitely disagree | n=18 av.=4.83 md=5 dev.=0.51 |
| 1.2) | The criteria used in marking on the been made clear in advance | ne module have | Definitely agree | 12 6 66.7% 33.3% | | 0 0% | Definitely disagree | n=18 av.=4.67 md=5 dev.=0.49 |
| — — 1.3) | I have been given adequate feed module | back during the | Definitely agree | 9 50% 44.4% | $ \begin{array}{c c} \hline 0 & 0\\ 0\% & 0\%\\ \hline 1 & & \\ 3 & 2 \end{array} $ | 1 5.6% 1 | Definitely disagree | n=18 av.=4.33 md=4.5 dev.=0.97 |
| 1.4) | I have received sufficient advice a my studies on the module | and support with | Definitely agree | 11 6 64.7% 35.3% | | 0 | Definitely disagree | n=17 av.=4.65 md=5 dev.=0.49 |
| 1.5) | The module is well organised and | d runs smoothly | Definitely agree | 17 1 94.4% 5.6% | | 0% 0% | Definitely disagree | n=18 av.=4.94 md=5 dev.=0.24 |
| | I had access to good learning res module | sources for the | Definitely agree | 9 52.9% 47.1% 5 5 4 | | 0 0% 1 | Definitely disagree | n=17 av.=4.53 md=5 dev.=0.51 |
| | The use of QMplus has made an contribution to this module | appropriate | Definitely agree | 14 4 77.8% 22.2% ↓↓↓↓ 5 4 | $ \begin{array}{c ccccccccccccccccccccccccccccccccccc$ | 0 0% 1 | Definitely disagree | n=18 av.=4.78 md=5 dev.=0.43 |
| | Overall I am satisfied with the qua module | ality of the | Definitely agree | 15 2 83.3% 11.1% | 1 0 5.6% 0% 3 2 | 0 0% 1 | Definitely disagree | n=18 av.=4.78 md=5 dev.=0.55 |

Centre for Commercial Law Studies Queen Mary Law and Economics I (for Lawyers) (CCLE001) No. of responses = 11 (122.22%) University of London Legend Absolute Frequencies of answers Std. Dev Mear Median Relative Frequencies of answers _0 0% n n=No. of responses Question text Left pole Right pole av.=Mean md=Median dev.=Std. Dev. ab.=Abstention 5 Scale Histogram Quality index Mean value is below the Mean is within the range of Mean value is within the Description of quality symbol quality guideline. tolerance for the quality quality guideline. guideline. 1. Rate this module 11 100% 0 0 0 0 0% ^{1.1)} The module is well taught 0% n=11 Definitely agree Definitely disagree av.=5 md=5 dev.=0 : 5 3 2 3 Δ 0 0 , 3% 36.4% 36.4% 27 1.2) The criteria used in marking on the module have n=11 Definitely agree Definitely disagree av.=3.91 md=4 dev.=0.83 ۲ been made clear in advance ٥ 3 2 5 6 0 0 9.1% 1.3) 54.5% 0% 0% n=11 av.=4.45 md=5 dev.=0.69 I have been given adequate feedback during the , Definitely agree Definitely disagree • module 6 1.5% 0 0 Π 54 45.5% 1.4) I have received sufficient advice and support with n=11 av.=4.45 md=4 dev.=0.52 Definitely agree . Definitely disagree : my studies on the module 5 3 2 1 9 0 0 0 81.8% 18.2% 0 09 0% ^{1.5)} The module is well organised and runs smoothly n=11 av.=4.82 md=5 dev.=0.4 Ť. Definitely agree Definitely disagree • 5 Δ 3 2 0 11 0 0 0 100% 1.6) 0% 0% I had access to good learning resources for the n=11 Definitely agree Definitely disagree av.=5 md=5 dev.=0 : module 5 3 2 8 1 0 0 72.7% 18.2% q 0 1.7) The use of QMplus has made an appropriate n=11 Definitely agree Ē Definitely disagree av.=4.64 md=5 dev.=0.67 • contribution to this module 5 3 2 0 0 0 10 90.9% 9.1% 0% 0% 0% 1.8) n=11 av.=4.91 md=5 dev.=0.3 Overall I am satisfied with the quality of the Definitely agree Definitely disagree • module 5 3 2 Δ

Marine Insurance Law (QLLM300) No. of responses = 18 (78.26%)

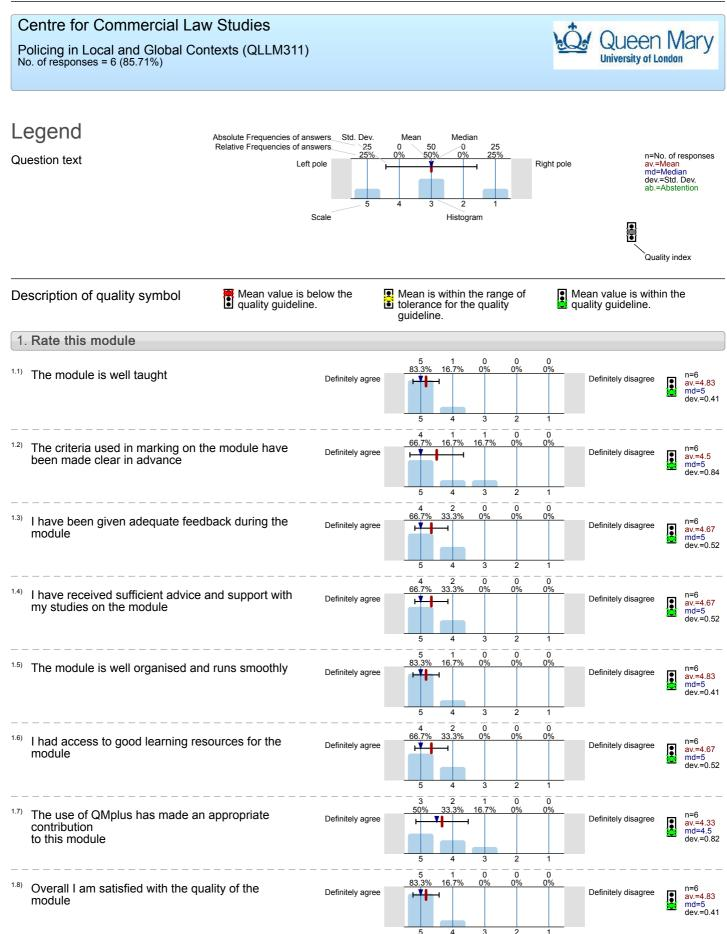


| Legend Question text | Absolute Frequencies of ar Relative Frequencies of ar Lef | | Mean Median 0% 50% 0% 25% 4 3 2 1 Histogram | Right pole | n=No. of responses av.=Meain md=Median dev.=Std. Dev. ab.=Abstention |
|---|---|------------------|--|----------------|--|
| Description of quality symbol | Mean value is l quality guidelin | below the e. | Mean is within the range of tolerance for the quality guideline. | M | ean value is within the ality guideline. |
| 1. Rate this module | | | | | |
| ^{1.1)} The module is well taught | | Definitely agree | $ \begin{array}{cccccccccccccccccccccccccccccccccccc$ | 0 0% 1 | Definitely disagree av.=4.06 md=4 dev.=0.87 |
| ^{1.2)} The criteria used in marking on been made clear in advance | the module have | Definitely agree | 5 4 3 2 | 1 5.6% | Definitely disagree av=3.67 md=4 dev.=1.19 |
| ^{1.3)} I have been given adequate fee module | dback during the | Definitely agree | $\begin{array}{c ccccccccccccccccccccccccccccccccccc$ | 1 5.6% 1 | Definitely disagree n=18 av.=3.44 md=3 dev.=1.15 |
| ^{1.4)} I have received sufficient advice my studies on the module | and support with | Definitely agree | 5 4 3 2 | 1 5.6% 1 | Definitely disagree n=18 av.=3.67 md=4 dev.=1.14 |
| ^{1.5)} The module is well organised a | nd runs smoothly | Definitely agree | 3 16.7% 44.4% 33.3% 0% 16.7% 44.4% 33.3% 0% 5 4 3 2 | 1 5.6% 1 | Definitely disagree n=18 av.=3.67 md=4 dev.=0.97 |
| ^{1.6)} I had access to good learning re module | esources for the | Definitely agree | $\begin{array}{c ccccccccccccccccccccccccccccccccccc$ | 1 5.6% 1 | Definitely disagree n=18 av.=4.06 md=4 dev.=1.06 |
| ^{1.7)} The use of QMplus has made a contribution to this module | n appropriate | Definitely agree | 8 6 3 0 44.4% 33.3% 16.7% 0% 1 5 4 3 2 | 1 5.6% 1 | Definitely disagree n=18 av.=4.11 md=4 dev.=1.08 |
| ^{1.8)} Overall I am satisfied with the q module | uality of the | Definitely agree | 5 4 3 2 | 0% | Definitely disagree n=18 av.=4 md=4 dev.=0.91 |

Patent Law (IPLC023) No. of responses = 68 (73.12%)



| Legend Question text | | | Mean Med 0 50 0 0% 50% 0% 4 3 2 Histor | 25 25% | Right pole | av= md= dev: ab= | o. of responses Mean Median =Std. Dev. Abstention |
|--|--------------------------------------|------------------|--|--|-------------------------|---|---|
| Description of quality symbol | Mean value is t quality guideline | below the e. | Mean is within tolerance for the guideline. | | 💽 M 💆 qu | ean value is withi uality guideline. | in the |
| 1. Rate this module | | | | | | | |
| ^{1.1)} The module is well taught | | Definitely agree | $ \begin{array}{c} 19 & 37 \\ 31.1\% & 60.7\% \\ 5 & 4 \end{array} $ | 5 0 8.2% 0% | 0 0% | Definitely disagree | n=61 av.=4.23 md=4 dev.=0.59 |
| ^{1.2)} The criteria used in marking on been made clear in advance | the module have | | 10 34 <u>15.4% 52.3%</u> | 15 6 23.1% 9.2% | | Definitely disagree | n=65 av.=3.74 md=4 dev.=0.83 |
| ^{1.3)} I have been given adequate fee module | edback during the | Definitely agree | 8 10 <u>12.7% 15.9%</u> | | <u>5</u> <u>7.9%</u> | Definitely disagree | n=63 av.=3 md=3 dev.=1.12 |
| ^{1.4)} I have received sufficient advice my studies on the module | e and support with | | 9 <u>30</u> <u>14.3%</u> 47.6% | 20 4 31.7% 6.3% | | Definitely disagree | n=63 av.=3.7 md=4 dev.=0.8 |
| ^{1.5)} The module is well organised a | nd runs smoothly | Definitely agree | 22 31 32.8% 46.3% | 10 4 14.9% 6% | | Definitely disagree | n=67 av.=4.06 md=4 dev.=0.85 |
| ^{1.6)} I had access to good learning module | esources for the | Definitely agree | 18 34 27.7% 52.3% 5 4 | 11 2 16.9% 3.1% | 0 0% 1 | Definitely disagree | n=65 av.=4.05 md=4 dev.=0.76 |
| ^{1.7)} The use of QMplus has made a contribution to this module | an appropriate | Definitely agree | 24 19 40% 31.7% 5 4 | - 14 - 3 23.3% 5% - 1 3 2 | | Definitely disagree | n=60 av.=4.07 md=4 dev.=0.92 |
| ^{1.8)} Overall I am satisfied with the q module | juality of the | Definitely agree | 19 31.1% 55.7% 5 4 | 8 0 13.1% 0% 3 2 | | Definitely disagree | n=61 av.=4.18 md=4 dev.=0.65 |

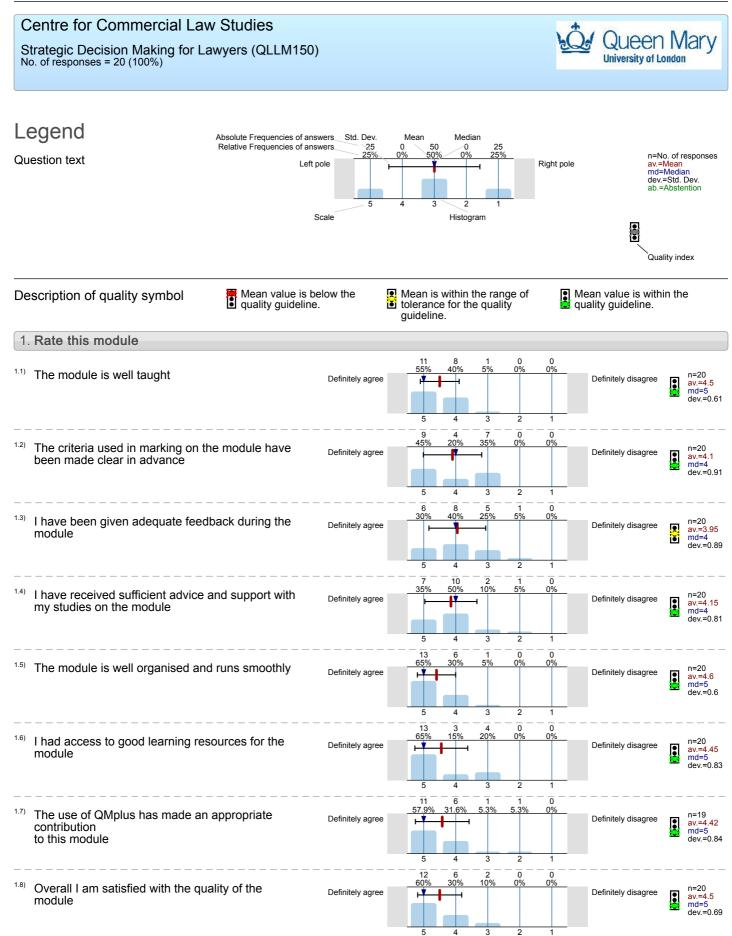


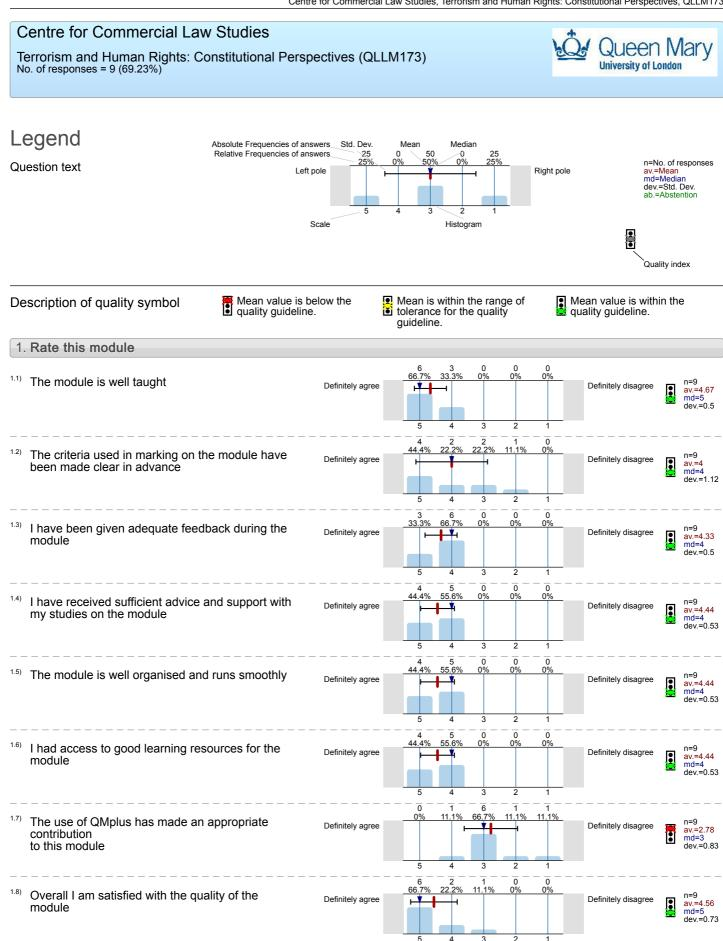
Principles of Regulation (QLLM155) No. of responses = 6 (100%)



| Legend Question text | Absolute Frequencies of ar Relative Frequencies of ar Lef | | Mean Mediau 0 50 0 0% 50% 0% 4 3 2 Histogra | 25 25% 1 | Right pole | av.=I md= dev.= | o. of responses Mean Median -Std. Dev. Abstention |
|--|---|------------------|---|---|--------------|---|---|
| | | State | FISIOGIA | 111 | | Qual | ity index |
| Description of quality symbol | Mean value is quality guidelin | below the e. | Mean is within the tolerance for the guideline. | ne range of quality | I Mi | ean value is withi Jality guideline. | n the |
| 1. Rate this module | | | | | | | |
| ^{1.1)} The module is well taught | | Definitely agree | 66.7% 33.3% | 0 0% 0% 3 2 | 00% | Definitely disagree | n=6 av.=4.67 md=5 dev.=0.52 |
| ^{1.2)} The criteria used in marking been made clear in advance | on the module have | Definitely agree | 5 83.3% 16.7% | | | Definitely disagree | n=6 av.=4.83 md=5 dev.=0.41 |
| ^{1.3)} I have been given adequate module | feedback during the | Definitely agree | 5 83.3% 16.7% | | 0 0% 1 | Definitely disagree | n=6 av.=4.83 md=5 dev.=0.41 |
| ^{1.4)} I have received sufficient adv my studies on the module | rice and support with | Definitely agree | <u>3</u> 2 60% 40% | 0 0 0% 0% 3 2 | 0 0% 1 | Definitely disagree | n=5 av.=4.6 md=5 dev.=0.55 |
| ^{1.5)} The module is well organised | and runs smoothly | Definitely agree | 66.7% 33.3% | 0 0% 0% 3 2 | 0 0% 1 | Definitely disagree | n=6 av.=4.67 md=5 dev.=0.52 |
| ^{1.6)} I had access to good learning module | g resources for the | Definitely agree | 6 0 100% 0% | <u>0</u> | 0 0% 1 | Definitely disagree | n=6 av.=5 md=5 dev.=0 |
| ^{1.7)} The use of QMplus has made contribution to this module | e an appropriate | Definitely agree | 5 83.3% 16.7% 5 4 | | 0% 0% | Definitely disagree | n=6 av.=4.83 md=5 dev.=0.41 |
| ^{1.8)} Overall I am satisfied with the module | e quality of the | Definitely agree | 66.7% 33.3% | | 0 0% 1 | Definitely disagree | n=6 av.=4.67 md=5 dev.=0.52 |

Centre for Commercial Law Studies Queen Mary Regulation of Financial Markets (CCLD304) University of London No. of responses = 7(46.67%)Legend Absolute Frequencies of answers Std. Dev Mear Median Relative Frequencies of answers _0 0% n 50 n=No. of responses Question text Left pole Right pole av.=Mean md=Median dev.=Std. Dev. ab.=Abstention 5 Scale Histogram Quality index Description of quality symbol Mean value is below the Mean is within the range of Mean value is within the quality guideline. tolerance for the quality quality guideline. guideline. 1. Rate this module 4 57.1% 0 0 0 0% 0% ^{1.1)} The module is well taught n=7 av.=4.57 md=5 dev.=0.53 Definitely agree Definitely disagree A • 5 3 2 2 3 0 0 16.7% 33.3% 1.2) The criteria used in marking on the module have n=6 av.=4.17 md=4 dev.=0.75 Definitely agree Definitely disagree • been made clear in advance 3 2 5 0 0 <u>57.1%</u> 1.3) 28.6% 14.3% 0% 0% n=7 av.=3.71 md=3 dev.=0.95 I have been given adequate feedback during the Definitely agree Definitely disagree module Õ 3 4 2 0 0 57. 28.6% 14 . .3% . 1% 1.4) I have received sufficient advice and support with n=7 av.=3.86 md=4 dev.=0.69 Definitely agree 1 Definitely disagree e H my studies on the module Õ 5 0 0 5 71.4% 0% 14.3% 14 .3% 0% ^{1.5)} The module is well organised and runs smoothly n=7 av.=4.29 md=5 dev.=1.25 Definitely agree Definitely disagree • 3 5 2 5 2 0 0 0 71.4% 28.6% 1.6) 0% n=7 av.=4.29 md=4 dev.=0.49 I had access to good learning resources for the Definitely agree Definitely disagree . • module 5 3 0 4 2 1 0 57 28.6% 14 .1% 0 3% 0 1.7) n=7 av.=4.29 md=5 dev.=1.11 The use of QMplus has made an appropriate Definitely agree Definitely disagree • contribution to this module 3 2 4 0 0 0 57.1% 42.9% 0% 0% 0% 1.8) n=7 av.=4.43 md=4 dev.=0.53 Overall I am satisfied with the quality of the Definitely agree Definitely disagree Ż, • module 2 3





Centre for Commercial Law Studies Queen Mary Trade Mark Law (IPLC021) No. of responses = 16 (17.2%) University of London Legend Absolute Frequencies of answers Std. Dev Mear Median Relative Frequencies of answers _0 0% n n=No. of responses Question text Left pole Right pole av.=Mean md=Median dev.=Std. Dev. ab.=Abstention 5 Scale Histogram Quality index Description of quality symbol Mean value is below the Mean is within the range of Mean value is within the quality guideline. tolerance for the quality quality guideline. guideline. 1. Rate this module 0 0% ^{1.1)} The module is well taught n=14 av.=4.36 md=4 dev.=0.63 Definitely agree Definitely disagree • 3 5 2 q 0 69.2% 15.4% 7 1.2) The criteria used in marking on the module have n=13 Definitely agree av.=3.77 md=4 dev.=0.73 Definitely disagree ۲ been made clear in advance ٥ 5 3 2 0 0 5 38.5% 1.3) 7.7% 53.8% 0% 0% n=13 av.=3.69 md=4 dev.=0.63 I have been given adequate feedback during the Definitely agree Definitely disagree F module Õ Δ Δ 3 0 0 33.3% 25% 41 .7% 1.4) I have received sufficient advice and support with n=12 av.=3.92 md=4 dev.=0.9 Definitely agree Definitely disagree . my studies on the module ð 5 3 5 0 0 6 38.5% 15.4% 46.2% 09 0% ^{1.5)} The module is well organised and runs smoothly n=13 av.=3.92 md=4 dev.=0.95 Definitely agree Definitely disagree Õ 5 Λ 3 2 5 38.5% 2 0 0 15.4% 46.2% 1.6) 0% n=13 av.=3.69 md=4 dev.=0.75 I had access to good learning resources for the Definitely agree Definitely disagree module ē 3 5 2 5 0 0 41.7% 16 41 0 1.7) The use of QMplus has made an appropriate n=12 Definitely agree Definitely disagree • av.=4 md=4 dev.=0.95 contribution to this module 5 3 2 0 0 30.8% 53.8% 15.4% 0% 0% 1.8) n=13 av.=4.15 md=4 dev.=0.69 Overall I am satisfied with the quality of the Definitely agree Definitely disagree • module 3

