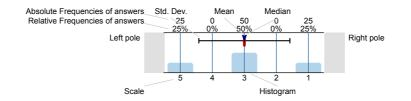
French Politics (POL333) No. of responses = 31 (88.57%)



## Legend

Question text




n=No. of responses av.=Mean md=Median dev.=Std. Dev. ab.=Abstention



Description of quality symbol

Mean value is below the quality guideline.

Mean is within the range of tolerance for the quality guideline.

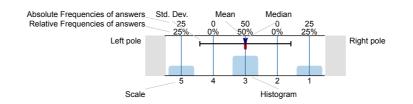


Latin American Politics (POL369) No. of responses = 31 (50.82%)



# Legend

Question text



n=No. of responses av.=Mean md=Median dev.=Std. Dev. ab.=Abstention



Description of quality symbol

Mean value is below the quality guideline.

Mean is within the range of tolerance for the quality guideline.

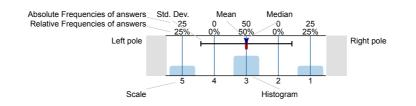


Nationalism and Ethnicity in International Relations (POL371) No. of responses = 18 (30%)



## Legend

Question text




n=No. of responses av.=Mean md=Median dev.=Std. Dev. ab.=Abstention



Description of quality symbol

Mean value is below the quality guideline.

Mean is within the range of tolerance for the quality guideline.

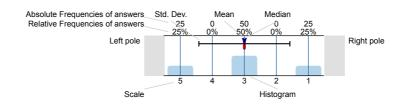


Political Violence and Liberal Modernity (POL383) No. of responses = 35 (68.63%)



## Legend

Question text




n=No. of responses av.=Mean md=Median dev.=Std. Dev. ab.=Abstention



Description of quality symbol

Mean value is below the quality guideline.

Mean is within the range of tolerance for the quality guideline.

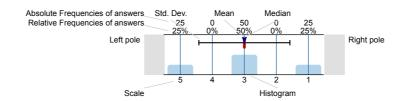


Race and Racism in World Politics (POL377) No. of responses = 39 (60%)



# Legend

Question text




n=No. of responses av.=Mean md=Median dev.=Std. Dev. ab.=Abstention



Description of quality symbol

- Mean value is below the quality guideline.
- Mean is within the range of tolerance for the quality guideline.
- Mean value is within the quality guideline.



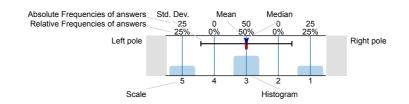
5

The European Union (POL386) No. of responses = 27 (46.55%)



# Legend

Question text




n=No. of responses av.=Mean md=Median dev.=Std. Dev. ab.=Abstention



Description of quality symbol

Mean value is below the quality guideline.

Mean is within the range of tolerance for the quality guideline.

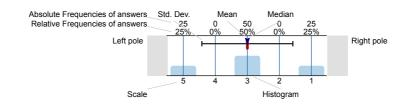


Utopia and Dystopia: Political, Economic and Literary Dreamworlds (POL380) No. of responses = 22 (68.75%)



## Legend

Question text



av.=Mean md=Median dev.=Std. Dev. ab.=Abstention

n=No. of responses

Quality index

Description of quality symbol

Mean value is below the quality guideline.

Mean is within the range of tolerance for the quality guideline.

