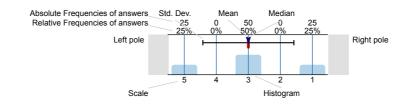
### William Harvey Research Institute

Injuries and Medical Problems in Sport (WHR6020) No. of responses = 11 (37.93%)



# Legend

Question text



n=No. of responses av.=Mean md=Median dev.=Std. Dev. ab.=Abstention




Description of quality symbol

Mean value is below the quality guideline.

Mean is within the range of tolerance for the quality guideline.

Mean value is within the quality guideline.



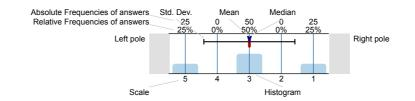
### William Harvey Research Institute

Literature Reviewing (WHR6026) No. of responses = 13 (44.83%)



# Legend

Question text




n=No. of responses av.=Mean md=Median dev.=Std. Dev. ab.=Abstention



Description of quality symbol

Mean value is below the quality guideline.

Mean is within the range of tolerance for the quality guideline. Mean value is within the quality guideline.



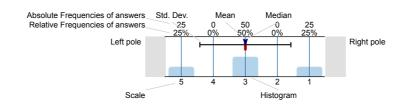
### William Harvey Research Institute

Research Methods in Sports and Exercise Medicine (WHR6023) No. of responses = 11 (37.93%)



# Legend

Question text



n=No. of responses av.=Mean md=Median dev.=Std. Dev. ab.=Abstention



Description of quality symbol

Mean value is below the quality guideline.

Mean is within the range of tolerance for the quality guideline.

Mean value is within the quality guideline.

