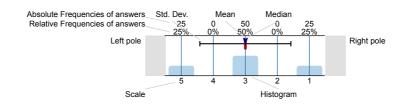
School of Geography

Earth Surface Science (GEG4209) No. of responses = 73 (54.89%)



Legend

Question text



n=No. of responses av.=Mean md=Median dev.=Std. Dev. ab.=Abstention



Description of quality symbol

Mean value is below the quality guideline.

Mean is within the range of tolerance for the quality guideline.

Mean value is within the quality guideline.

Definitely disagree

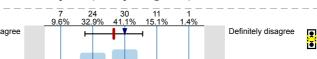
1. Rate this module

1.1) The module is well taught

1.2) The criteria used in marking on the module have been made clear in advance

Definitely agree

Definitely agree

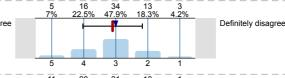


av.=3.34 md=3 dev.=0.9

n=70 av.=4.3 md=4 dev.=0.75

I have been given adequate feedback during the module

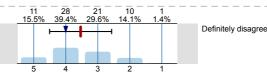
Definitely agree



n=71 av.=3.1 md=3 dev.=0.93 ◉ Õ

I have received sufficient advice and support with my studies on the module

Definitely agree




n=71 av.=3.54 md=4 dev.=0.97

ĕ

1.5) The module is well organised and runs smoothly

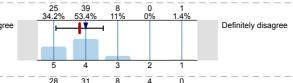
Definitely agree



n=69 av.=4.09 md=4 dev.=0.87

I had access to good learning resources for the module

Definitely agree



0

Definitely disagree

av.=4.19 md=4 dev.=0.74

The use of QMplus has made an appropriate contribution

to this module

Definitely agree

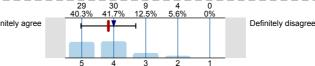
31

28

av.=4.17 md=4 dev.=0.84

Overall I am satisfied with the quality of the module

Definitely agree



n=72 av.=4.17 md=4 dev.=0.86

2. Associate students: Study Abroad and Erasmus

2.1)

Study Abroad student Erasmus + student 4.1% n=73

School of Geography

Geography in the World (GEG4003) No. of responses = 81 (55.48%)



Legend

Question text



n=No. of responses av.=Mean md=Median dev.=Std. Dev. ab.=Abstention




Description of quality symbol

Mean value is below the quality guideline.

Mean is within the range of tolerance for the quality guideline.

Mean value is within the quality guideline.



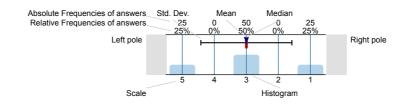
School of Geography

Research Methods for Geographers and Environmental Scientists (GEG4004) No. of responses = 81 (45.76%)



Legend

Question text



n=No. of responses av.=Mean md=Median dev.=Std. Dev. ab.=Abstention



Description of quality symbol

- Mean value is below the quality guideline.
- Mean is within the range of tolerance for the quality guideline.
- Mean value is within the quality guideline.

