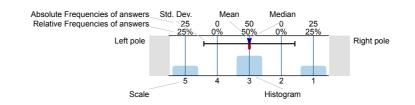
Computational Methods in Finance (MTH770P) No. of responses = 15 (60%)



Legend

Question text



n=No. of responses av.=Mean md=Median dev.=Std. Dev. ab.=Abstention



Description of quality symbol

Mean value is below the quality guideline.

Mean is within the range of tolerance for the quality guideline.

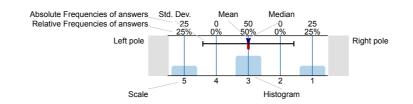


Dynamical Systems (MTH744P) No. of responses = 9 (100%)



Legend

Question text




n=No. of responses av.=Mean md=Median dev.=Std. Dev. ab.=Abstention



Description of quality symbol

Mean value is below the quality guideline.

Mean is within the range of tolerance for the quality guideline.

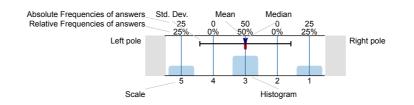


Foundations of Mathematical Modelling in Finance (MTH771P) No. of responses = 25 (69.44%)



Legend

Question text




n=No. of responses av.=Mean md=Median dev.=Std. Dev. ab.=Abstention



Description of quality symbol

Mean value is below the quality guideline.

Mean is within the range of tolerance for the quality guideline.




Graphs and Networks (MTH750P/MTHM750) No. of responses = 22 (66.67%)



Legend

Question text




n=No. of responses av.=Mean md=Median dev.=Std. Dev. ab.=Abstention



Description of quality symbol

Mean value is below the quality guideline.

Mean is within the range of tolerance for the quality guideline.

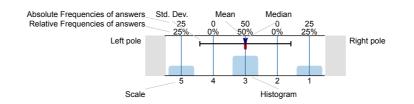


Group Theory (MTHM024) No. of responses = 9 (100%)



Legend

Question text




n=No. of responses av.=Mean md=Median dev.=Std. Dev. ab.=Abstention



Description of quality symbol

Mean value is below the quality guideline.

Mean is within the range of tolerance for the quality guideline.




Research Methods in Mathematical Sciences (MTH700P/MTHM700) No. of responses = 18 (69.23%)



Legend

Question text




n=No. of responses av.=Mean md=Median dev.=Std. Dev. ab.=Abstention



Description of quality symbol

- Mean value is below the quality guideline.
- Mean is within the range of tolerance for the quality guideline.
- Mean value is within the quality guideline.




Topics in Scientific Computing (MTH739N/MTH739P) No. of responses = 28 (80%)



Legend

Question text



n=No. of responses av.=Mean md=Median dev.=Std. Dev. ab.=Abstention



Description of quality symbol

Mean value is below the quality guideline.

Mean is within the range of tolerance for the quality guideline.

