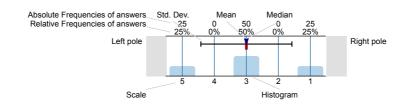
Applied Economics (BUS128) 2016-17 SEM 1 No. of responses = 34 (16.35%)



Legend

Question text



n=No. of responses av.=Mean md=Median dev.=Std. Dev. ab.=Abstention



Description of quality symbol

Mean value is below the quality guideline.

Mean is within the range of tolerance for the quality guideline.

Mean value is within the quality guideline.

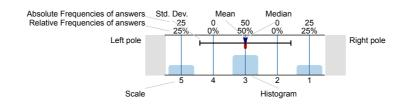
1. Rate this module 1.1) The module is well taught n=32 Definitely agree av.=3.81 md=4 dev.=0.93 Definitely disagree (D) Õ 14 32.1% n=28 av.=3.46 md=4 dev.=0.96 The criteria used in marking on the module have Definitely agree Definitely disagree ▣ been made clear in advance Õ 14 42.4% 15 45.5% I have been given adequate feedback during the n=33 av.=3.45 md=3 dev.=0.79 Definitely agree Definitely disagree module 18 56.3% 6.3% 34.4% I have received sufficient advice and support with n=32 av.=3.44 md=3 Definitely agree Definitely disagree my studies on the module ě dev.=0.67 3 30.3% 1.5) The module is well organised and runs smoothly n=33 av.=3.67 md=4 dev.=0.96 Definitely agree Definitely disagree • 14 19.4% 45 1.6) n=31 av.=3.77 md=4 dev.=0.84 I had access to good learning resources for the Definitely agree Definitely disagree module 20 60.6% 15.2% n=33 av.=4.09 md=4 dev.=0.63 The use of QMplus has made an appropriate Definitely agree Definitely disagree contribution to this module 16 53.3% 23.3% Overall I am satisfied with the quality of the n=30 av.=3.8 md=4 dev.=0.81 Definitely agree Definitely disagree module

Business and Society (BUS107) 2016-17 SEM 1 No. of responses = 82 (37.61%)



Legend

Question text




n=No. of responses av.=Mean md=Median dev.=Std. Dev. ab.=Abstention



Description of quality symbol

Mean value is below the quality guideline.

Mean is within the range of tolerance for the quality guideline.




Business in Social and Historical Context (BUS130) 2016-17 SEM 1 No. of responses = 78 (37.5%)



Legend

Question text




n=No. of responses av.=Mean md=Median dev.=Std. Dev. ab.=Abstention



Description of quality symbol

Mean value is below the quality guideline.

Mean is within the range of tolerance for the quality guideline.

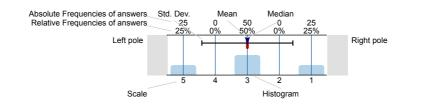


Economics for Business and Society (BUS108) 2016-17 SEM 1 No. of responses = 111 (50.92%)



Legend

Question text



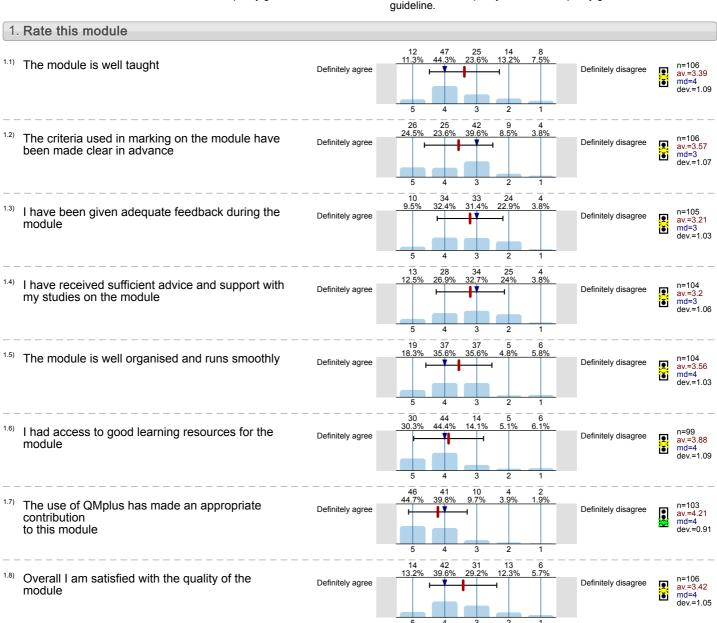
n=No. of responses av.=Mean md=Median dev.=Std. Dev. ab.=Abstention



Description of quality symbol

Mean value is below the quality guideline.

Mean is within the range of tolerance for the quality guideline.

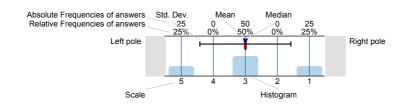


Financial Accounting (BUS021) 2016-17 SEM 1 No. of responses = 105 (37.1%)



Legend

Question text




n=No. of responses av.=Mean md=Median dev.=Std. Dev. ab.=Abstention



Description of quality symbol

Mean value is below the quality guideline.

Mean is within the range of tolerance for the quality guideline.

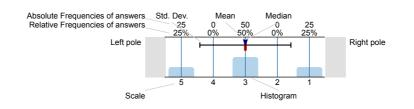


Fundamentals of Management (BUS001) 2016-17 SEM 1 No. of responses = 70 (29.91%)



Legend

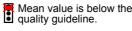
Question text




n=No. of responses av.=Mean md=Median dev.=Std. Dev. ab.=Abstention



Description of quality symbol



Mean is within the range of tolerance for the quality guideline.




Introduction to Financial and Management Accounting (BUS134) 2016-17 SEM 1

No. of responses = 96 (46.15%)



Legend

Question text




n=No. of responses av.=Mean md=Median dev.=Std. Dev. ab.=Abstention



Description of quality symbol

Mean value is below the quality guideline.

Mean is within the range of tolerance for the quality guideline.



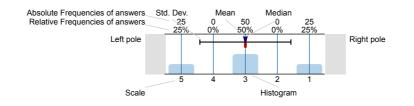
Introduction to Marketing and Communications (BUS101) 2016-17 SEM 1



No. of responses = 81 (38.21%)

Legend

Question text



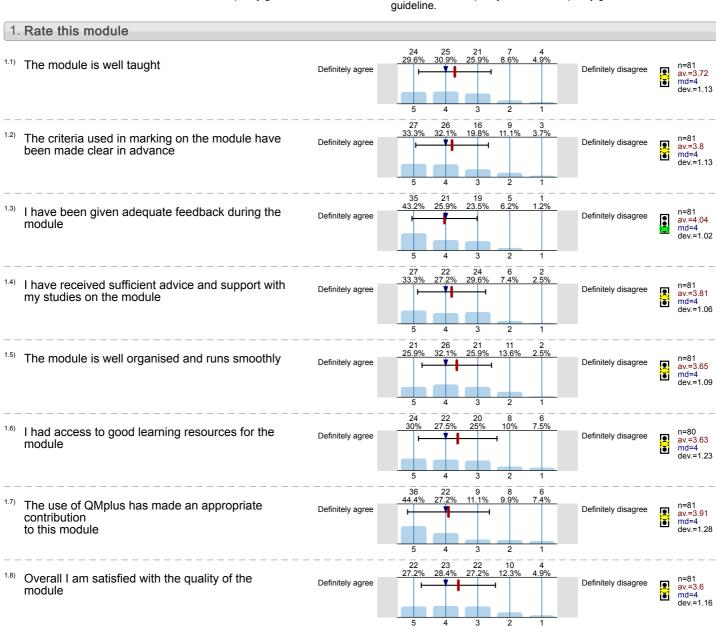
n=No. of responses av.=Mean md=Median dev.=Std. Dev. ab.=Abstention



Description of quality symbol

Mean value is below the quality guideline.

Mean is within the range of tolerance for the quality guideline.

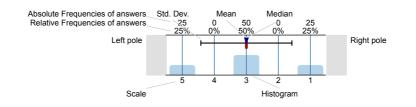


Management Studies and Skills (BUS118) 2016-17 SEM 1 No. of responses = 23 (10.55%)



Legend

Question text




n=No. of responses av.=Mean md=Median dev.=Std. Dev. ab.=Abstention



Description of quality symbol

Mean value is below the quality guideline.

Mean is within the range of tolerance for the quality guideline.




Marketing Principles (BUS136) 2016-17 SEM 1 No. of responses = 32 (47.06%)



Legend

Question text




n=No. of responses av.=Mean md=Median dev.=Std. Dev. ab.=Abstention



Description of quality symbol

Mean value is below the quality guideline.

Mean is within the range of tolerance for the quality guideline.




Marketing Theory and Practice (BUS129) 2016-17 SEM 1

No. of responses = 59 (42.14%)



Legend

Question text



n=No. of responses av.=Mean md=Median dev.=Std. Dev. ab.=Abstention



Description of quality symbol

Mean value is below the quality guideline.

Mean is within the range of tolerance for the quality guideline.

Mean value is within the quality guideline.

1. Rate this module 1.1) The module is well taught Definitely agree Definitely disagree av.=2.97 md=3 dev.=1 16 18 30.5% 27.1% 27.1% 3.4% 11.9% n=59 av.=2.86 md=3 dev.=1.09 The criteria used in marking on the module have Definitely agree Definitely disagree been made clear in advance 20 34.5% I have been given adequate feedback during the Definitely agree Definitely disagree av.=2.74 md=3 dev.=0.98 module 16 27.1% 20.3% 28.8% 15.3% I have received sufficient advice and support with n=59 av.=2.78 md=3 dev.=1.19 Definitely agree Definitely disagree my studies on the module 28.8% 11.9% The module is well organised and runs smoothly Definitely agree Definitely disagree av.=2.98 md=3 dev.=1.17 29 13 49 10.2% 10.2% 1.6) I had access to good learning resources for the Definitely agree Definitely disagree av.=3.36 md=4 dev.=1.11 module 10 37.3% 28.8% 10.2% 6.8% 16.9% n=59 av.=3.44 md=4 dev.=1.16 The use of QMplus has made an appropriate Definitely agree Definitely disagree contribution ě to this module 17 28.8% 18.6% Overall I am satisfied with the quality of the Definitely agree Definitely disagree av.=2.95 md=3 dev.=1.18 module