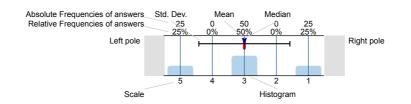
Business Computing (BUS337) No. of responses = 31 (30.69%)



Legend

Question text




n=No. of responses av.=Mean md=Median dev.=Std. Dev. ab.=Abstention



Description of quality symbol

Mean value is below the quality guideline.

Mean is within the range of tolerance for the quality guideline.

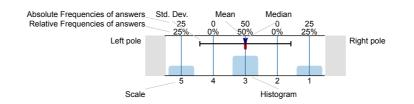


Business to Business and Relationship Marketing (BUS335) No. of responses = 20 (27.78%)



Legend

Question text




n=No. of responses av.=Mean md=Median dev.=Std. Dev. ab.=Abstention



Description of quality symbol

Mean value is below the quality guideline.

Mean is within the range of tolerance for the quality guideline.



Company Valuation (BUS331) No. of responses = 16 (25.81%)



Legend

Question text




n=No. of responses av.=Mean md=Median dev.=Std. Dev. ab.=Abstention



Description of quality symbol

Mean value is below the quality guideline.

Mean is within the range of tolerance for the quality guideline.

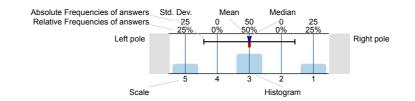


Corporate Law and Governance (BUS329) No. of responses = 19 (40.43%)



Legend


Question text



n=No. of responses av.=Mean md=Median dev.=Std. Dev. ab.=Abstention



- Mean value is below the quality guideline.
- Mean is within the range of tolerance for the quality guideline.
- Mean value is within the quality guideline.

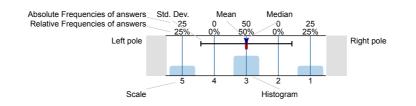


Gender, Management and Leadership (BUS327) No. of responses = 26 (19.4%)



Legend

Question text



n=No. of responses av.=Mean md=Median dev.=Std. Dev. ab.=Abstention



Description of quality symbol

Mean value is below the quality guideline.

Mean is within the range of tolerance for the quality guideline.

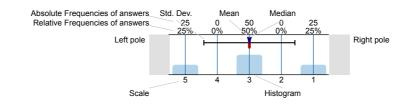


Innovation and Entrepreneurship (BUS300) No. of responses = 35 (30.97%)



Legend


Question text



n=No. of responses av.=Mean md=Median dev.=Std. Dev. ab.=Abstention



- Mean value is below the quality guideline.
- Mean is within the range of tolerance for the quality guideline.
- Mean value is within the quality guideline.



International Business (BUS304) No. of responses = 15 (22.39%)



Legend

Question text




n=No. of responses av.=Mean md=Median dev.=Std. Dev. ab.=Abstention



Description of quality symbol

Mean value is below the quality guideline.

Mean is within the range of tolerance for the quality guideline.




Managing Knowledge-based Organisations (BUS322) No. of responses = 11 (18.03%)



Legend


Question text



n=No. of responses av.=Mean md=Median dev.=Std. Dev. ab.=Abstention



- Mean value is below the quality guideline.
- Mean is within the range of tolerance for the quality guideline.
- Mean value is within the quality guideline.

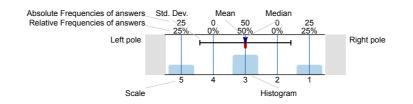


Social and Political Marketing (BUS316) No. of responses = 27 (21.09%)



Legend

Question text




n=No. of responses av.=Mean md=Median dev.=Std. Dev. ab.=Abstention



Description of quality symbol

Mean value is below the quality guideline.

Mean is within the range of tolerance for the quality guideline.

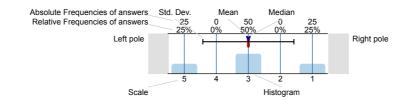


Social Reporting and Accountability (BUS336) No. of responses = 11 (26.83%)



Legend

Question text




n=No. of responses av.=Mean md=Median dev.=Std. Dev. ab.=Abstention



Description of quality symbol

Mean value is below the quality guideline.

Mean is within the range of tolerance for the quality guideline.




The Management of Human Resources (BUS324) No. of responses = 25 (19.53%)



Legend

Question text



n=No. of responses av.=Mean md=Median dev.=Std. Dev. ab.=Abstention



- Mean value is below the quality guideline.
- Mean is within the range of tolerance for the quality guideline.
- Mean value is within the quality guideline.

