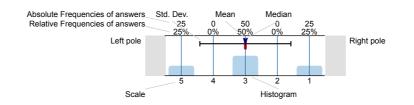
Accounting and Value Management (BUSM071) No. of responses = 11 (37.93%)



Legend

Question text



n=No. of responses av.=Mean md=Median dev.=Std. Dev. ab.=Abstention



Description of quality symbol

Mean value is below the quality guideline.

Mean is within the range of tolerance for the quality guideline.

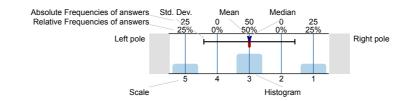


Advanced Management Accounting (BUSM067) No. of responses = 26 (25.24%)



Legend


Question text



n=No. of responses av.=Mean md=Median dev.=Std. Dev. ab.=Abstention



- Mean value is below the quality guideline.
- Mean is within the range of tolerance for the quality guideline.
- Mean value is within the quality guideline.

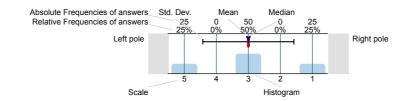


Behavioural Finance and Decision Making (BUSM085) No. of responses = 13 (14.44%)



Legend


Question text



n=No. of responses av.=Mean md=Median dev.=Std. Dev. ab.=Abstention



- Mean value is below the quality guideline.
- Mean is within the range of tolerance for the quality guideline.
- Mean value is within the quality guideline.




Brand Management (BUSM026) No. of responses = 43 (31.39%)



Legend


Question text



n=No. of responses av.=Mean md=Median dev.=Std. Dev. ab.=Abstention



- Mean value is below the quality guideline.
- Mean is within the range of tolerance for the quality guideline.
- Mean value is within the quality guideline.

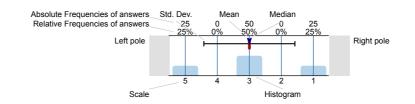


Contemporary Issues in Accounting (BUSM061) No. of responses = 8 (26.67%)



Legend

Question text



n=No. of responses av.=Mean md=Median dev.=Std. Dev. ab.=Abstention



- Mean value is below the quality guideline.
- Mean is within the range of tolerance for the quality guideline.
- Mean value is within the quality guideline.

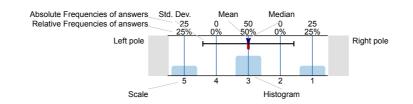


Corporate Governance (BUSM060) No. of responses = 24 (24.74%)



Legend

Question text




n=No. of responses av.=Mean md=Median dev.=Std. Dev. ab.=Abstention



Description of quality symbol

Mean value is below the quality guideline.

Mean is within the range of tolerance for the quality guideline.

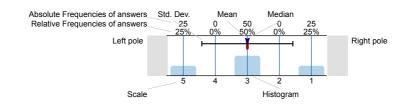


Finance for Development (BUSM020) No. of responses = 6 (8.45%)



Legend

Question text



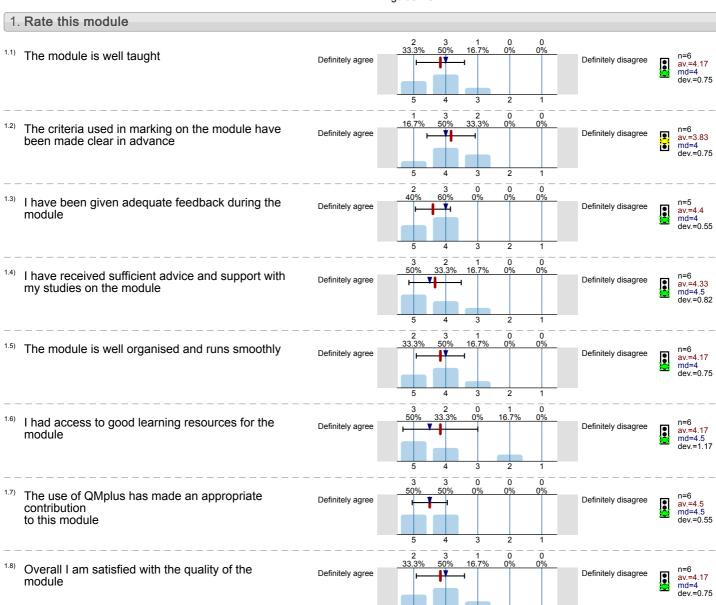
n=No. of responses av.=Mean md=Median dev.=Std. Dev. ab.=Abstention



Description of quality symbol

Mean value is below the quality guideline.

Mean is within the range of tolerance for the quality guideline.




Global Governance and International Organisations (BUSM068) No. of responses = 17 (23.29%)



Legend

Question text




n=No. of responses av.=Mean md=Median dev.=Std. Dev. ab.=Abstention



Description of quality symbol

Mean value is below the quality guideline.

Mean is within the range of tolerance for the quality guideline.




Global Supply Chain Management (BUSM091) No. of responses = 44 (32.35%)



Legend

Question text



n=No. of responses av.=Mean md=Median dev.=Std. Dev. ab.=Abstention



Description of quality symbol

Mean value is below the quality guideline.

Mean is within the range of tolerance for the quality guideline.




Human Resource Management in the Public Services (BUSM077) No. of responses = 24 (26.97%)



Legend

Question text



n=No. of responses av.=Mean md=Median dev.=Std. Dev. ab.=Abstention



Description of quality symbol

Mean value is below the quality guideline.

Mean is within the range of tolerance for the quality guideline.

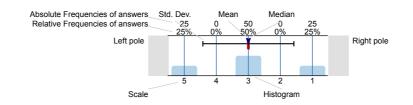


International Business Strategy (BUSM089) No. of responses = 17 (32.08%)



Legend

Question text




n=No. of responses av.=Mean md=Median dev.=Std. Dev. ab.=Abstention



Description of quality symbol

Mean value is below the quality guideline.

Mean is within the range of tolerance for the quality guideline.

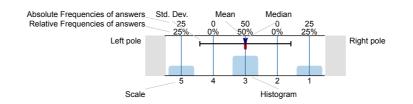


International Finance (BUSM115) No. of responses = 6 (15%)



Legend

Question text




n=No. of responses av.=Mean md=Median dev.=Std. Dev. ab.=Abstention



Description of quality symbol

Mean value is below the quality guideline.

Mean is within the range of tolerance for the quality guideline.

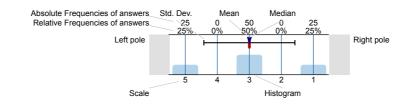


International Reward Management (BUSM049) No. of responses = 10 (27.03%)



Legend

Question text



n=No. of responses av.=Mean md=Median dev.=Std. Dev. ab.=Abstention



- Mean value is below the quality guideline.
- Mean is within the range of tolerance for the quality guideline.
- Mean value is within the quality guideline.

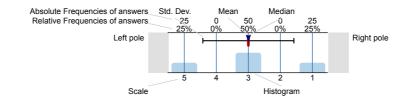


Leadership and Strategy in the Public Sector (BUSM097) No. of responses = 13 (26.53%)



Legend


Question text



n=No. of responses av.=Mean md=Median dev.=Std. Dev. ab.=Abstention



- Mean value is below the quality guideline.
- Mean is within the range of tolerance for the quality guideline.
- Mean value is within the quality guideline.

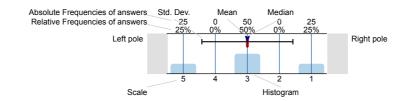


Management Consulting (BUSM111) No. of responses = 29 (35.37%)



Legend

Question text




n=No. of responses av.=Mean md=Median dev.=Std. Dev. ab.=Abstention



Description of quality symbol

Mean value is below the quality guideline.

Mean is within the range of tolerance for the quality guideline.




Multinationals and Global Business (BUSM028) No. of responses = 18 (18.37%)



Legend

Question text




n=No. of responses av.=Mean md=Median dev.=Std. Dev. ab.=Abstention



Description of quality symbol

Mean value is below the quality guideline.

Mean is within the range of tolerance for the quality guideline.




New Product Development and Business Ecosystems (BUSM084) No. of responses = 30 (27.52%)



Legend

Question text



n=No. of responses av.=Mean md=Median dev.=Std. Dev. ab.=Abstention



Description of quality symbol

Mean value is below the quality guideline.

Mean is within the range of tolerance for the quality guideline.




Relationship and Network Marketing (BUSM096) No. of responses = 7 (35%)



Legend

Question text




n=No. of responses av.=Mean md=Median dev.=Std. Dev. ab.=Abstention



Description of quality symbol

Mean value is below the quality guideline.

Mean is within the range of tolerance for the quality guideline.

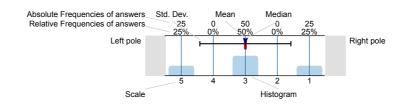


Research Methods for Business and Management (BUSM027) No. of responses = 65 (28.14%)



Legend

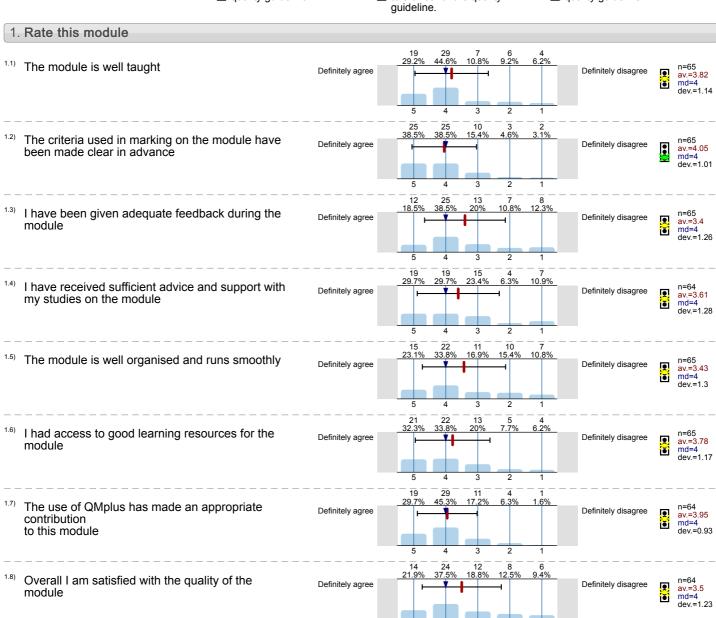
Question text



n=No. of responses av.=Mean md=Median dev.=Std. Dev. ab.=Abstention



- Mean value is below the quality guideline.
- Mean is within the range of tolerance for the quality guideline.
- Mean value is within the quality guideline.




Research Methods for Marketing (BUSM098) No. of responses = 40 (29.85%)



Legend

Question text




n=No. of responses av.=Mean md=Median dev.=Std. Dev. ab.=Abstention



Description of quality symbol

Mean value is below the quality guideline.

Mean is within the range of tolerance for the quality guideline.

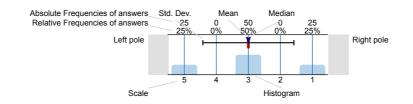


Risk and Crisis Management (BUSM117) No. of responses = 9 (31.03%)



Legend

Question text



n=No. of responses av.=Mean md=Median dev.=Std. Dev. ab.=Abstention



Description of quality symbol

Mean value is below the quality guideline.

Mean is within the range of tolerance for the quality guideline.




Social and Political Marketing (BUSM095) No. of responses = 27 (23.89%)



Legend

Question text



n=No. of responses av.=Mean md=Median dev.=Std. Dev. ab.=Abstention



- Mean value is below the quality guideline.
- Mean is within the range of tolerance for the quality guideline.
- Mean value is within the quality guideline.

