Applied Performance (DRA339) No. of responses = 12 (85.71%)



Legend

Question text

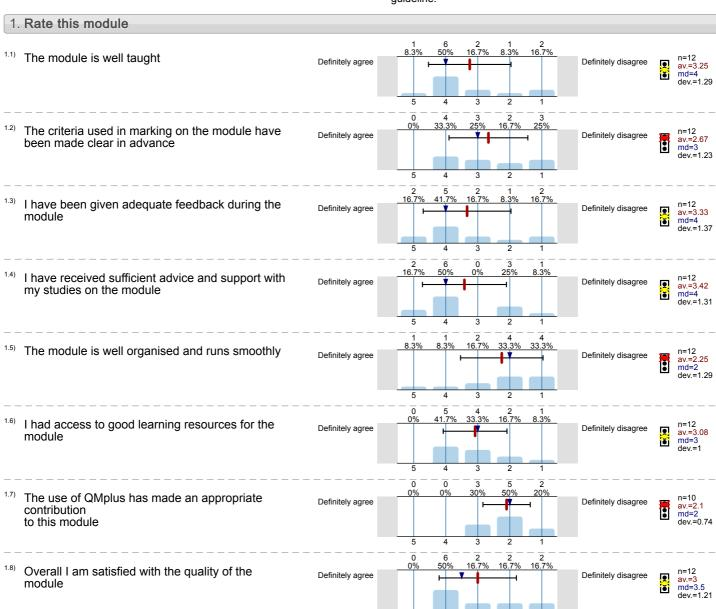


n=No. of responses av.=Mean md=Median dev.=Std. Dev. ab.=Abstention



Description of quality symbol

- Mean value is below the quality guideline.
- Mean is within the range of tolerance for the quality guideline.
- Mean value is within the quality guideline.

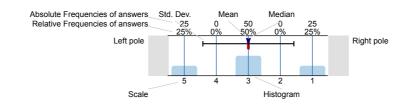


Beyond Acting (DRA302/01) No. of responses = 15 (100%)



Legend

Question text




n=No. of responses av.=Mean md=Median dev.=Std. Dev. ab.=Abstention



Description of quality symbol

Mean value is below the quality guideline.

Mean is within the range of tolerance for the quality guideline.



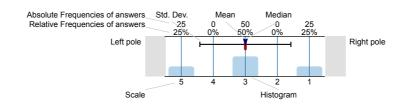
Culture, Performance and Globalisation (DRA304)

Queen Mary
University of London

No. of responses = 29

Legend

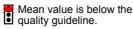
Question text



n=No. of responses av.=Mean md=Median dev.=Std. Dev. ab.=Abstention



Description of quality symbol



Mean is within the range of tolerance for the quality quideline.



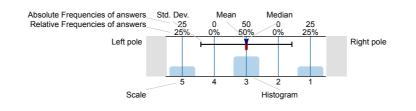
Culture Wars (DRA345)

No. of responses = 25



Legend

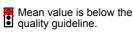
Question text




n=No. of responses av.=Mean md=Median dev.=Std. Dev. ab.=Abstention



Description of quality symbol



Mean is within the range of tolerance for the quality guideline.

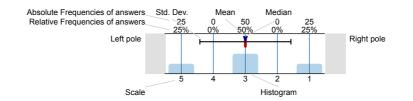


Just for Tourists (DRA340) No. of responses = 8 (88.89%)



Legend

Question text




n=No. of responses av.=Mean md=Median dev.=Std. Dev. ab.=Abstention



Description of quality symbol

Mean value is below the quality guideline.

Mean is within the range of tolerance for the quality guideline.



Livelihoods (DRA346) No. of responses = 41 (45.05%)



Legend

Question text




n=No. of responses av.=Mean md=Median dev.=Std. Dev. ab.=Abstention



Description of quality symbol

Mean value is below the quality guideline.

Mean is within the range of tolerance for the quality guideline.

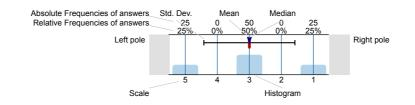


Offstage London (DRA333) No. of responses = 14 (87.5%)



Legend

Question text



n=No. of responses av.=Mean md=Median dev.=Std. Dev. ab.=Abstention



Description of quality symbol

Mean value is below the quality guideline.

Mean is within the range of tolerance for the quality guideline.

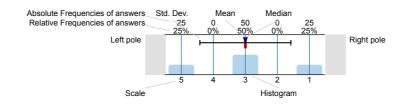


Performance and Community (DRA337) No. of responses = 13 (81.25%)



Legend

Question text




n=No. of responses av.=Mean md=Median dev.=Std. Dev. ab.=Abstention



Description of quality symbol

Mean value is below the quality guideline.

Mean is within the range of tolerance for the quality guideline.

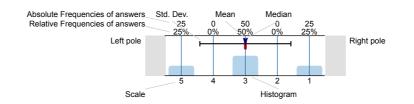


Performance in the Gallery (DRA355) No. of responses = 11 (73.33%)



Legend

Question text




n=No. of responses av.=Mean md=Median dev.=Std. Dev. ab.=Abstention



Description of quality symbol

Mean value is below the quality guideline.

Mean is within the range of tolerance for the quality guideline.




Performance, Sexuality, Identity (DRA332)

Queen Mary
University of London

No. of responses = 28

Legend

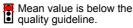
Question text



n=No. of responses av.=Mean md=Median dev.=Std. Dev. ab.=Abstention



Description of quality symbol



Mean is within the range of tolerance for the quality guideline.



Shakespeare after Shakespeare (DRA316) No. of responses = 17 (80.95%)



Legend

Question text



n=No. of responses av.=Mean md=Median dev.=Std. Dev. ab.=Abstention



Description of quality symbol

Mean value is below the quality guideline.

Mean is within the range of tolerance for the quality guideline.

