				Economic	s and Fi	inance, Appli	ed Corporate Fina	ance, ECO	OM104
Economics and Finance Applied Corporate Finance (EC No. of responses = 118 (60.51%)	COM104)					<u>k</u>	QUEET University of L	n Ma	ry
Legend Question text	Absolute Frequencies of an Relative Frequencies of an Lef		Mean 0 50 50% 4 3	Median 0 25 0% 25% 2 1 Histogram		Right pole	av= mdi dev ab.=	o. of respo Mean -Median =Std. Dev. -Abstentior	
Description of quality symbol	Mean value is quality guidelin	below the le.	Mean is w tolerance f guideline.	ithin the ran for the quali	ge of ly	💽 Me	an value is with ality guideline.	in the	
1. Rate this module									
^{1.1)} The module is well taught		Definitely agree	52.2% 3	45 9 9.1% 7.8%	2	0 0%	Definitely disagree	md md	=4.43
^{1.2)} The criteria used in marking on been made clear in advance	the module have	Definitely agree	60 50.8% 3		2 1.7%	 	Definitely disagree	av.=	118 =4.35 I=5 v.=0.77
^{1.3)} I have been given adequate fee module	dback during the	Definitely agree	49	43 23 6.4% 19.5%	3 2.5% 2.5%	 1	Definitely disagree	📑 md	=4.17
^{1.4)} I have received sufficient advice my studies on the module	and support with	Definitely agree	52 <u>44.8%</u> 3	44 <u>17</u> 7.9% <u>14.7%</u>	2 1.7%	1 0.9%	Definitely disagree	av.=	116 =4.24 =4 v.=0.83

^{1.4)} I have received sufficient advice and support with my studies on the module	Definitely agree	5 4 3 2 1	Definitely disagree n=116 av.=4.24 md=4 dev.=0.83
^{1.5)} The module is well organised and runs smoothly	Definitely agree	72 35 6 3 0 62.1% 30.2% 5.2% 2.6% 0%	Definitely disagree n=116 av.=4.52 md=5 dev.=0.72
 ^{1.6)} I had access to good learning resources for the module 	Definitely agree	$ \begin{array}{c ccccccccccccccccccccccccccccccccccc$	Definitely disagree n=114 av.=4.37 md=4.5 dev.=0.73
 ^{1.7)} The use of QMplus has made an appropriate contribution to this module 	Definitely agree	$5 4 3 2 1 \\ \hline 64 43 7 0 0 \\ \hline 56,1\% 37,7\% 6,1\% 0\% 0\% \\ \hline 7 1 1 1 1 1 1 1 1 1 $	Definitely disagree n=114 av.=4.5 dev.=0.61
 ^{1.8)} Overall I am satisfied with the quality of the module 	Definitely agree	$\begin{array}{c ccccccccccccccccccccccccccccccccccc$	Definitely disagree av.=4.45 md=5 dev.=0.64

Economics and Finance Behavioural Economics (ECOM101) No. of responses = 26 (86.67%)			<u>k</u>	Queen University of Lon	Mary
	Frequencies of answers Std. Dev. Frequencies of answers 25 Left pole 5 Scale	Mean Median 0% 50% 0% 25% 0% 25% 4 3 2 1 Histogram	Right pole	av.=N md=N dev.= ab.=A	of responses lean ledian Std. Dev. bstention
Description of quality symbol	lean value is below the uality guideline.	 Mean is within the range of tolerance for the quality guideline. 	Mean duali	n value is withir ty guideline.	n the
1. Rate this module					
^{1.1)} The module is well taught	Definitely agree	$\begin{array}{c ccccccccccccccccccccccccccccccccccc$	0 0% 1	efinitely disagree	n=26 av.=4 md=4 dev.=0.85
^{1.2)} The criteria used in marking on the modu been made clear in advance	Jle have Definitely agree	5 4 3 2	4 15.4%	efinitely disagree	■ n=26 av.=3.19 md=3 dev.=1.36
^{1.3)} I have been given adequate feedback du module	Iring the Definitely agree	5 4 3 2	1	lefinitely disagree	n=25 av.=3.56 md=4 dev.=1.04
^{1.4)} I have received sufficient advice and sup my studies on the module	port with Definitely agree	7 8 10 0 28% 32% 40% 0% 5 4 3 2	0 0% 1	efinitely disagree	n=25 av.=3.88 md=4 dev.=0.83
^{1.5)} The module is well organised and runs s	moothly Definitely agree	7 11 4 1 28% 44% 16% 4% 5 4 3 2	2 8% 1	efinitely disagree	n=25 av.=3.8 md=4 dev.=1.15
^{1.6)} I had access to good learning resources module	for the Definitely agree		2 7.7% 1	efinitely disagree	■ n=26 av.=3.77 md=4 dev.=1.18
^{1.7)} The use of QMplus has made an approp contribution to this module	riate Definitely agree	$\begin{array}{c} -11 & -10 & -3 & -1 \\ 42.3\% & 38.5\% & 11.5\% & 3.8\% \\ \hline \\ 5 & 4 & 3 & 2 \end{array}$	1 3.8% 1	efinitely disagree	n=26 av.=4.12 md=4 dev.=1.03
^{1.8)} Overall I am satisfied with the quality of t module	he Definitely agree	$\begin{array}{c} 8 \\ 30.8\% \\ 34.6\% \\ 23.1\% \\ 7.7\% \\ \hline \\ 5 \\ 4 \\ 3 \\ 2 \\ 3 \\ 3 \\ 3 \\ 2 \\ 3 \\ 3 \\ 3 \\ 2 \\ 3 \\ 3$	1 3.8% 1	efinitely disagree	n=26 av.=3.81 md=4 dev.=1.1

Economics and Finance, Behavioural Economics, ECOM101

Economics and Finance Business Finance (ECOM051) No. of responses = 235 (59.8%)						<u>kQ</u> f	Queer University of L	ondor	lary
Legend Question text	Absolute Frequencies o Relative Frequencies o		Mean 0%50% 43	Median 0 25 0% 25% 25% 2 1 Histogram	Rig	ht pole	av.= md= dev. ab.=	lo. of r Mean Media Std. Abste	an Dev. ntion
Description of quality symbol	Mean value i I quality guide	s below the line.	Mean is w tolerance guideline.			🌒 Mea 💆 quali	n value is with ity guideline.	in th	е
1. Rate this module									
^{1.1)} The module is well taught		Definitely agree		89 27 39% 11.8%		4 8% C	Definitely disagree		n=228 av.=4.29 md=4 dev.=0.8
^{1.2)} The criteria used in marking on t been made clear in advance	the module have	Definitely agree		102 40 3.6% 17.1%		4 7% C	Definitely disagree		n=234 av.=4.09 md=4 dev.=0.8
^{1.3)} I have been given adequate feed module	dback during the	Definitely agree		101 54 13.5% 23.3%	2	5 — — — — — — — — — — — — — — — — — — —	Definitely disagree		n=232 av.=4 md=4 dev.=0.8
^{1.4)} I have received sufficient advice my studies on the module	and support with	Definitely agree	34.2% 4 5	4 3	2	5 — — — — — — 2% C	Definitely disagree		n=231 av.=4.01 md=4 dev.=0.9
^{1.5)} The module is well organised an	nd runs smoothly	Definitely agree		111 19 18.5% 8.3% 4 3	3 1.3% 1. 2	3 3% [Definitely disagree		n=229 av.=4.26 md=4 dev.=0.7
^{1.6)} I had access to good learning re module	esources for the	Definitely agree		104 28 15.2% 12.2%		5 2% 1	Definitely disagree		n=230 av.=4.17 md=4 dev.=0.8
^{1.7)} The use of QMplus has made ar contribution to this module	n appropriate	Definitely agree		99 20 3.4% 8.8%		4 — — — — — 8% C 1	Definitely disagree		n=228 av.=4.29 md=4 dev.=0.8
^{1.8)} Overall I am satisfied with the qu module	uality of the	Definitely agree		112 25 18.9% 10.9%	2 0.9% 1.	3 3%	Definitely disagree		n=229 av.=4.21 md=4 dev.=0.7

Economics and Finance Commercial and Investment Ba No. of responses = 325 (64.87%)	anking (ECOM049)		ĿĊ		Mary
Legend Question text	Absolute Frequencies of a Relative Frequencies of a Let		Mean Median 0 50 0 2 0% 50% 0% 2 4 3 2 Histogram	25 5% Right pole	av= md= dev. ab.=	o. of responses Mean Std. Dev. Abstention
Description of quality symbol	Mean value is quality guidelir	below the ne.	 Mean is within the ratio tolerance for the quaguideline. 	ange of 🛛 🚺 N ality 🖉 q	lean value is with uality guideline.	n the
1. Rate this module						
^{1.1)} The module is well taught		Definitely agree	88 145 62 27.9% 46% 19.79 5 4 3	15 5 4.8% 1.6% 2 1	Definitely disagree	n=315 av.=3.94 md=4 dev.=0.9
^{1.2)} The criteria used in marking on been made clear in advance	the module have	Definitely agree	118 118 58 37.5% 37.5% 18.4% 5 4 3	15 6 % 4.8% 1.9% 2 1	Definitely disagree	n=315 av.=4.04 md=4 dev.=0.96
^{1.3)} I have been given adequate fee module	dback during the	Definitely agree	99 128 69 31.2% 40.4% 21.8% 5 4 3	16 5 % 5% 1.6% 2 1	Definitely disagree	n=317 av.=3.95 md=4 dev.=0.93
^{1.4)} I have received sufficient advice my studies on the module	e and support with	Definitely agree	$\begin{array}{c ccccccccccccccccccccccccccccccccccc$	21 8 % 6.8% 2.6% 2 1	Definitely disagree	n=311 av.=3.88 md=4 dev.=1
^{1.5)} The module is well organised a	nd runs smoothly	Definitely agree	$ \begin{array}{cccccccccccccccccccccccccccccccccccc$	17 6 % 5.5% 1.9% 2 1	Definitely disagree	n=310 av.=3.92 md=4 dev.=0.98
^{1.6)} I had access to good learning re module	esources for the	Definitely agree	110 137 54 34.3% 42.7% 16.8% 5 4 3	2 1	Definitely disagree	n=321 av.=4.04 md=4 dev.=0.91
^{1.7)} The use of QMplus has made a contribution to this module	n appropriate	Definitely agree	$ \begin{array}{cccccccccccccccccccccccccccccccccccc$	2 1	Definitely disagree	n=314 av.=4.2 md=4 dev.=0.84
^{1.8)} Overall I am satisfied with the q module	uality of the	Definitely agree	$ \begin{array}{c} 89 \\ 28.3\% \\ 43.9\% \\ 28.3\% \\ 43.9\% \\ 20.4\% \\ 5 \\ 4 \\ 3 \\ 5 \\ 5 \\ 4 \\ 3 \\ 5 \\ 5 \\ 5 \\ 5 \\ 5 \\ 5 \\ 5 \\ 5 \\ 5 \\ 5$	2 1	Definitely disagree	n=314 av.=3.91 md=4 dev.=0.95

Economics and Finance, Commercial and Investment Banking, ECOM049

Economics and Finance Queen Mary Corporate Finance (ECOM015) University of London No. of responses = 55 (59.14%) Legend Absolute Frequencies of answers Std. Dev. Mear Median Relative Frequencies of answers _0 0% n n=No. of responses Question text Left pole Right pole av.=Mean md=Median dev.=Std. Dev. ab.=Abstention 5 Scale Histogram Quality index Description of quality symbol Mean value is below the Mean is within the range of Mean value is within the quality guideline. tolerance for the quality quality guideline. guideline. 1. Rate this module 11 20.4% 15 0 0% 27.8% ^{1.1)} The module is well taught n=54 av.=3.93 md=4 dev.=0.89 Definitely agree Definitely disagree Õ 5 2 3 17 19 12 32.1% 35 22.6% 8% 5 1.2) The criteria used in marking on the module have n=53 Definitely agree av.=3.85 md=4 dev.=1.1 Definitely disagree ۲ been made clear in advance ۲ 5 3 2 12 20 21 36.4% 38.2% 1.3) 21.8% 1 1.8% 8% n=55 av.=3.75 md=4 dev.=0.89 I have been given adequate feedback during the Definitely agree Definitely disagree Ŀ module Õ 3 16 31.4% 21 11 3 Π 4 21.6% 5 2% 1.4) I have received sufficient advice and support with n=51 av.=3.98 md=4 dev.=0.88 Definitely agree Definitely disagree . my studies on the module Õ 5 16 20 11 3 31.4% 39.2% 21.6% 5.9% 2% ^{1.5)} The module is well organised and runs smoothly n=51 av.=3.92 md=4 dev.=0.98 Definitely agree Definitely disagree Õ 5 Δ 3 2 23 43.4% 19 3 35.8% 13 1.9% 1.6) n=53 av.=4.06 md=4 dev.=0.95 I had access to good learning resources for the Definitely agree Definitely disagree : module 5 24 22 1 0 44.4% 40.7% 1 0 1.7) The use of QMplus has made an appropriate n=54 av.=4.28 md=4 dev.=0.76 Definitely agree Definitely disagree ¥ • contribution to this module 3 2 5 25 <u>47.</u>? 13 24.5% 12 3 0 22.6% 5 0% 1.8) .2% n=53 av.=3.87 md=4 dev.=0.83 Overall I am satisfied with the quality of the Definitely agree Definitely disagree module Õ

Economics and Finance Econometrics A (ECOM003) No. of responses = 40 (78.43%)				<u>k</u>	Queen University of Lo	
Legend Question text	Absolute Frequencies of Relative Frequencies of L		Mean Median 0 50 0 25 25% 4 3 2 1 Histogram	Right pole	av.=h md=l dev.= ab.=/	, of responses lean ledian Std. Dev. lbstention ty index
Description of quality symbol	Mean value is quality guidel	s below the ine.	 Mean is within the range of tolerance for the quality guideline. 	Mea 🛃 Mea	in value is withi lity guideline.	1 the
1. Rate this module						
^{1.1)} The module is well taught		Definitely agree	$\begin{array}{c ccccccccccccccccccccccccccccccccccc$		Definitely disagree	■ n=40 av.=3.93 md=4 dev.=0.86
^{1.2)} The criteria used in marking on t been made clear in advance	he module have	Definitely agree	$ \begin{array}{c} 8 & 18 & 11 & 3 \\ 20\% & 45\% & 27.5\% & 7.5\% \\ \hline 5 & 4 & 3 & 2 \end{array} $			n=40 av.=3.78 md=4 dev.=0.8
^{1.3)} I have been given adequate feed module	dback during the	Definitely agree	$\begin{array}{c} & & & & \\ & & & & \\ & & & & \\ & & & & \\ & & & \\ & & & & \\ & & & & \\ & & & & \\ & & & & \\ & & & & \\ & & & & \\ & & & & \\ & & & & \\ & & & &$		Definitely disagree	n=40 av.=3.45 md=3 dev.=0.9
^{1.4)} I have received sufficient advice my studies on the module	and support with	Definitely agree	5 4 3 2		Definitely disagree	n=40 av.=3.5 md=4 dev.=0.9
^{1.5)} The module is well organised an	d runs smoothly	Definitely agree	$ \begin{array}{c} $		Definitely disagree	n=39 av.=3.72 md=4 dev.=0.7
^{1.6)} I had access to good learning re module	sources for the	Definitely agree	$ \begin{array}{cccccccccccccccccccccccccccccccccccc$	0 6 0% 1	Definitely disagree	n=39 av.=3.74 md=4 dev.=0.9
 ^{1.7)} The use of QMplus has made ar contribution to this module 	appropriate	Definitely agree	$ \begin{array}{cccccccccccccccccccccccccccccccccccc$		Definitely disagree	n=38 av.=4.13 md=4 dev.=0.8
^{1.8)} Overall I am satisfied with the qu module	ality of the	Definitely agree				n=40 av.=3.73 md=4 dev.=0.83

Economics and Finance, Econometrics for Finance, ECOM072

Economics and Finance

Econometrics for Finance (ECOM072) No. of responses = 56 (57.73%)



Legend Question text	Absolute Frequencies of an Relative Frequencies of an Left		Mean Median 0 50 0 0% 50% 0% 2 4 3 2	25 25% Right pole	av.=N md=I dev.=	, of responses Iean Jedian Std. Dev. \bstention
		Scale	Histogram		Qual	ty index
Description of quality symbol	Mean value is t quality guidelin	pelow the le.	Mean is within the r tolerance for the qu guideline.	ange of 👔	Mean value is withi quality guideline.	n the
1. Rate this module						
^{1.1)} The module is well taught		Definitely agree	7 25 16 13.2% 47.2% 30.2 5 4 3	2 1	Definitely disagree	n=53 av.=3.64 md=4 dev.=0.83
^{1.2)} The criteria used in marking c been made clear in advance	on the module have	Definitely agree	20 20 10 37% 37% 18.5 5 4 3		Definitely disagree	n=54 av.=4.02 md=4 dev.=0.98
^{1.3)} I have been given adequate for module	eedback during the	Definitely agree	6 26 20 10.9% 47.3% 36.4 5 4 3		Definitely disagree	n=55 av.=3.6 md=4 dev.=0.85
^{1.4)} I have received sufficient advi my studies on the module	ice and support with	Definitely agree	$ \begin{array}{c} 9 & 31 & 11 \\ 17\% & 58.5\% & 20.8 \\ \hline 5 & 4 & 3 \end{array} $	2 0 % 3.8% 0% 2 1	Definitely disagree	n=53 av.=3.89 md=4 dev.=0.72
^{1.5)} The module is well organised	and runs smoothly	Definitely agree	$ \begin{array}{cccccccccccccccccccccccccccccccccccc$		Definitely disagree	n=50 av.=3.7 md=4 dev.=0.89
^{1.6)} I had access to good learning module	resources for the	Definitely agree	15 22 14 27.8% 40.7% 25.9 5 4 3	3 0 % 5.6% 0% 2 1	Definitely disagree	n=54 av.=3.91 md=4 dev.=0.87
^{1.7)} The use of QMplus has made contribution to this module	e an appropriate	Definitely agree	$ \begin{array}{cccccccccccccccccccccccccccccccccccc$		Definitely disagree	n=53 av.=4.19 md=4 dev.=0.74
^{1.8)} Overall I am satisfied with the module	quality of the	Definitely agree	8 24 16 15.1% 45.3% 30.2 5 4 3	4 1 % 7.5% 1.9% H 2 1	Definitely disagree	■ n=53 av.=3.64 md=4 dev.=0.9

Economics and Finance Eviews (ECOM096) No. of responses = 226 (40.29%)				<u>k</u>	Queen University of Lo	Mary
Legend Question text			Mean Median 0 50 0 25 0% 0% 25% 4 3 2 1 Histogram	Right pole	av.=1 md=1 dev.= ab.=/	b. of responses Vean ₩edian +Std. Dev. Abstention
Description of quality symbol	Mean value is t quality guidelin		 Mean is within the range of the quality guideline. 	of 💽 Mea 💆 qual	n value is withi ity guideline.	n the
1. Rate this module						
^{1.1)} The module is well taught		Definitely agree	$\begin{array}{cccccccccccccccccccccccccccccccccccc$	0%	Definitely disagree	n=219 av.=4.02 md=4 dev.=0.8
^{1.2)} The criteria used in marking on been made clear in advance	the module have	Definitely agree	$\begin{array}{cccccccccccccccccccccccccccccccccccc$		Definitely disagree	n=219 av.=4 md=4 dev.=0.92
^{1.3)} I have been given adequate fee module	dback during the	Definitely agree	5 4 86 63 9 $24.7% 39.3% 28.8% 4.19$ $5 4 3 2$		- — — — — — — — — — — — — — — — — — — —	n=219 av.=3.78 md=4 dev.=0.97
^{1.4)} I have received sufficient advice my studies on the module	and support with	— — — — — — — — — — — — — — — — — — —	$\begin{array}{c ccccccccccccccccccccccccccccccccccc$		- — — — — — — — — — — — — — — — — — — —	n=217 av.=3.94 md=4 dev.=0.84
^{1.5)} The module is well organised ar	nd runs smoothly	Definitely agree	$\begin{array}{c ccccccccccccccccccccccccccccccccccc$		Definitely disagree	n=222 av.=4.08 md=4 dev.=0.86
^{1.6)} I had access to good learning re module	esources for the	Definitely agree	$\begin{array}{cccccccccccccccccccccccccccccccccccc$		- — — — — — — — — — — — — — — — — — — —	n=217 av.=4.01 md=4 dev.=0.85
^{1.7)} The use of QMplus has made an contribution to this module	n appropriate	Definitely agree	85 81 44 $838.8%$ $37%$ $20.1%$ $3.7%5$ 4 3 2		Definitely disagree	n=219 av.=4.1 md=4 dev.=0.88
^{1.8)} Overall I am satisfied with the qu module	uality of the		58 99 48 11 26.7% 45.6% 22.1% 5.19	<u>% 0.5%</u>	- — — — — — — — —	n=217 av.=3.93 md=4 dev.=0.86

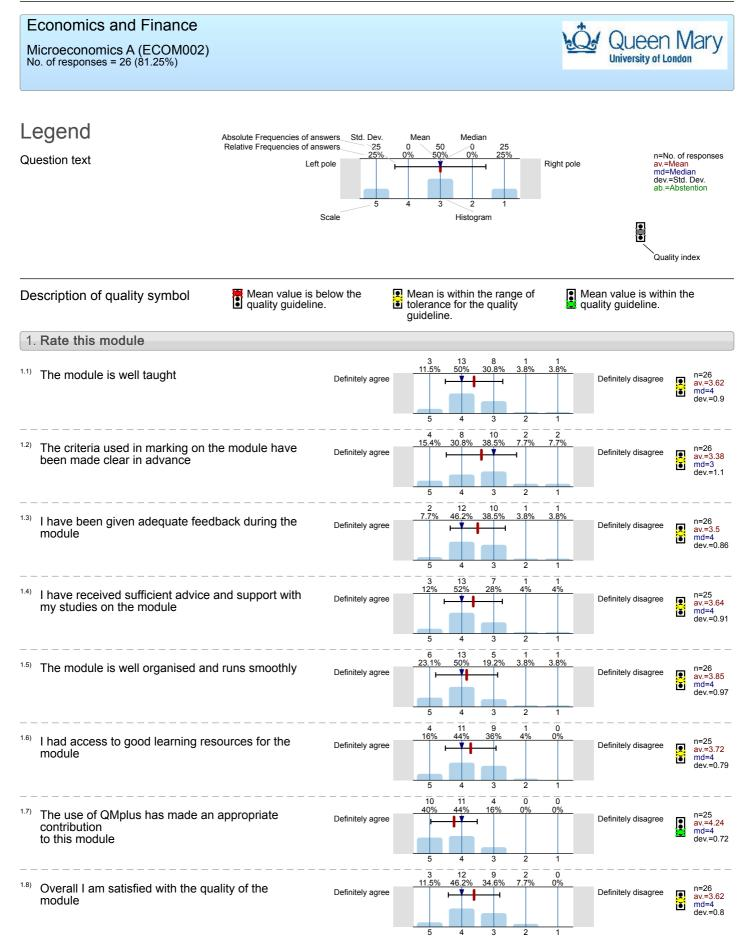
Investment Management (ECOM050) No. of responses = 317 (53.73%)			Queen I	Mary
No. of responses = $317 (53.73\%)$		<u>0-0</u>	University of Long	tion
Legend Absolute Frequencies of answers Std. Dev. Relative Frequencies of answers 25 Question text Left pole	Mean Median 0 50 0 25 0% 50% 0% 25%	Right pole	n=No. (av.=Me md=Me	of responses
5	4 3 2 1		dev.=S	td. Dev. stention
Scale	Histogram			
			Quality	index
	 Mean is within the range of tolerance for the quality guideline. 		i value is within y guideline.	the
1. Rate this module				
^{1.1)} The module is well taught Definitely agree	88 130 55 24 29.1% 43% 18.2% 7.9% 5 4 3 2	5 <u>1.7%</u> De		n=302 av.=3.9 md=4 dev.=0.97
^{1.2)} The criteria used in marking on the module have Definitely agree been made clear in advance	100 125 57 14 33.1% 41.4% 18.9% 4.6% 5 4 3 2	2% 2%		n=302 av.=3.99 md=4 dev.=0.94
 ^{1.3)} I have been given adequate feedback during the Definitely agree module 		7		n=304 av.=3.65 md=4 dev.=0.99
 ^{1.4)} I have received sufficient advice and support with Definitely agree my studies on the module 		<u>9</u> <u>2.9%</u>		n=306 av.=3.72 md=4 dev.=1.02
^{1.5)} The module is well organised and runs smoothly Definitely agree	91 132 54 22 29.8% 43.3% 17.7% 7.2% 5 4 3 2	6 2%		n=305 av.=3.92 md=4 dev.=0.97
^{1.6)} I had access to good learning resources for the Definitely agree module	103 120 58 14 34.3% 40% 19.3% 4.7%	5 <u>1.7%</u> De	efinitely disagree	n=300 av.=4.01 md=4 dev.=0.94
 ^{1.7)} The use of QMplus has made an appropriate contribution to this module 	$\frac{1}{124}$ $-\frac{1}{115}$ $-\frac{1}{47}$ $-\frac{1}{9}$ $-\frac{1}{9}$	1 <u>2</u>		n=297 av.=4.18 md=4 dev.=0.85
^{1.8)} Overall I am satisfied with the quality of the Definitely agree module	73 139 55 $2424.3%$ $46.3%$ $18.3%$ $8%5$ 4 3 2	9 <u>3%</u>		n=300 av.=3.81 md=4 dev.=0.99

Economics and Finance, Investment Management, ECOM050

Economics and Finance Investments (ECOM065) No. of responses = 85 (69.67%)				<u>k</u>	Queen University of Lon	Mary
Legend Question text	Absolute Frequencies of a Relative Frequencies of a Le		Mean Median 0 50 0 25 0% 50% 0% 25% 4 3 2 1 Histogram	Right pole	av.=M md=M dev.=S ab.=Al	
Description of quality symbol	Mean value is u quality guidelin	below the ne.	 Mean is within the range to tolerance for the quality guideline. 	of 🚺 Mea 🔄 qual	n value is within ity guideline.	the
1. Rate this module						
^{1.1)} The module is well taught		Definitely agree	40 33 7 3 48.2% 39.8% 8.4% 3.6 5 4 3 2	<u>% 0%</u> [Definitely disagree	n=83 av.=4.33 md=4 dev.=0.7
^{.2)} The criteria used in marking on t been made clear in advance	he module have	Definitely agree	32 30 14 38.6% 36.1% 16.9% 7.2 5 4 3 2	6 1 9% 1.2%	Definitely disagree	n=83 av.=4.0 md=4 dev.=0.
^{.3)} I have been given adequate feed module	lback during the	Definitely agree	21 44 18 1 24.7% 51.8% 21.2% 1.2 5 4 3 2			n=85 av.=3.9 md=4 dev.=0.
⁴⁾ I have received sufficient advice my studies on the module	and support with	Definitely agree	30 36 14 4 35.7% 42.9% 16.7% 4.8	<u>1% 0%</u>	Definitely disagree	n=84 av.=4.1 md=4 dev.=0.
^{.5)} The module is well organised an	d runs smoothly	Definitely agree	33 - 33 - 11 - 5 $39.8\% 39.8\% 13.3\% 6^{\circ}$ 5 4 3 2	<u>% 1.2%</u> [Definitely disagree	n=83 av.=4.1 md=4 dev.=0.
^{.6)} I had access to good learning res module	sources for the	Definitely agree	$\begin{array}{c} 33 \\ 39.3\% \\ 39.3\% \\ 39.3\% \\ 14.3\% \\ 6\% \\ 5 \\ 4 \\ 3 \\ 2 \\ 3 \\ 3 \\ 3 \\ 3 \\ 3 \\ 3 \\ 3 \\ 3$	[Definitely disagree	n=84 av.=4.1 md=4 dev.=0.
.7) The use of QMplus has made an contribution to this module	appropriate	Definitely agree	$\begin{array}{c ccccccccccccccccccccccccccccccccccc$	<u>% 0%</u> [Definitely disagree	n=82 av.=4.1 md=4 dev.=0.
^{.8)} Overall I am satisfied with the qu module	ality of the	Definitely agree	35 36 8 3 42.2% 43.4% 9.6% 3.6 5 4 3 2]	Definitely disagree	n=83 av.=4.2 md=4 dev.=0.

Economics and Finance,	Macroeconomics A.	ECOM001

	conomics and Finance acroeconomics A (ECOM001) b. of responses = 26 (83.87%)				<u>Å</u>	QUEEN University of Lon	Mary
	estion text	Absolute Frequencies o Relative Frequencies o		Mean Median 0 50 0 25 0% 0% 25% 4 3 2 1 Histogram	Right pole	av.=M md=M dev.=S ab.=Al	
De	scription of quality symbol	Mean value quality guide	is below the eline.	 Mean is within the range tolerance for the quality guideline. 	of 🚺 Mea	an value is within lity guideline.	the
1.	Rate this module						
1.1)	The module is well taught		Definitely agree			Definitely disagree	n=26 av.=4.31 md=4.5 dev.=0.84
1.2)	The criteria used in marking on th been made clear in advance	e module have	Definitely agree	5 4 3	2 1	Definitely disagree	n=26 av.=4 md=4 dev.=0.8
1.3)	I have been given adequate feedb module	back during the	Definitely agree	5 4 3	2 1	Definitely disagree	n=26 av.=4 md=4 dev.=0.9
1.4)	I have received sufficient advice a my studies on the module	ind support with	Definitely agree		2 1	Definitely disagree	n=25 av.=4.12 md=4 dev.=0.8
1.5)	The module is well organised and	runs smoothly	Definitely agree		2 0 3% 0% 2 1	Definitely disagree	n=25 av.=4.28 md=5 dev.=0.9
1.6)	I had access to good learning reso module	ources for the	Definitely agree			Definitely disagree	n=26 av.=4.19 md=4 dev.=0.9
1.7)	The use of QMplus has made an contribution to this module	appropriate	Definitely agree	46.2% 34.6% 15.4% 3.		Definitely disagree	n=26 av.=4.23 md=4 dev.=0.8
	Overall I am satisfied with the qua module	lity of the	Definitely agree			Definitely disagree	n=26 av.=4.12 md=4 dev.=0.9



Queen Mary

P.C.

Economics and Finance

Quantitative Methods in Finance (ECOM053) No. of responses = 198 (51.03%)

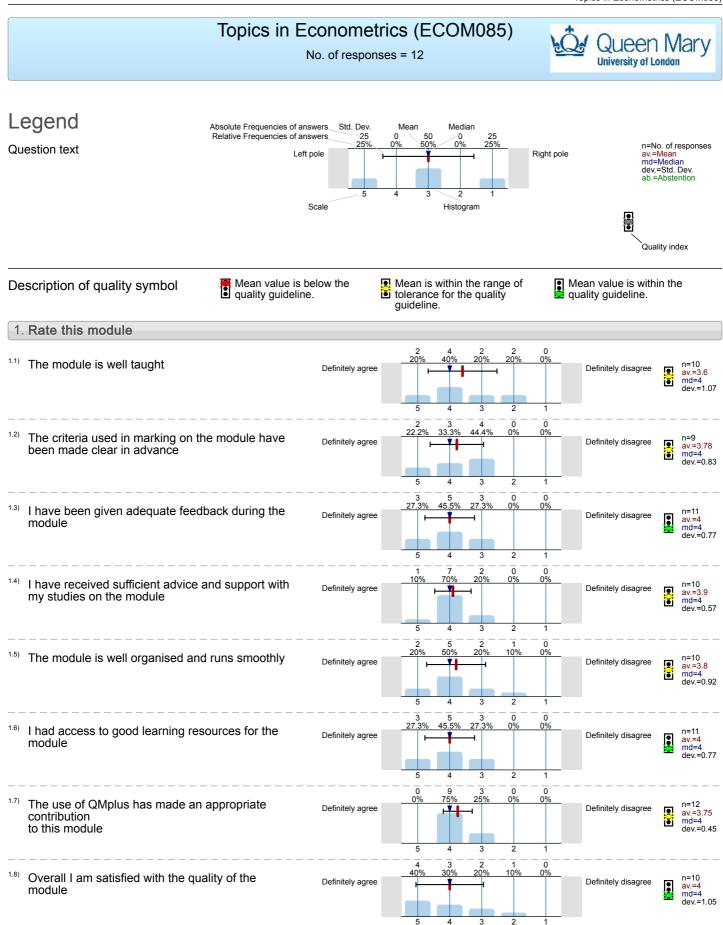
Legend Question text	Absolute Frequencies of Relative Frequencies of L		Mean 0 50% 50% 4 3	Median 0% 1 2 Histogram	25 25%	Right pole	av= mde dev. ab.=	o. of responses Mean Median =Std. Dev. Abstention
Description of quality symbol	Mean value is quality guidel	s below the ine.	Mean is tolerance guideline	e for the q	range of uality	P M	lean value is with uality guideline.	in the
1. Rate this module								
^{1.1)} The module is well taught		Definitely agree	29% 5	83 3 43% 19. 4	<u>2% 7.3%</u> 1	3 1.6% 1	Definitely disagree	n=193 av.=3.91 md=4 dev.=0.98
^{1.2)} The criteria used in marking on been made clear in advance	the module have	Definitely agree	89 45.2%	66 3 33.5% 15.	1 7 7% 3.6%	4 2% 1	Definitely disagree	n=197 av.=4.16 md=4 dev.=0.96
^{1.3)} I have been given adequate fee module	edback during the	Definitely agree	26.9%		3 15 % 7.6% 	5 2.5% 1	Definitely disagree	n=197 av.=3.72 md=4 dev.=1.02
^{1.4)} I have received sufficient advice my studies on the module	e and support with	Definitely agree	27.6%	83 4 42.3% 21.	2 14 4% 7.1% 1 3 2	3 1.5% 1	Definitely disagree	n=196 av.=3.87 md=4 dev.=0.98
^{1.5)} The module is well organised a	nd runs smoothly	Definitely agree	56 29.9%	84 2 44.9% 15	i% 8% 1	4 2.1% 1	Definitely disagree	n=187 av.=3.93 md=4 dev.=0.98
^{1.6)} I had access to good learning re module	esources for the	Definitely agree	67 34.7%	73 4 37.8% 22.	4 6 8% 3.1%	3 1.6% 1	Definitely disagree	n=193 av.=4.01 md=4 dev.=0.92
 ^{1.7)} The use of QMplus has made a contribution to this module 	an appropriate	Definitely agree	97 49.7%	62 2 31.8% 11.		6 3.1% 1	Definitely disagree	n=195 av.=4.22 md=4 dev.=1
^{1.8)} Overall I am satisfied with the q module	uality of the	Definitely agree	52 26.9%	94 3 48.7% 16.	1% 4.7% 1	7 3.6% 1	Definitely disagree	n=193 av.=3.91 md=4 dev.=0.97

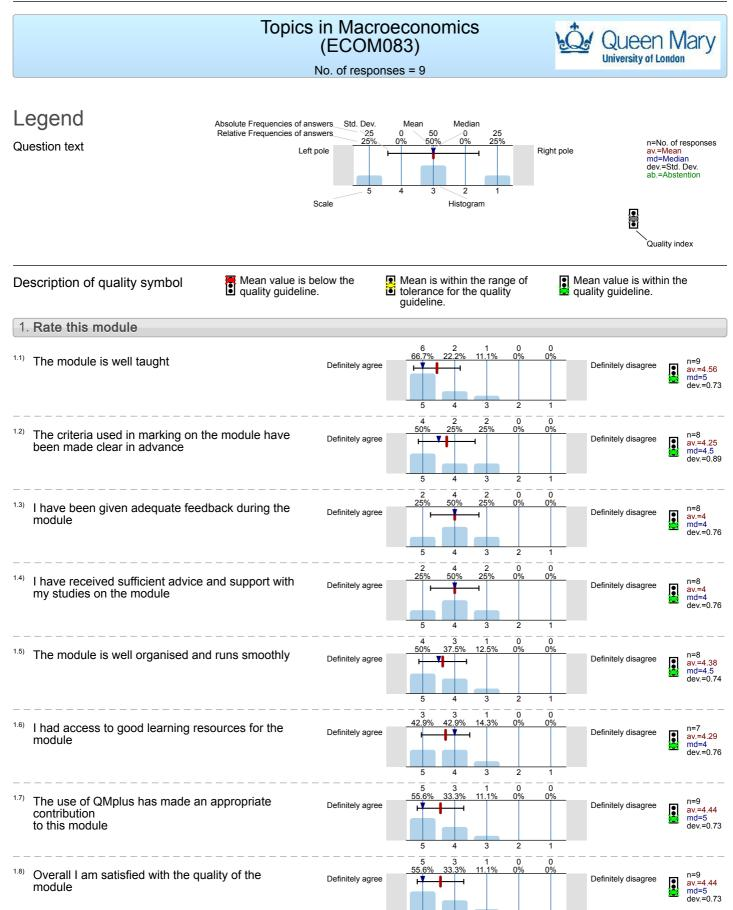
Economics and Finance				1.2	0	B. 4	
Quantitative Techniques (ECOM037) No. of responses = 54 (31.4%)					Queen Mary University of London		
Legend	Absolute Frequencies of a Relative Frequencies of a	nswers 25	Mean Median 0 50 0 25 0% 50% 0% 25%				
Question text	Lei	ft pole	0% 50% 0% 25% 4 3 2 1 Histogram	Right pole	av.=1 md=1 dev.= ab.=/	 of responses Aean Vedian Std. Dev. Abstention 	
Description of quality symbol	Mean value is quality guidelir	below the ne.	 Mean is within the range of tolerance for the quality guideline. 	Mea 🖬 Mea	n value is withi ity guideline.	n the	
1. Rate this module							
^{1.1)} The module is well taught		Definitely agree	$\begin{array}{c ccccccccccccccccccccccccccccccccccc$	1 2% 1	Definitely disagree	n=50 av.=3.82 md=4 dev.=0.8	
 ^{1.2)} The criteria used in marking on been made clear in advance 	the module have	Definitely agree	$ \begin{array}{cccccccccccccccccccccccccccccccccccc$	1C	Definitely disagree	n=50 av.=3.94 md=4 dev.=0.84	
 ^{1.3)} I have been given adequate fee module 	dback during the	Definitely agree	$ \begin{array}{cccccccccccccccccccccccccccccccccccc$	0% 0% 1	Definitely disagree	n=51 av.=3.73 dev.=0.87	
 ^{1.4)} I have received sufficient advice my studies on the module 	e and support with	Definitely agree	12 20 17 2 23.1% 38.5% 32.7% 3.8%	1	- — — — — — — — — — — — — — — — — — — —	n=52 av.=3.77 dev.=0.92	
^{1.5)} The module is well organised ar	nd runs smoothly	Definitely agree	13 23 15 2 24.5% 43.4% 28.3% 3.8% 5 4 3 2	0% 0%	- — — — — — — — — — — — — — — — — — — —	n=53 av.=3.89 md=4 dev.=0.82	
 ^{1.6)} I had access to good learning re module 	esources for the	Definitely agree	13 17 14 4 25.5% 33.3% 27.5% 7.8% 5 4 3 2	3	Definitely disagree	n=51 av.=3.65 md=4 dev.=1.13	
 ^{1.7)} The use of QMplus has made a contribution to this module 	n appropriate	Definitely agree	14 21 8 2 29.2% 43.8% 16.7% 4.2% 5 4 3 2	6.3%	- — — — — — — — — — — — — — — — — — — —	n=48 av.=3.85 md=4 dev.=1.09	
^{1.8)} Overall I am satisfied with the que module	uality of the	Definitely agree	11 23 9 5 22.4% 46.9% 18.4% 10.2% 5 4 3 2		- — — — — — — — — — — — — — — — — — — —	n=49 av.=3.78 md=4 dev.=0.98	

Economics and Finance, Quantitative Techniques, ECOM037

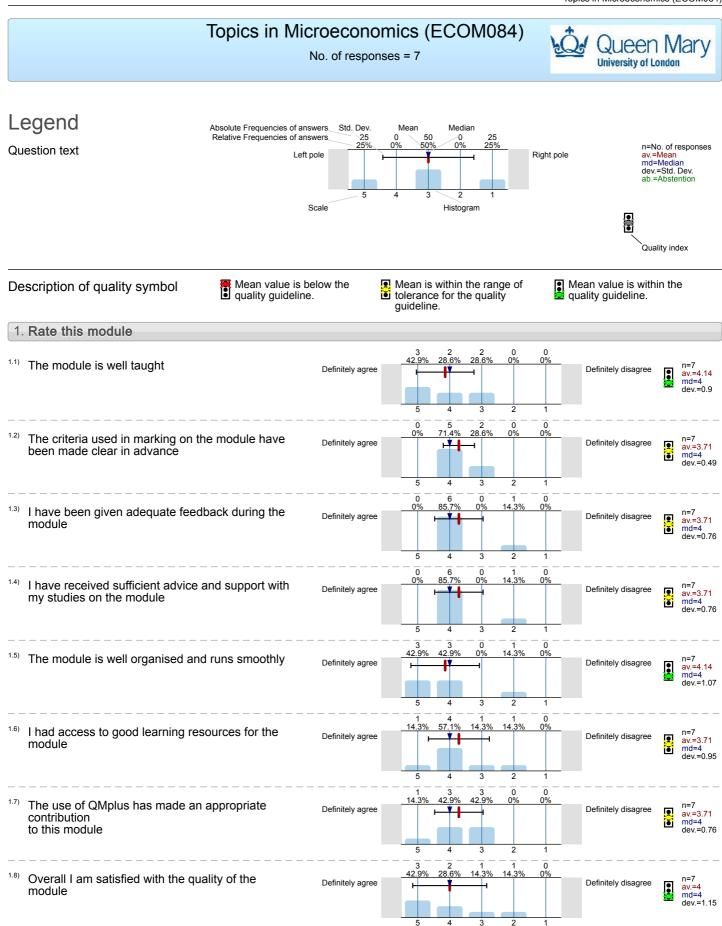
Economics and Finance Time Series Analysis (ECOM014) No. of responses = 28 (49.12%)			<u>k</u>	Queen Mary University of London
	equencies of answers Std. Dev. equencies of answers 25 Left pole 5 Scale	Mean Median 0 50% 0% 25% 4 3 2 1 Histogram	Right pole	n=No. of responses av.=Mean md=Median dev.=Std. Dev. ab.=Abstention
Description of quality symbol	an value is below the lity guideline.	 Mean is within the range of tolerance for the quality guideline. 	🌒 Mea 💆 quali	n value is within the ity guideline.
1. Rate this module				
^{1.1)} The module is well taught	Definitely agree	$ \begin{array}{c} \begin{array}{cccccccccccccccccccccccccccccccc$		Definitely disagree m=28 av.=4.32 md=4.5 dev.=0.82
^{1.2)} The criteria used in marking on the module been made clear in advance	e have Definitely agree	$\begin{array}{c ccccccccccccccccccccccccccccccccccc$		Definitely disagree n=27 av.=4.26 md=4 dev.=0.81
^{1.3)} I have been given adequate feedback duri module	ng the Definitely agree	$\begin{array}{c ccccccccccccccccccccccccccccccccccc$		Definitely disagree av.=3.96 md=4 dev.=0.84
^{1.4)} I have received sufficient advice and support my studies on the module	ort with Definitely agree	$\begin{array}{c ccccccccccccccccccccccccccccccccccc$		Definitely disagree n=28 av.=4,25 md=4 dev.=0.75
^{1.5)} The module is well organised and runs sm	noothly Definitely agree	$\begin{array}{c ccccccccccccccccccccccccccccccccccc$		Definitely disagree n=26 av.=4.38 md=4.5 dev.=0.75
^{1.6)} I had access to good learning resources for module	or the Definitely agree	$ \begin{array}{cccccccccccccccccccccccccccccccccccc$	1 3.6% 1	Definitely disagree n=28 av.=4.25 md=4.5 dev.=0.97
^{1.7)} The use of QMplus has made an appropria contribution to this module	ate Definitely agree	11 11 5 0 40.7% 40.7% 18.5% 0% 5 4 3 2	0% 0% 1	Definitely disagree n=27 av:=4.22 md=4 dev.=0.75
^{1.8)} Overall I am satisfied with the quality of the module	C Definitely agree	$\begin{array}{c ccccccccccccccccccccccccccccccccccc$		Definitely disagree n=27 av.=4.44 md=5 dev.=0.75

Economics and Finance, Time Series Analysis, ECOM014





2



Economics and Finance Valuation (ECOM105) No. of responses = 43 (67.19%)				<u>k</u>	Queen University of Lor	Mary
Legend Question text	Absolute Frequencies of a Relative Frequencies of a Le		Mean Median 0 50 0 25 0% 50% 0% 25% 4 3 2 1 Histogram	Right pole	av.=M md=M dev.=2 ab.=A	
Description of quality symbol	Mean value is quality guidelin	below the ne.	 Mean is within the range of tolerance for the quality guideline. 	💽 Mea 🗮 qual	n value is within ity guideline.	the
1. Rate this module						
^{1.1)} The module is well taught		Definitely agree	20 16 5 1 47.6% 38.1% 11.9% 2.4% 5 4 3 2	0 0% 1	Definitely disagree	n=42 av.=4.31 md=4 dev.=0.78
²⁾ The criteria used in marking on the been made clear in advance	he module have	Definitely agree	15 18 8 2 34.9% 41.9% 18.6% 4.7% 5 4 3 2	0 0% 1	Definitely disagree	n=43 av.=4.07 md=4 dev.=0.86
^{.3)} I have been given adequate feed module	Iback during the	Definitely agree	$ \begin{array}{cccccccccccccccccccccccccccccccccccc$		Definitely disagree	n=43 av.=4.07 md=4 dev.=0.8
^{1.4)} I have received sufficient advice my studies on the module	and support with	Definitely agree	$\begin{array}{c ccccccccccccccccccccccccccccccccccc$	0 0% 1	Definitely disagree	n=42 av.=4.21 md=4 dev.=0.84
^{1.5)} The module is well organised an	d runs smoothly	Definitely agree	16 16 8 2 38.1% 38.1% 19% 4.8% 5 4 3 2		Definitely disagree	n=42 av.=4.1 md=4 dev.=0.88
^{1.6)} I had access to good learning res module	sources for the	Definitely agree	$ \begin{array}{cccccccccccccccccccccccccccccccccccc$		Definitely disagree	n=43 av.=4.14 md=4 dev.=0.91
^{1.7)} The use of QMplus has made an contribution to this module	appropriate	Definitely agree	$ \begin{array}{c ccccccccccccccccccccccccccccccccccc$	0 0% 1	Definitely disagree	n=41 av.=4.22 md=4 dev.=0.65
^{1.8)} Overall I am satisfied with the qu module	ality of the	Definitely agree	$ \begin{array}{cccccccccccccccccccccccccccccccccccc$	0 0% 1	Definitely disagree	n=41 av.=4.24 md=4 dev.=0.7