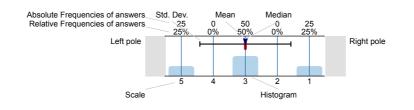
Communication Skills for Physicists (SPA5000) No. of responses = 46 (37.4%)



Legend

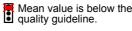
Question text




n=No. of responses av.=Mean md=Median dev.=Std. Dev. ab.=Abstention



Description of quality symbol



Mean is within the range of tolerance for the quality guideline.

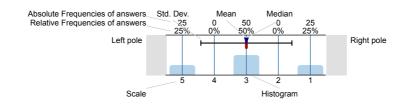


Mathematical Techniques 3 (SPA5218) No. of responses = 45 (47.87%)



Legend


Question text




n=No. of responses av.=Mean md=Median dev.=Std. Dev. ab.=Abstention



Description of quality symbol



Mean is within the range of tolerance for the quality guideline.

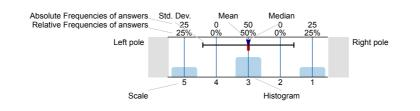


Nuclear Physics and Astrophysics (SPA5302) No. of responses = 74 (59.2%)



Legend

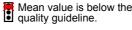
Question text




n=No. of responses av.=Mean md=Median dev.=Std. Dev. ab.=Abstention



Description of quality symbol



Mean is within the range of tolerance for the quality guideline.




Planetary Systems (SPA5241) No. of responses = 20 (58.82%)



Legend


Question text




n=No. of responses av.=Mean md=Median dev.=Std. Dev. ab.=Abstention



Description of quality symbol



Mean is within the range of tolerance for the quality guideline.




Quantum Mechanics A (SPA5319) No. of responses = 78 (62.4%)



Legend

Question text




n=No. of responses av.=Mean md=Median dev.=Std. Dev. ab.=Abstention



Description of quality symbol

Mean value is below the quality guideline.

Mean is within the range of tolerance for the quality quideline.




Thermodynamics (SPA5219) No. of responses = 80 (63.49%)



Legend

Question text



n=No. of responses av.=Mean md=Median dev.=Std. Dev. ab.=Abstention



Description of quality symbol

Mean value is below the quality guideline.

Mean is within the range of tolerance for the quality quideline.

