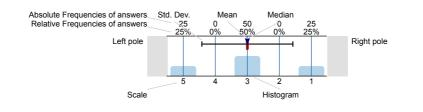
Advanced Topics in Classical Field Theory (SPA7025U/SPA7025P) No. of responses = 14 (93.33%)



Legend

Question text




n=No. of responses av.=Mean md=Median dev.=Std. Dev. ab.=Abstention



Description of quality symbol

Mean value is below the quality guideline.

Mean is within the range of tolerance for the quality guideline.

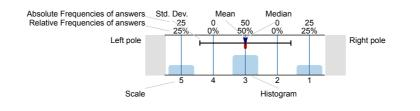


Cosmology (SPA7005U/SPA7005N/SPA7005P) No. of responses = 18 (85.71%)



Legend

Question text




n=No. of responses av.=Mean md=Median dev.=Std. Dev. ab.=Abstention



Description of quality symbol

Mean value is below the quality guideline.

Mean is within the range of tolerance for the quality guideline.

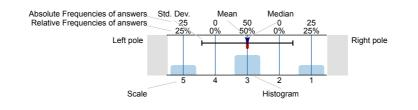


Relativistic Waves and Quantum Fields (SPA7018U/SPA7018P) No. of responses = 25 (69.44%)



Legend

Question text



n=No. of responses av.=Mean md=Median dev.=Std. Dev. ab.=Abstention



Description of quality symbol

Mean value is below the quality guideline.

Mean is within the range of tolerance for the quality guideline.

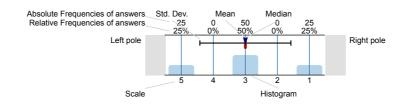


Relativity and Gravitation (SPA7019U/SPA7019P) No. of responses = 15 (62.5%)



Legend

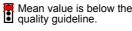
Question text




n=No. of responses av.=Mean md=Median dev.=Std. Dev. ab.=Abstention



Description of quality symbol



Mean is within the range of tolerance for the quality guideline.

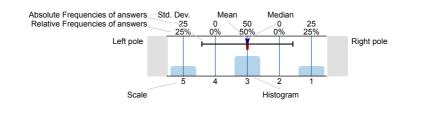


Research Methods for Astrophysics (SPA7020P) No. of responses = 9 (81.82%)



Legend

Question text




n=No. of responses av.=Mean md=Median dev.=Std. Dev. ab.=Abstention



Description of quality symbol

Mean value is below the quality guideline.

Mean is within the range of tolerance for the quality guideline.

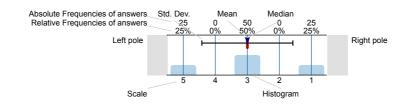


Solar System (SPA7022U/SPA7022N/SPA7022P) No. of responses = 27 (142.11%)



Legend

Question text




n=No. of responses av.=Mean md=Median dev.=Std. Dev. ab.=Abstention



Description of quality symbol

Mean value is below the quality guideline.

Mean is within the range of tolerance for the quality quideline.

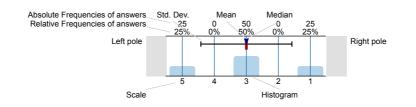


Stellar Structure and Evolution (SPA7023U/SPA7023N/SPA7023P) No. of responses = 18 (81.82%)



Legend

Question text



n=No. of responses av.=Mean md=Median dev.=Std. Dev. ab.=Abstention



Description of quality symbol

Mean value is below the quality guideline.

Mean is within the range of tolerance for the quality guideline.

